



Letter from our Executive Chairman and fellow Exelarator, Par Chadha

June 1, 2022

Fellow Shareholders,

I am humbled to serve as your Executive Chairman and to serve our almost 17,000 strong employees in 23 countries in partnering with over 4,000 customers on their digital transformation journey. In 2021 we accomplished several critical milestones. Perhaps most important, we dramatically reduced the size of our long-term debt, \$454 million to be exact.

These steps put us on course in 2022 to invest for growth. We completed two strategic investments in early 2022, and we continue to invest in our "work from anywhere, anytime" business model. We have also moved to provide greater autonomy and accountability to our existing leaders and deepened our capabilities by onboarding new talent.

We achieved major progress in enabling our business for the new, remote working environment. At the end of 2021, 50% of our colleagues worked remotely and our cloud hosted uberization platform provided us access to more than 10,000 team members by March and we are on target for 25,000 such team members by the end of 2022. We reduced our real estate footprint by approximately 20% in 2021 and continue to reduce it further in 2022 with a another 16% target reduction. The focus on leaders has helped us achieve the best annual contract and total contract value results over the past five quarters in Q1 2022. All these initiatives and milestones are meant to position us for the future as a stronger company which will continue to support a supply chain across six continents, including some of the most valuable companies in the world.

No letter to shareholders would be complete without an expression of gratitude to you, our shareholders, and also to our fellow employees, worldwide. Our team has shown its tenacity and resilience and continues to deliver to our customers despite the challenging global environment. In the past two years we weathered a pandemic, which has tested us in a multitude of ways and triggered our move to a true remote working environment. The headwinds have not abated however; rising costs across the globe are making us work harder to leverage our technologies to remain agile and prevent erosion of hard earned margin.

As we roll out our strategic plans for 2022 and beyond, we are mindful of the remaining debt maturities in 2023 and continuing headwinds and plan to build upon our "cash is king" mantra and ultimately give back to shareholders. I look forward to reporting to you on our progress.

Par Chadha **Executive Chairman**

PROXY STATEMENT & MEETING NOTICE



NOTICE OF ANNUAL MEETING OF STOCKHOLDERS TO BE HELD JUNE 27, 2022

The Annual Meeting of Stockholders (the "Annual Meeting") of Exela Technologies, Inc. ("Exela" or the "Company") will be conducted virtually at www.virtualshareholdermeeting.com/XELA2022am, at 9:00 a.m., Central Time, on June 27, 2022 for the purpose of:

- 1. Electing to the Board of Directors the three nominees named in the accompanying Proxy Statement who have been nominated by the Board of Directors to serve as Class B directors and whose current terms will expire at the Annual Meeting;
- 2. Acting upon a proposal to ratify the appointment of KPMG LLP as the Company's independent registered public accounting firm for the year ending December 31, 2022;
- 3. Acting upon a proposal to approve, on a non-binding, advisory basis, compensation of the Company's named executive officers as described in the accompanying Proxy Statement;
- 4. Acting upon a proposal to approve the Amended and Restated Exela Technologies, Inc. 2018 Stock Incentive Plan:
- 5. Acting upon a proposal to approve the adoption of an amendment to the Company's certificate of incorporation to effect a reverse split of the Company's outstanding common stock at a ratio in the range of 1-for-2 to 1-for-20, to be determined at the discretion of the Company's Board of Directors and publicly disclosed prior to the effectiveness of such reverse stock split, whereby each outstanding 2 to 20 shares would be reclassified and combined into 1 share of the Company's common stock, to enable the Company to comply with the Nasdaq Stock Market's continued listing requirements (the "Reverse Stock Split");
- 6. Acting upon a proposal to approve an amendment to the Company's certificate of incorporation to increase the number of authorized shares of preferred stock from 20,000,000 shares to 40,000,000 shares (the "Preferred Stock Increase"); and
- 7. Acting upon a proposal to approve one or more adjournments of the Annual Meeting, if necessary or appropriate, if a quorum is present, to permit further solicitation of proxies if there are not sufficient votes at the time of the meeting to approve Proposals No. 5 and 6.

The Board of Directors has fixed the close of business on May 23, 2022 as the date for determining stockholders of record entitled to receive notice of, and to vote at, the Annual Meeting. The Board of Directors unanimously recommends that stockholders vote their shares in favor of the election of the Class B nominees, and in favor of Proposals 2, 3, 4, 5, 6 and 7.

This Notice and accompanying Proxy Statement and proxy or voting instruction card will be first mailed to you and to other stockholders of record commencing on or about June 1, 2022. All stockholders are cordially invited to attend the Annual Meeting. The Annual Meeting will be held in a virtual meeting format so as many shareholders as possible can participate. Whether or not you plan to attend the Annual Meeting, I hope that you will vote as soon as possible. Please review the instructions on the proxy or voting instruction card regarding your voting options.

If you have any questions regarding the accompanying Proxy Statement or how to vote your shares, you may contact D.F. King & Co., Inc., our proxy solicitor, at (toll-free) (888) 644-6071 or (collect) (212) 269-5550 or email: exela@dfking.com

By Order of the Board of Directors

Par Chadha Executive Chairman

June 1, 2022

TABLE OF CONTENTS

age
1
1
7
8
8
8
8
9
2
2
3
3
3
3
4
4
7
,
20
21
22
23
23
24
25
25
26
27
32
3
34
34
34
•
35

	Page
PROPOSAL 6 – APPROVAL OF THE ADOPTION OF THE AMENDMENT TO THE CERTIFICATE OF INCORPORATION TO INCREASE THE NUMBER OF AUTHORIZED SHARES OF PREFERRED STOCK	42
Potential Anti-Takeover Effects of the Increase in Authorized Preferred Stock	42
Required Vote of Stockholders	42
PROPOSAL 7 – APPROVAL TO ADJOURN THE ANNUAL MEETING, IF NECESSARY, TO SOLICIT ADDITIONAL PROXIES	43
Overview	43
Consequences if the Adjournment Proposal is Not Approved	43
Required Vote of Stockholders	43
EXECUTIVE COMPENSATION	44
Narrative to Summary Compensation Table	45
EXECUTIVE OFFICERS	51
OWNERSHIP OF EQUITY SECURITIES	53
CERTAIN RELATIONSHIPS AND RELATED TRANSACTIONS	56
OWNERSHIP OF SPECIAL VOTING STOCK	58
OTHER MATTERS	58
Delinquent Section 16(a) Reports	58
Solicitation of Proxies	58
Stockholder Proposals for 2023 Annual Meeting	59
Communications with the Board	59
Householding	59
Annex A	A-1
Annex B	B-1

Exela Technologies, Inc. 2701 E. Grauwyler Road Irving, Texas 75061

PROXY STATEMENT

Questions and Answers About the Annual Meeting and Voting

Why did I receive this Proxy Statement?

We have sent you this Notice of Annual Meeting and Proxy Statement and proxy or voting instruction card because the Board of Directors (the "Board of Directors" or the "Board") of Exela Technologies, Inc. ("Exela" or the "Company," "we" and "us") is soliciting your proxy to vote at our 2022 Annual Meeting of Stockholders (the "Annual Meeting") to be held on June 27, 2022. This Proxy Statement contains information about the items being voted on at the Annual Meeting and information about us.

Who is entitled to vote?

You may vote on each matter properly submitted for stockholder action at the Annual Meeting if you were the record holder of our common stock, par value \$0.0001 per share ("Common Stock"), or the record holder of our Tandem Preferred Stock, par value \$0.0001 per share (the "Tandem Preferred Stock"), which trades with our 6.00% Series B Cumulative Convertible Perpetual Preferred Stock ("Series B Preferred Stock") and entitles the holder thereof to 20 votes per share, as of the close of business on May 23, 2022 (the "Record Date"). Additionally, record holders of our Special Voting Preferred Stock, par value \$0.0001 per share (the "Special Voting Stock"), as of the close of business on May 23, 2022 may vote on Proposal 5 (the Reverse Stock Split Proposal) and Proposal 6 (the Preferred Stock Increase Proposal) along with the holders of Common Stock and Tandem Preferred Stock. On May 23, 2022, there were 441,965,652 shares of our Common Stock, 3,029,900 shares of our Tandem Preferred Stock, and 1,000,000 shares of our Special Voting Stock outstanding and entitled to vote at the Annual Meeting.

What am I voting on?

You will be voting on the following:

- **Proposal 1**: To elect to the Board of Directors the three nominees named in this Proxy Statement who have been nominated by the Board of Directors to serve as Class B directors and whose current terms will expire at the Annual Meeting;
- **Proposal 2**: To ratify the appointment of KPMG LLP as our independent registered public accounting firm for the year ending December 31, 2022;
- **Proposal 3**: To approve, on a non-binding, advisory basis, compensation of the Company's named executive officers as described in this Proxy Statement;
 - **Proposal 4**: To approve the Amended and Restated Exela Technologies, Inc. 2018 Stock Incentive Plan;
- **Proposal 5**: To approve the adoption of an amendment to the Company's certificate of incorporation (the "COI") to effect a reverse split of our outstanding common stock at a ratio in the range of 1-for-2 to 1-for-20, to be determined at the discretion of our Board of Directors and publicly disclosed prior to the effectiveness of such reverse stock split, whereby each outstanding 2 to 20 shares would be reclassified and combined into 1 share of our common stock, to enable the Company to comply with the Nasdaq Stock Market's continued listing requirements;
- **Proposal 6**: To approve an amendment to the Company's certificate of incorporation to increase the number of authorized shares of preferred stock from 20,000,000 shares to 40,000,000 shares; and
- **Proposal** 7: To approve one or more adjournments of the Annual Meeting, if necessary or appropriate, if a quorum is present, to permit further solicitation of proxies if there are not sufficient votes at the time of the meeting to approve the Reverse Stock Split and the Preferred Stock Increase (the "Adjournment Proposal").

How many votes do I have?

Common Stock. Each share of our Common Stock that you own entitles you to one vote on each matter properly submitted for stockholder action at the Annual Meeting.

Tandem Preferred Stock: Each share of our Tandem Preferred Stock that you own entitles you to 20 votes per share.

Special Voting Stock. The holder of record of our Special Voting Stock has the right to vote only on Proposal 5 (the Reverse Stock Split Proposal) and Proposal 6 (the Preferred Stock Increase Proposal), and is entitled to 20,000 votes per share of Special Voting Stock outstanding as of the Record Date. The Special Voting Stock will vote with the holders of Common Stock on Proposal 5 (the Reverse Stock Split Proposal) and Proposal 6 (the Preferred Stock Increase Proposal) as a single class. The Special Voting Stock will not be entitled to vote on any other matter submitted to the Company's stockholders. Promptly following the conclusion of the meeting at which Proposal 5 (the Reverse Stock Split Proposal) and Proposal 6 (the Preferred Stock Increase Proposal) will be voted upon, all of the outstanding shares of Special Voting Stock will be redeemed for its par value of \$100.

The holder of the Special Voting Stock, GP-HGM LLC, has entered into a voting agreement, providing that it will vote all shares of Special Voting Stock on Proposal 5 (the Reverse Stock Split Proposal) and Proposal 6 (the Preferred Stock Increase Proposal) in the same proportion as the votes cast on Proposal 5 (the Reverse Stock Split Proposal) and Proposal 6 (the Preferred Stock Increase Proposal) by the holders of Common Stock and Tandem Preferred Stock (excluding abstentions and, if applicable, broker non-votes). By way of example, if holders of 40% in voting power of the outstanding shares of Common Stock and Tandem Preferred Stock attend the meeting and, of that 40%, holders of 80% in voting power of the shares of Common Stock and Tandem Preferred Stock present vote in favor of Proposal 5, and holders of 20% in voting power of the shares of Common Stock and Tandem Preferred Stock present vote against Proposal 5, then the holder of the Special Voting Stock will cause 80% of the voting power of the outstanding shares of Special Voting Stock to be voted in favor of Proposal 5 and 20% of the voting power of the outstanding shares of Special Voting Stock to be voted against Proposal 5. By way of further example, if holders of 40% in voting power of the outstanding shares of Common Stock and Tandem Preferred Stock attend the meeting and, of that 40%, holders of 70% in voting power of the shares of Common Stock and Tandem Preferred Stock present vote in favor of Proposal 6, and holders of 30% in voting power of the shares of Common Stock and Tandem Preferred Stock present vote against Proposal 6, then the holder of the Special Voting Stock will cause 70% of the voting power of the outstanding shares of Special Voting Stock to be voted in favor of Proposal 6 and 30% of the voting power of the outstanding shares of Special Voting Stock to be voted against Proposal 6.

Why is the Company seeking reapproval of the 2018 Stock Incentive Plan?

The amendment and restatement of the 2018 Stock Incentive Plan was approved by the stockholders at the 2021 annual meeting held December 31, 2021. Subsequent to such approval, a lawsuit was filed against the Company alleging that the Company did not properly count the broker non-votes on such matter, and that as a result the 2018 Stock Incentive Plan in its amended and restated form was not properly approved. Although the Company believes that it has meritorious defenses to such suit, the Company believes that it is less expensive to ask our stockholders to reapprove the amendment and restatement of the 2018 Stock Incentive Plan at the Annual Meeting than to litigate the suit through to vindication of the Company's position. As such, the delivery of shares subsequent to December 31, 2021 under the 2018 Stock Incentive Plan pursuant to the settlement of restricted stock units has been rescinded and the amendment and restatement of the 2018 Stock Incentive Plan has been terminated.

In connection with a comprehensive update of the Company's Bylaws undertaken following the consummation of its recent exchange offer to reflect, among other things, the termination of the Director Nomination Agreements (as defined below), the Company also amended the provision of the Bylaws cited by the plaintiffs in the lawsuit as giving rise to their claim.

Upon the expected reapproval of the 2018 Stock Incentive Plan in its amended and restated form, the Company intends to settle the grants for which the settlement was rescinded in either shares or cash, as will

be determined by our Compensation Committee in its sole discretion. If the amendment and restatement is not reauthorized, any restricted stock units granted to our directors will be settled in cash.

What is the purpose of the Special Voting Stock?

Nasdaq has notified us that we are not in compliance with the \$1 minimum bid price requirement for our Common Stock. The Board of Directors has proposed the Reverse Stock Split with the primary intent of increasing the price of our Common Stock in order to meet that requirement. In order for the Reverse Stock Split Proposal to be adopted, it must be approved by the holders of a majority in voting power of the outstanding shares of capital stock entitled to vote thereon.

In addition, the Board of Directors believes that it is in the best interests of the Company and its stockholders to increase the number of shares of preferred stock authorized for issuance by the Company to provide the Company with additional flexibility for potential future fundraising activities. In order for the Preferred Stock Increase Proposal to be adopted, it must be approved by (i) the holders of a majority in voting power of the outstanding shares of capital stock entitled to vote thereon and (ii) if applicable, the holders of a majority of the outstanding shares of our Series A Perpetual Convertible Preferred Stock, par value \$0.0001 per share ("Series A Preferred Stock"), excluding shares held by "Affiliates" of the Company. "Affiliates" is defined in the Certificate of Designations, Preferences, Rights and Limitations of the Series A Preferred Stock (the "Series A Designation") to have the meaning ascribed to it under Rule 144 of the Securities Act of 1933, as amended, as in effect on the date the Series A Designation became effective.

The Board of Directors believes that the delisting of the Common Stock from the Nasdaq Capital Market would likely have a material adverse effect on the liquidity of the market for the Common Stock and the price at which the Common Stock would trade. The Board of Directors is concerned that while the holders of the Company's Common Stock and Tandem Preferred Stock may favor the Reverse Stock Split and the Preferred Stock Increase, the Company will not be able to obtain the vote of the holders of a majority in voting power of the outstanding Common Stock and Tandem Preferred Stock, voting together as a single class, in favor of either Proposal 5 or Proposal 6. This concern is based on the widely dispersed stock holdings of the Company's stockholders (as of April 21, 2022 there were over 100,000 beneficial owners of Common Stock), the advice of the Company's proxy solicitor, and the Company's most recent annual meeting of stockholders. In connection with the Company's most recent annual meeting, the Company had difficulty obtaining a quorum of shares, which at the time required a majority of the outstanding shares of Common Stock. As a result, the Company postponed the meeting in order to amend its Bylaws to reduce the quorum requirement and to solicit additional proxies.

The Company created the Special Voting Stock and entered into the voting agreement with the holder thereof, GP-HGM LLC, for the sole purpose of ensuring that if holders of a majority in voting power of the outstanding shares of Common Stock and Tandem Preferred Stock attending the Annual Meeting vote in favor of Proposal 5 (the Reverse Stock Split Proposal) and Proposal 6 (the Preferred Stock Increase Proposal), that the Reverse Stock Split Proposal and the Preferred Stock Increase Proposal will be approved under Delaware law, enabling the Company to effectuate the Reverse Stock Split and regain compliance with the Nasdaq listing requirements and the Preferred Stock increase. The Special Voting Stock will not otherwise affect the ownership of, and voting rights in, the Company, and will be redeemed following the Annual Meeting.

How do I vote?

If you are a holder of record of the Company's common stock as of May 23, 2022, you may vote online at the Annual Meeting or by submitting a proxy for the Annual Meeting. Whether or not you plan to attend the Annual Meeting online, we urge you to vote by proxy to ensure your vote is counted. You may submit your proxy by completing, signing, dating and returning the enclosed proxy card in the accompanying pre-addressed postage paid envelope. You may still attend the Annual Meeting and vote online if you have already voted by proxy.

If your Exela shares are held in "street name" by a broker or other agent, you have the right to direct your broker or other agent on how to vote the shares in your account. You are also invited to attend the

Annual Meeting online. However, since you are not the shareholder of record, you may not vote your shares online at the Annual Meeting unless you request and obtain a valid proxy from your broker or other agent.

What if I return my proxy or voting instruction card but do not mark it to show how I am voting?

Your shares will be voted according to the instructions you have indicated on your proxy or voting instruction card. If no direction is indicated, your shares will be voted "FOR" the election of the Class B nominees and "FOR" Proposals 2, 3, 4, 5, 6 and 7.

May I change my vote after I return my proxy or voting instruction card?

You may change your vote at any time before your shares are voted at the Annual Meeting in one of three ways:

- Notify our Corporate Secretary in writing before the Annual Meeting that you are revoking your proxy;
- Submit another proxy by mail, telephone or the Internet (or voting instruction card if you hold your shares in street name) with a later date; or
- Vote virtually at the Annual Meeting.

What does it mean if I receive more than one proxy or voting instruction card?

It means you have multiple accounts at the transfer agent and/or with banks and stockbrokers. Please vote all of your shares using all of your proxy or voting instruction cards.

What constitutes a quorum?

The presence, virtually, or by proxy duly authorized, of the holders of both (a) one-third of the voting power of the outstanding Common Stock and Tandem Preferred stock entitled to vote and (b) one-third of the voting power of the outstanding capital stock entitled to vote. If, however, such quorum shall not be present or represented, the chairperson for the meeting or the holders of a majority of the votes entitled to be cast by the stockholders entitled to vote, present virtually or represented by proxy, shall have power to adjourn the meeting from time to time, without notice other than announcement at the meeting, until a quorum shall be present or represented. Abstentions and "broker non-votes" are counted as shares "present" at the meeting for purposes of determining whether a quorum exists. A "broker non-vote" occurs when shares held of record by a bank, broker or other holder of record for a beneficial owner are deemed present at the meeting for purposes of a quorum but are not voted on a particular proposal because that record holder does not have discretionary voting power for that particular matter under the applicable rules of the Nasdaq Stock Market LLC ("Nasdaq") and has not received voting instructions from the beneficial owner.

What vote is required in order to approve Proposals 1, 2, 4, 5, 6 and 7?

Proposal 1 (Election of Directors): The three nominees named in this Proxy Statement who have been nominated by the Board of Directors to serve as Class B directors will be elected to the Class B directorships by a plurality in voting power of the outstanding shares of our Common Stock and Tandem Preferred Stock, voting together as a single class, present virtually or represented by proxy at the Annual Meeting and entitled to vote on the election of directors. This means that the three nominees with the most votes cast in their favor will be elected to the Class B directorships. Votes withheld from one or more director nominees will have no effect on the election of any director from whom votes are withheld. If you do not want to vote your shares for a nominee, you may indicate that in the space provided on the proxy card or the voting instruction card or withhold authority as prompted during telephone or Internet voting. In the unanticipated event that a director nominee is unable or declines to serve, the proxy will be voted for such other person as shall be designated by the Board of Directors to replace the nominee, or the Board may choose to reduce the number of directors.

Proposal 2 (Ratification of Appointment of KPMG LLP): This proposal requires the affirmative vote of the holders of a majority in voting power of the outstanding shares of our Common Stock and Tandem

Preferred Stock, voting together as a single class, present virtually or represented by proxy at the Annual Meeting and entitled to vote on Proposal 2. Abstentions will have the effect of votes against the proposal. Broker non-votes are not expected to occur in connection with this proposal because brokers, banks, trustees and other nominees have discretionary voting authority to vote shares on this proposal under stock exchange rules without specific instructions from the beneficial owner of such shares.

Proposal 4 (Amendment and Restatement of the Exela Technologies, Inc. 2018 Stock Incentive Plan): This proposal requires the affirmative vote of the holders of a majority in voting power of the outstanding shares of our Common Stock and Tandem Preferred Stock, voting together as a single class, present virtually or represented by proxy at the Annual Meeting and entitled to vote on Proposal 4. Abstentions will have the effect of votes against the proposal. "Broker non-votes," if any, will not have any effect on the adoption of this proposal.

Proposal 5 (Reverse Stock Split): This proposal requires the affirmative vote of holders of a majority in voting power of the outstanding shares of Common Stock, Tandem Preferred Stock, and Special Voting Stock entitled to vote thereon, voting together as a single class. The holders of Common Stock have the right to cast one (1) vote per share of Common Stock on this proposal. The holders of Tandem Preferred Stock have the right to cast twenty (20) votes per share on this proposal. The holder of the Special Voting Stock has the right to cast 20,000 votes per share of Special Voting Stock on this proposal. The holder of the Special Voting Stock, GP-HGM LLC, has entered into a voting agreement, providing that it will vote all shares of Special Voting Stock on Proposal 5 (the Reverse Stock Split Proposal) in the same proportion as the votes cast on Proposal 5 (the Reverse Stock Split Proposal) by the holders of Common Stock and Tandem Preferred Stock (excluding abstentions). By way of example, if holders of 40% in voting power of the outstanding shares of Common Stock and Tandem Preferred Stock, voting together as a single class, attend the meeting and, of that 40%, holders of 80% in voting power of the shares of Common Stock and Tandem Preferred Stock present vote in favor of Proposal 5, and holders of 20% in voting power of the shares of Common Stock and Tandem Preferred Stock, voting together as a single class, present vote against Proposal 5, then the holder of the Special Voting Stock will cause 80% of the voting power of the outstanding shares of Special Voting Stock to be voted in favor of Proposal 5 and 20% of the voting power of the outstanding shares of the Special Voting Stock to be voted against Proposal 5. The Special Voting Stock and the related voting agreement mean that the Reverse Stock Split Proposal could be approved if a majority in voting power of the shares of Common Stock and Tandem Preferred Stock, voting together as a single class, voting at the Annual Meeting vote in favor of the Reverse Stock Split Proposal, even if less than a majority in voting power of the outstanding shares of Common Stock and Tandem Preferred Stock, voting together as a single class, vote in favor of the Reverse Stock Split Proposal. Because the affirmative vote of holders of a majority of the voting power of the outstanding shares of Common Stock, Tandem Preferred Stock and Special Voting Stock entitled to vote thereon, voting together as a single class, is required for this proposal, abstentions will have the same effect as votes against this proposal. Broker non-votes are not expected to occur in connection with this proposal because brokers, banks, trustees and other nominees have discretionary voting authority to vote shares on this proposal under stock exchange rules without specific instructions from the beneficial owner of such shares.

Proposal 6 (Preferred Stock Increase): This proposal requires the affirmative vote of (i) holders of a majority in voting power of the outstanding shares of Common Stock, Tandem Preferred Stock, and Special Voting Stock entitled to vote thereon, voting together as a single class, and (ii) if applicable, holders of a majority of the outstanding shares of Series A Preferred Stock, excluding shares held by "Affiliates" (as defined in the Series A Designation) of the Company. The holders of Common Stock have the right to cast one (1) vote per share of Common Stock on this proposal. The holders of Tandem Preferred Stock have the right to cast twenty (20) votes per share on this proposal. The holder of the Special Voting Stock has the right to cast 20,000 votes per share of Special Voting Stock on this proposal. The holder of the Special Voting Stock, GP-HGM LLC, has entered into a voting agreement, providing that it will vote all shares of Special Voting Stock on Proposal 6 (the Preferred Stock Increase Proposal) in the same proportion as the votes cast on Proposal 6 (the Preferred Stock Increase Proposal) by the holders of Common Stock and Tandem Preferred Stock (excluding abstentions and, if applicable, broker non-votes). By way of example, if holders of 40% in voting power of the outstanding shares of Common Stock and Tandem Preferred Stock, voting together as a single class, attend the meeting and, of that 40%, holders of 70% in voting power of the shares of Common Stock and Tandem Preferred Stock present vote in favor of Proposal 6,

and holders of 30% in voting power of the shares of Common Stock and Tandem Preferred Stock, voting together as a single class, present vote against Proposal 6, then the holder of the Special Voting Stock will cause 70% of the voting power of the outstanding shares of Special Voting Stock to be voted in favor of Proposal 6 and 30% of the voting power of the outstanding shares of the Special Voting Stock to be voted against Proposal 6. The Special Voting Stock and the related voting agreement mean that the Preferred Stock Increase Proposal could be approved if a majority in voting power of the shares of Common Stock and Tandem Preferred Stock, voting together as a single class, voting at the Annual Meeting vote in favor of the Preferred Stock Increase Proposal, even if less than a majority in voting power of the outstanding shares of Common Stock and Tandem Preferred Stock, voting together as a single class, vote in favor of the Preferred Stock Increase Proposal. Because the affirmative vote of (i) holders of a majority of the voting power of the outstanding shares of Common Stock, Tandem Preferred Stock and Special Voting Stock entitled to vote thereon, voting together as a single class, and (ii) holders of a majority of the outstanding shares of Series A Preferred Stock, excluding shares held by "Affiliates" (as defined in the Series A Designation) of the Company, is required for this proposal, abstentions and broker non-votes, if any, will have the same effect as votes against this proposal.

Proposal 7 (Adjournment): This proposal requires the affirmative vote of the holders of a majority in voting power of the shares of our Common Stock and Tandem Preferred Stock, voting together as a single class, represented and entitled to vote on Proposal 7. Abstentions will have the effect of votes against the proposal. Broker non-votes are not expected to occur in connection with this proposal because brokers, banks, trustees and other nominees have discretionary voting authority to vote shares on this proposal under stock exchange rules without specific instructions from the beneficial owner of such shares.

What is the standard for approving the non-binding, advisory proposal (Proposal 3)?

Proposal 3 (Advisory Vote on Compensation Paid to Named Executive Officers): This proposal requires the affirmative vote of the holders of a majority in voting power of the outstanding shares of our Common Stock and Tandem Preferred Stock, voting together as a single class, present virtually or represented by proxy at the Annual Meeting and entitled to vote on Proposal 3. Abstentions will have the effect of votes against the proposal. "Broker non-votes," if any, will not have any effect on the adoption of the proposal. The results of this vote are not binding on the Board, whether or not it is adopted by the aforementioned voting standard. In evaluating the vote on this advisory resolution, the Board will consider the voting results in their entirety.

May my broker vote my shares?

Brokers holding shares of record in "street name" for a client have the discretionary authority to vote on certain matters if they do not receive instructions from the client regarding how the client wants the shares voted in the time period specified in the proxy statement. There are also some matters with respect to which brokers do not have discretionary authority to vote if they do not receive timely instructions from the client; those matters include a list specified list of matters in the applicable rules and contested matters.

The proposal to ratify the appointment of KPMG (Proposal 2), the proposal to approve the amendment to the Company's certificate of incorporation to effect the Reverse Stock Split (Proposal 5) and the proposal to approve one or more adjournments of the Annual Meeting, if necessary or appropriate, if a quorum is present, to solicit additional proxies in the event that there are not sufficient votes at the time of the Annual Meeting to approve Proposal 5 and Proposal 6 (Proposal 7), the Company believes, are matters upon which brokers will be permitted to vote in their discretion on behalf of clients who have not furnished voting instructions at least 10 days before the date of the Annual Meeting.

How will voting on any other business be conducted?

In accordance with our Bylaws, no business (other than the election of the three Class B nominees and Proposals 2, 3, 4, 5, 6 and 7) may be brought before the Annual Meeting, or any adjournment or postponement thereof, unless such business is brought by or at the direction of the Board or a committee of the Board.

We do not know of any business or proposals to be considered at the Annual Meeting other than those set forth in this Proxy Statement. If any other business were somehow properly presented at the Annual

Meeting, the proxies received from our stockholders give the proxy holders the authority to vote on the matter in their sole discretion. Who will count the votes?

A representative from Broadridge Financial Solutions, Inc. will act as the inspector of election and will tabulate the votes.

Whom should I contact with other questions?

If you have additional questions about this proxy statement or the Annual Meeting, or if you would like additional copies of this proxy statement, please contact: D.F. King & Co., Inc., our proxy solicitor, at (toll-free) (888) 644-6071 or (collect) (212) 269-5550 or email: exela@dfking.com.

How do I attend the Annual Meeting?

To be admitted to the Annual Meeting at www.virtualshareholdermeeting.com/XELA2022am you must have your control number available and follow the instructions found on your proxy card or voting instruction form. Only record holders of shares of Common Stock, Tandem Preferred Stock and Special Voting Stock may vote during the Annual Meeting by following the instructions available on the Annual Meeting website during the Annual Meeting. Please allow sufficient time before the Annual Meeting to complete the online check-in process. Your vote is very important.

Important Notice Regarding the Availability of Proxy Materials for the Stockholder Meeting to Be Held on June 27, 2022

This 2022 Proxy Statement, a form of proxy and Exela's Annual Report on Form 10-K for the year ended December 31, 2021, as amended, are available at: www.exelatech.com and at www.proxyvote.com.

PROPOSAL 1 — ELECTION OF DIRECTORS

The Company has three classes of directors serving staggered three-year terms, with each of Class A, Class B and Class C consisting of three directorships. The terms of the Class A, B and C directorships expire on the date of the Annual Meeting in 2024, 2022, and 2023, respectively.

Name	Age	Class	Positions and Offices Held With the Company
Sharon Chadha	67	A	Director
J. Coley Clark	76	A	Director
Ronald C. Cogburn	66	A	Director
Marc A. Beilinson	64	В	Director
John H. Rexford	65	В	Director
James G. Reynolds	53	В	Director
Martin P. Akins	55	C	Director
Par S. Chadha	67	C	Director, Executive Chairman
William L. Transier	67	C	Director

At the Annual Meeting, stockholders will be asked to elect the three nominees named in this Proxy Statement who have been nominated by the Board of Directors to serve as Class B directors and whose current terms will expire at the Annual Meeting. Mr. Marc A. Beilinson, Mr. John H. Rexford and Mr. James G. Reynolds, each of whom is a current Class B director, are the nominees to serve as Class B directors for a new three-year term. Each nominee, if elected, will serve for a term of three years and will remain in office until a qualified successor director has been elected or until he resigns or is removed from the Board. Class B directors will be elected by plurality in voting power of the outstanding shares of our Common Stock and Tandem Preferred Stock, voting together as a single class, present virtually or represented by proxy at the Annual Meeting and entitled to vote on the election of directors.

THE BOARD OF DIRECTORS UNANIMOUSLY RECOMMENDS A VOTE "FOR" THE DIRECTOR NOMINEES.

Nominees for Election to the Board of Directors in 2022

The following are brief biographical sketches of each of our nominees, including their experience, qualifications, attributes and skills, which, taken as a whole, have enabled the Board to conclude that each nominee should, in light of the Company's business and structure, serve as a director of the Company.

Nominees for Class B Directorship — Term Expiring in 2022

Marc A. Beilinson

Age: 64

Director Since: April 2020

Class: Class B

Business Experience: Marc Beilinson has served as a director of Athene Annuity, a global annuity company, since 2013. Mr. Beilinson has been serving on the boards of directors of Apollo Global Management, Inc. and Playtika Holding Corp, since January 2022 and June 2020, respectively. Mr. Beilinson has previously served on the boards of directors and audit committees of a number of public and privately held companies, including Westinghouse Electric, Caesars Acquisition Company, Wyndham International, Inc., Apollo Commercial Real Estate Finance, Inc., Innkeepers USA Trust, Gastar Inc., American Tire, Kingfisher Midstream LLC and Monitronics. Since August 2011, Mr. Beilinson has been the Managing Partner of Beilinson Advisory Group, a financial restructuring and hospitality advisory group that specializes in assisting distressed companies. Mr. Beilinson served as Chief Restructuring Officer of Newbury Common

Associates LLC (and certain affiliates) from December 2016 to June 2017. Mr. Beilinson previously served as Chief Restructuring Officer of Fisker Automotive from November 2013 to August 2014 and as Chief Restructuring Officer and Chief Executive Officer of Eagle Hospitality Properties Trust, Inc. from August 2011 to December 2014 and Innkeepers USA Trust from November 2008 to March 2012. Mr. Beilinson oversaw the Chapter 11 reorganization of Innkeepers USA, Fisker Automotive and Newbury Common Associates in his interim management roles as the Chief Restructuring Officer of those companies. Mr. Beilinson graduated from UCLA, magna cum laude. We believe Mr. Beilinson's extensive experience resulting from over thirty years of service to the boards of both public and private companies, and his deep knowledge of legal and compliance issues, including the Sarbanes-Oxley Act of 2002, makes him well-qualified to serve as a director of Exela.

John H. Rexford

Age: 65

Director Since: July 2017

Class: Class B

Business Experience: Mr. Rexford is the Managing Director of Ramona Park Consulting LLC, which he founded in 2016. Mr. Rexford has been serving as a board member and audit committee chair of Verra mobility (VRRM) since 2018. Since February 2022, he has been a trustee at Ronald McDonald House. Mr. Rexford has over 36 years of finance experience that includes serving as Global M&A Head from 2010 to 2015 at the Xerox Corporation and serving in various positions at Affiliated Computer Services, Inc. (which was acquired by the Xerox Corporation), including Chief Financial Officer from 2006 to 2007, Executive Vice President from 2001 to 2009 and Senior Vice President of Mergers and Acquisitions from 1996 to 2001. Mr. Rexford holds a B.S. and a M.B.A. from Southern Methodist University. We believe that Mr. Rexford's prior experiences give him an understanding of the business models, structures and attributes of Exela, as well as the risks and operating environment of Exela, which make him well-qualified to serve as a director of Exela.

James G. Reynolds

Age: 53

Director Since: July 2017

Class: Class B

Business Experience: Mr. Reynolds was our Chief Financial Officer from the closing of business combination among Exela, SourceHOV Holdings, Inc. ("SourceHOV"), and Novitex Holdings, Inc. ("Novitex") on July 12, 2017, which resulted in SourceHOV and Novitex becoming our wholly owned subsidiaries (the "Novitex Business Combination") until May 2020. Mr. Reynolds served as Co-Chairman of SourceHOV from 2014 until the closing of the Novitex Business Combination in 2017. Mr. Reynolds is also the Chief Operating Officer and a Partner at HGM, bringing over 25 years of industry experience to the team. Prior to HGM Mr. Reynolds held numerous executive management or senior advisory positions at SourceHOV and its related subsidiaries and predecessor companies, including serving as Chief Financial Officer for HOV Services, LLC from 2007 to 2011 and Vice President and Corporate Controller for Lason from 2001 to 2006. Mr. Reynolds was a Senior Manager in the Business Advisory Services Practice at PricewaterhouseCoopers from 1990 to 2001. Mr. Reynolds is a C.P.A. and holds a B.S. in Accounting from Michigan State University. We believe that Mr. Reynold's significant industry and management experience make him well-qualified to serve as a director of the Company.

Continuing Members of the Board of Directors

The following are brief biographical sketches of each of our directors whose term continues beyond 2022 and who is not subject to election this year, including his or her experience, qualifications, attributes and skills, which, taken as a whole, have enabled the Board to conclude that each director should, in light of the Company's business and structure, serve as a director of the Company.

Class C Directors — Term Expiring in 2023

Martin P. Akins

Age: 55

Director Since: July 2019

Class: Class C

Business Experience: Mr. Akins most recently worked at publicly traded Express Scripts Holding Company, a Fortune 25 company and the largest independent pharmacy benefit management company in the United States. In December of 2018, the Company merged with Cigna. As Senior Vice President and General Counsel, at Express Scripts Holding Company he served as the chief legal advisor and was also a member of Express Scripts' senior executive team where he advised the CEO and outlined strategy to the board of directors. He was at Express Scripts Holding Company from 2001 through 2019, serving in various legal capacities including Vice President, Deputy General Counsel and Associate General Counsel. Prior to his time at Express Scripts, Mr. Akins was with the Polsinelli law firm. Mr. Akins began his legal career with the firm Thompson Coburn LLP. He received his Juris Doctorate from the University of Illinois College of Law. We believe that Mr. Akins' significant, strategic, legal, regulatory and governance experience, make him well-qualified to serve as a director of Exela.

Par S. Chadha

Age: 67

Director Since: July 2017

Class: Class C

Business Experience: Mr. Chadha is our Executive Chairman and is the founder, Chief Executive Officer and Chief Investment Officer of HGM, a family office, formed in 2001. Mr. Chadha brings over 40 years of experience in building businesses in the Americas, Europe and Asia, including execution of mergers and acquisitions, integration of businesses and public offerings. Mr. Chadha served as our Chairman from the Closing of the Novitex Business Combination and most recently became Executive Chairman in September 2021. He also served as Chairman of SourceHOV Holdings, Inc. from 2011 to July 2017 when it was acquired by Exela, and was Chairman of Lason Inc. from 2007 to 2011 until its merger with SourceCorp, a predecessor company of SourceHOV. Mr. Chadha has served as a Director of HOV Services Limited (NSE:HOVS), a company listed on the National Stock exchange of India, since 2005, and served as its Chairman from 2009 to 2011. Mr. Chadha is co-founder of Rule 14, LLC, an artificial intelligence led automation company formed in 2011. During his career, Mr. Chadha has been a cofounder of technology companies in the fields of metro optical networks, systems-on-silicon, and communications. Mr. Chadha previously participated in director and executive roles in portfolio companies of HGM, and currently holds and manages investments in evolving financial technology, health technology and AI industries. Mr. Chadha is the husband of Sharon Chadha, a director. Mr. Chadha holds a B.S. degree in Electrical Engineering from the Punjab Engineering College, India.

William L. Transier

Age: 67

Director Since: April 2020

Class: Class C

Business Experience: Mr. Transier has been a member of our Board since April 2020. He currently serves as the Chairman of our Audit Committee and previously served as a member of the strategic transactions committee. Mr. Transier is Chief Executive Officer of Transier Advisors, LLC, an independent advisory firm providing services to companies facing stressed operational situations, turnaround, restructuring or in need of interim executive leadership. He was co-founder of Endeavour International

Corporation, an international oil and gas exploration and production company. He served as non-executive Chairman of Endeavour's board of directors from December 2014 until November 2015. He served from September 2006 until December 2014 as Chairman, Chief Executive Officer and President of Endeavour and as its Chairman and Co-Chief Executive Officer from its formation in February 2004 through September 2006. Mr. Transier served as Executive Vice President and Chief Financial Officer of Ocean Energy, Inc. from March 1999 to April 2003 and prior to that, Mr. Transier served in various positions of increasing responsibility with Seagull Energy Corporation. Before his tenure with Seagull, Mr. Transier served in various roles, including partner in the audit department and head of the Global Energy practice of KPMG LLP from June 1986 to April 1996. Mr. Transier has served as a director of Helix Energy Solutions Group, Inc since October 2000, and as Lead Independent Director from March 2016 through July 2017, when he was appointed chairman of the board. From October 2019 to May 2021, Mr. Transier served as the Chairman of the board of directors of Battalion Oil Corporation (which changed its name from Halcón Resources Corporation). In March 2019 Mr. Transier was elected to the board of directors of Teekay Offshore GP L.L.C. (the general partner of Teekay Offshore Partners L.P.) and as chairman of its audit committee. Teekay was taken private in January 2020. Since October 2018 Mr. Transier has served as a member of the board of directors of Sears Holding Corporation, including the board's Restructuring Committee and Restructuring Subcommittee. From August 2018 to February 2019, Mr. Transier served as a member of the board of directors of Gastar Exploration, Inc. From May 2016 to July 2017, Mr. Transier was a member of the board of directors of CHC Group Ltd. From August 2014 to July 2017, Mr. Transier was a member of the board of directors of Paragon Offshore plc. Mr. Transier graduated from the University of Texas with a B.B.A. in accounting, has an M.B.A. from Regis University and a Master of Arts in Theological Studies from Dallas Baptist University. We believe that Mr. Transier's extensive audit, accounting and financial reporting experience and extensive professional background provide valuable contributions to the Company's board and make him well-qualified to serve as a director of Exela.

Class A Directors — Term Expiring in 2024

Sharon Chadha

Age: 67

Director Since: October 2021

Class: Class A

Business Experience: Sharon Chadha is the co-founder of Rule14 LLC, a leading big data-mining company which offers a suite of solutions and services powered by predictive analytics, and has led that company since 2011. Mrs. Chadha has been involved in technology companies throughout her career as a founder, investor, and c-level officer. Mrs. Chadha has invested in and built technology companies by providing vision, setting expectations and accountability standards, and motivating and mentoring employees to balance the needs of employees and stakeholders to achieve investment goals. She holds fourteen key patents in Real Time Adaptive machines in artificial intelligence along with Mr. Chadha and Dr. Xin Cheng. She has published various articles and a book on the topic of international security. Mrs. Chadha is the wife of Par Chadha, our Executive Chairman and a director. Mrs. Chadha holds a B.S. in Mathematics from the Massachusetts Institute of Technology. We believe that Mrs. Chadha's significant experience in the technology industry makes her well-qualified to serve as a director of Exela.

J. Coley Clark

Age: 76

Director Since: December 2019

Class: Class A

Business Experience: J. Coley Clark is the retired Chief Executive Officer and Chairman of the board of BancTec, Inc., a global provider of document and payment processing solutions, and former member of the board of directors of Moneygram International, Inc. At BancTec, Inc., Mr. Clark was Co-Chairman of the board from 2014 to December 2016, and Chairman of the board and Chief Executive Officer from

September 2004 to 2014. In 2004, Mr. Clark retired from Electronic Data Systems Corporation, or EDS, an outsourcing services company that was acquired by Hewlett-Packard in 2008, as Senior Vice President and head of the Financial and Transportation Industry Group. Mr. Clark joined EDS in 1971 in the Systems Engineering Development Program and progressed through a variety of technical, sales and management roles related to the financial and insurance industries. Prior to his time at EDS, Mr. Clark served three years in the U.S. Army, attaining the rank of Captain, and served as a company commander in Europe and Southeast Asia. Mr. Clark received a Bachelor of Arts in Sociology from the University of Texas. We believe that Mr. Clark's significant, diversified business experience in Exela's industry makes him well-qualified to serve as a director of Exela.

Ronald C. Cogburn

Age: 66

Director Since: July 2017

Class: Class A

Business Experience: Mr. Cogburn was our Chief Executive Officer from July 12, 2017 until May 15, 2022. He served as Chief Executive Officer of SourceHOV from 2013 until the closing of the Novitex Business Combination. Mr. Cogburn has been part of companies that were predecessors to SourceHOV since 1993, bringing over 30 years of diversified experience in executive management, construction claims consulting, litigation support, program management project management, cost estimating, damages assessment and general building construction. Mr. Cogburn has also been a principal of HandsOn Global Management ("HGM") since 2003 through 2020. Prior to his role as Chief Executive Officer of SourceHOV, Mr. Cogburn was SourceHOV's President, KPO from March 2011 to July 2013. Prior to this role, Mr. Cogburn was the President of HOV Services, LLC from January 2005 to September 2007, providing executive leadership during the company's growth to its IPO on the India Stock Exchange in September 2006. Mr. Cogburn holds a BSCE in Structural Design/Construction Management from Texas A&M University and is a registered Professional Engineer. We believe that Mr. Cogburn's significant, diversified business experience in Exela's industry makes him well-qualified to serve as a director of Exela.

Additional Information Concerning the Board of Directors of the Company

During the 2021 calendar year, the Board of Directors held 6 meetings. No director attended fewer than 75% of the aggregate of the total number of meetings of the Board of Directors held while such person was a member of the Board of Directors or of the committees of the Board of which he or she was a member during such person's tenure. We attempt to schedule our Annual Meeting of stockholders at a time and date to accommodate attendance by our Board of Directors, taking into account the directors' schedules. All directors are encouraged to attend our Annual Meeting of stockholders. The date of our last Annual Meeting was December 31, 2021. Six of our then-appointed directors were present virtually at our last annual meeting.

Director Independence

The Company's Common Stock is listed on Nasdaq, and the Company is required to comply with the Nasdaq listing requirements regarding independent directors. Under Nasdaq's Marketplace Rules, the definition of an "independent director" is a person other than an executive officer or employee of the company or any other individual having a relationship which, in the opinion of the issuer's Board of Directors, would interfere with the exercise of independent judgment in carrying out the responsibilities of a director. Our Board of Directors has reviewed such information as the Board has deemed appropriate for purposes of determining whether any of the directors has a relationship which, in the opinion of the Board, would interfere with the exercise of independent judgment in carrying out the responsibilities of a director, including the beneficial ownership by our directors of Common Stock (see "Ownership of Common Stock — Common Stock Ownership by Directors and Executive Officers") and transactions between the Company, on the one hand, and our directors and their affiliates, on the other hand (see "Certain Relationships and Related Party Transactions"). Based on such review, the Board of Directors has determined that we have five "independent directors" as defined in the Nasdaq listing standards and applicable Securities and Exchange

Commission ("SEC") rules: Messrs. Akins, Beilinson, Clark, Rexford and Transier. Accordingly, independent directors constitute a majority of our Board. Non-management directors meet periodically in executive session without members of the Company's management at the conclusion of regularly scheduled Board meetings. In addition, Messrs. Akins, Beilinson, Clark, Rexford and Transier qualify as independent directors for the purpose of serving on the Audit Committee of the Company under SEC rules if they are appointed to do so (Messrs. Transier, Beilinson, and Clark being the current members of the Audit Committee).

Director Nomination Agreement

At the closing of the Novitex Business Combination, the Company entered into Director Nomination Agreement (the "Director Nomination Agreements") with each of Novitex Parent, L.P., an Apollo affiliate, and certain affiliates of HGM, including HOVS LLC and HandsOn Fund 4 I, LLC (each a "Nominating Stockholder"), which remained in effect for so long as the applicable Nominating Stockholder (or its affiliates) beneficially owned at least 5% of the then outstanding shares of our Common Stock (without giving effect to the exercise of any outstanding warrants to purchase our Common Stock). As of the date hereof neither Novitex Parent, L.P. nor the HGM Group beneficially owned at least 5% of the then outstanding shares of our Common Stock, and accordingly each ceased being a Nominating Stockholder, which resulted in the Director Nomination Agreements automatically terminating.

Directors' and Officers' Liability Insurance

We have purchased insurance from various insurance companies against obligations we might incur as a result of our indemnification obligations of directors and officers for certain liabilities they might incur and insuring such directors and officers for additional liabilities against which they might not be indemnified by us. For the period from July 12, 2018 to July 12, 2019, we purchased a director and officer liability program and a separate fiduciary liability policy. Our cost for the annual insurance premiums for these policies was \$757,970 in the aggregate. For the period from July 12, 2019 to July 12, 2020, we purchased a director and officer liability program and a separate fiduciary liability policy. Our cost for the annual insurance premiums for these policies was \$1,006,846 in the aggregate. For the period from July 12, 2020 to July 12, 2021, we extended our director and officer liability program and a separate fiduciary liability policy. For the period from July 12, 2021, we further extended our director and officer liability program and a separate fiduciary liability policy. Our cost for the annual insurance premiums for these policies was \$2,892,910 in the aggregate.

Board Leadership Structure

Our Bylaws do not require that the positions of Chairman of the Board and Chief Executive Officer be held by the same person or by different individuals, and our Board does not have a formal policy with respect to the separation or combination of these offices. Currently, Mr. Chadha serves as the Executive Chairman but not as the Chief Executive Officer.

Board Role in Risk Oversight

The Company faces a number of risks, including market risks, credit risk, liquidity risk, reputational risk, operational risk and risks from adverse fluctuations in interest rates and inflation and/or deflation. Management is responsible for the day-to-day management of risks faced by the Company, while the Board of Directors, as a whole and through its committees, has responsibility for the oversight of risk management. In its risk oversight role, the Board of Directors seeks to ensure that the risk management processes designed and implemented by management are adequate. The Board of Directors periodically consults with management regarding the Company's risks. In addition, the Audit Committee periodically reviews with management and independent registered public accounting firms the adequacy and effectiveness of the Company's policies for assessing and managing risk.

Board Diversity

Pursuant to Nasdaq's Board Diversity Rule 5605(f), which was approved by the SEC on August 6, 2021, we have taken steps to meet the diversity objective as set out in this rule within the applicable transition period. The following is our Board Diversity Matrix as of May 2, 2022:

Board Diversity Matrix	
Total Number of Directors	9
Part I: Gender Identity	

	Female	Male	Non-Binary	Did Not Disclose Gender
Directors	1	8		
Part II: Demographic Background				
African American or Black				
Alaskan Native or American Indian				
Asian		1		
Hispanic or Latinx				
Native Hawaiian or Pacific Islander				
White	1	7		
Two or More Races or Ethnicities				
LGBTQ+				
Did Not Disclose Demographic Background				

DIRECTOR REMUNERATION

The following table sets forth information concerning director compensation for services performed during the year ended December 31, 2021.

Name	Fees earned or paid in cash (\$)	Stock Awards (\$) ⁽¹⁾	Total (\$)
Martin Akins	\$150,333	\$110,000	\$260,333
Marc Beilinson	\$288,333	\$110,000	\$398,333
Sharon Chadha ⁽²⁾	\$ 22,043	\$174,361	\$196,404
J. Coley Clark	\$190,333	\$110,000	\$300,333
John Rexford	\$130,333	\$110,000	\$240,333
James Reynolds	\$380,958	_	\$380,958
William Transier	\$398,333	_	\$398,333

⁽¹⁾ Pursuant to the 2021 Non-Employee Director Compensation Policy, each of the above listed Directors was given the option, subject to the approval of the amendment to the 2018 Stock Incentive Plan, to receive equity valued at \$110,000 or an equivalent amount of cash for their 2021 service on the Board. Messrs. Reynolds and Transier elected to receive this amount in cash, which was paid in February 2022. The stock awards vested on the first business day of January 2022. The delivery of shares subsequent to December 31, 2021 under the 2018 Stock Incentive Plan pursuant to the settlement of such restricted stock units has been rescinded and will occur in shares of stock or cash, as will be determined by the Compensation Committee in its sole discretion, as soon as practicable following the Annual Meeting.

⁽²⁾ Mrs. Chadha received a prorated stock award with respect to the \$110,000 equity option. She also received a restricted stock award for 90,909 shares upon joining the Board, which vests in equal installments immediately prior to the first, second and third Annual Meetings subsequent to October 11, 2021 (thus one third of such shares have vested).

Ronald Cogburn did not receive additional compensation for his service as a director during 2021; a description of Mr. Cogburn's total compensation can be found under "Executive Compensation" above. In addition, the compensation received by Mr. Chadha under the non-employee director compensation policy prior to his becoming Executive Chairman can be found in the "Salary and All Other Compensation" columns of our Summary Compensation Table, above.

Name	Aggregate Number of Restricted Stock Units Outstanding as of December 31, 2021 ⁽¹⁾
Martin Akins ⁽²⁾	138,227
Marc Beilinson	125,000
Sharon Chadha ⁽³⁾	88,346
J. Coley Clark	125,000
John Rexford	125,000

- (1) Includes shares issued in respect of the \$110,000 equity option which vested on the first business day of 2022. The delivery of shares subsequent to December 31, 2021 under the 2018 Stock Incentive Plan pursuant to the settlement of such restricted stock units has been rescinded and will occur in shares of stock or cash, as will be determined by the Compensation Committee in its sole discretion, as soon as practicable following the Annual Meeting.
- (2) Includes restricted stock units to receive 13,227 shares of our Common Stock which were part of Mr. Akins's sign-on grant and are scheduled to vest immediately prior to our 2022 annual meeting.
- (3) Includes restricted stock units to receive 60,606 shares of our Common Stock which were part of Mrs. Chadha's sign-on grant and are scheduled to vest in equal installments immediately prior to each of our annual meetings in 2022 and 2023.

In February 2020, our Compensation Committee retained the services of an independent compensation consultant, Pearl Meyer, to develop alternatives to granting equity awards as part of our non-employee director compensation policy given the significant decline to the per share price of our Common Stock since our non-employee director compensation policy was first adopted and the dilution that would be caused by adhering to our prior policy. Based on information provided by Pearl Meyer, the Board approved changes to our director compensation policy to provide that there would be no further equity awards granted to our non-employee directors and all compensation payable under our non-employee director compensation policy would be delivered solely in cash.

In March 2021, the Compensation Committee recommended and the Board approved a new non-employee director compensation policy for 2021 (which was amended with clarifying amendments in August 2021) designed to provide equity in lieu of cash once the shareholders approve additional shares for the 2018 Stock Incentive Plan and assuming reasonable equity pricing, having the following features in the final as adopted plan:

2021 Non-Employee Director Cash Compensation Policy

	Monthly	Annualized ⁽³⁾
Cash Retainer for Board Membership*	\$ 8,333	\$100,000
Cash Retainer for Board Chairman*	\$20,417	\$245,000
Cash Retainer for Audit Committee Member (other than the $Chair$) ⁽¹⁾	\$ 1,667	\$ 20,000
Cash Retainer for Audit Committee Chair ⁽¹⁾	\$ 2,500	\$ 30,000
Cash Retainer for Compensation Committee Member (other than the		
Chair) ⁽¹⁾	\$ 1,042	\$ 12,500
Cash Retainer for Compensation Committee Chair ⁽¹⁾	\$ 1,667	\$ 20,000

	Monthly	Annualized ⁽³⁾
Cash Retainer for Nominating and Corporate Governance Committee (other than Chair) ⁽¹⁾	\$ 1,042	\$ 12,500
Cash Retainer for Nominating and Corporate Governance Committee		
Chair ⁽¹⁾	\$ 1,667	\$ 20,000
Cash Retainer for Strategic Transactions Committee ⁽²⁾	\$15,000	\$180,000

^{*} Represents significant reduction from 2020 plan.

- (1) In addition to the compensation described above, during 2021, members of the Audit Committee, Compensation Committee, and Nominating and Corporate Governance Committee will be eligible to receive an additional fee of \$2,000 for each meeting attended following the first four meetings.
- (2) Notwithstanding the foregoing, and so long as there is a Strategic Transaction Committee, the members of the Strategic Transaction Committee shall receive the monthly fee of \$15,000 in lieu of all other committee compensation that might otherwise be payable to them in respect of committee service. Such amount shall satisfy the Company's obligations to such directors in respect of all other committees on which they may serve, so long as they are members of the Strategic Transactions Committee. The Strategic Transaction Committee was disbanded in December 2021.
- (3) In addition, each non-employee director, including for the avoidance of doubt, at that time the Chairman, will receive a payment of (x) five thousand dollars (\$5,000) for each day in which such director is required to spend more than four (4) hours addressing matters that are outside of routine board matters and (y) an additional payment of two thousand five hundred dollars (\$2,500) for each day in which such director is required to spend more than eight (8) hours addressing matters that are outside of routine board matter.

Subject to approval of an amendment to the 2018 Stock Incentive Plan (or a replacement thereof replenishing the pool of shares available for issuance by the Company) at the 2021 Annual Meeting the Board agreed that each non-employee director shall be eligible to receive the following equity awards on an annual basis:

Initial Equity Award (other than the Chair) ⁽¹⁾	\$150,000
Initial Equity Award Chair ⁽¹⁾	\$200,000
Annual Equity Award (Other than the Chair)(2)(3)(4)	\$110,000
Annual Equity Award Chair ⁽²⁾⁽³⁾⁽⁴⁾	\$140,000

⁽¹⁾ Award to be delivered in the form of restricted stock units and vests ratably in three installments immediately prior to the first, second and third Annual Meetings subsequent to the date of grant.

⁽²⁾ Award to be delivered in the form of restricted stock units and vests on the first business day of 2022, subject to continued service with the Company through such date.

⁽³⁾ Subject to proration based on the date of joining the Board in the case of any new directors.

⁽⁴⁾ Should the Company elect to pay such amount in cash, or if there should not be sufficient shares available under an approved stock plan, or if a member requests payment in cash in lieu of restricted stock units, the Company shall make such payment in one lump sum before the end of February 2022 (but only to members remaining on the Board on the date of such payment). Notwithstanding the foregoing, as described elsewhere in this Proxy Statement, the settlement of the awards made on December 31, 2021 has been tolled until following re-approval of 2018 Stock Incentive Plan in its amended and restated form, and such restricted stock units may be settled in either cash or shares, as will be determined by our Compensation Committee in its sole discretion. If the 2018 Stock Incentive Plan in its amended and restated form is not approved, the restricted stock units will be settled in cash.

COMMITTEES OF THE BOARD OF DIRECTORS

The standing committees of the Board of Directors are the Audit Committee, the Compensation Committee, the Nominating Committee, and the Corporate Social Responsibility Committee. The charters of the Committees are available on the Investors — Corporate Governance section of our website at www.exelatech.com. These documents are also available upon written request to: Investor Relations, Exela Technologies, Inc., 2701 E. Grauwyler Road, Irving, Texas 75061. Information concerning these Committees is set out below.

Audit Committee

Current Members: William L. Transier (Chairman), Marc A. Beilinson and J. Coley Clark Number of Meetings in 2021: 7

The Board of Directors has determined that all of the members of the Audit Committee meet the independence and experience requirements of the SEC and Nasdaq. Moreover, the Board has determined that Mr. Transier qualifies as an "audit committee financial expert" as defined by the SEC.

The Audit Committee's duties include, but are not limited to:

- reviewing and discussing with management and the independent registered public accounting firm the annual audited financial statements, and recommend to the Board whether the audited financial statements should be included in our Form 10-K;
- reviewing and discussing with management and the independent registered public accounting firm the quarterly financial statements prior to the filing of our Form 10-Qs, including the results of the independent auditor's review of the quarterly financial statements;
- discussing with management and the independent registered public accounting firm significant financial reporting issues and judgments made in connection with the preparation of our financial statements:
- discussing with management major risk assessment and risk management policies;
- monitoring the independence of the independent registered public accounting firm;
- verifying the rotation of the lead (or coordinating) audit partner having primary responsibility for the audit and the audit partner responsible for reviewing the audit as required by law;
- reviewing and approving all related-party transactions;
- inquiring and discussing with management our compliance with applicable laws and regulations;
- pre-approving all audit services and permitted non-audit services to be performed by our independent registered public accounting firm, including the fees and terms of the services to be performed;
- appointing or replacing the independent registered public accounting firm;
- determining the compensation and oversight of the work of the independent registered public accounting firm (including resolution of disagreements between management and the independent registered public accounting firm regarding financial reporting) for the purpose of preparing or issuing an audit report or related work;
- establishing procedures for the receipt, retention and treatment of complaints received by us regarding accounting, internal controls over financial reporting or reports which raise material issues regarding our financial statements or accounting policies; and
- approving reimbursement of expenses incurred by our management team in identifying potential target businesses.

Compensation Committee

Current Members: J. Coley Clark (Chairman), Martin P. Akins and John H. Rexford

Number of Meetings in 2021: 3

Our Compensation Committee has primary responsibility for overseeing our executive compensation program, including compensation of our named executive officers listed in the compensation tables that follow. Our Compensation Committee is composed of independent directors, as determined by Nasdaq listing standards. The Compensation Committee's responsibilities are set forth in its charter.

In order to fulfill its responsibilities pertaining to executive and director compensation, the Compensation Committee's duties include, but are not limited to:

- reviewing and approving on an annual basis the corporate goals and objectives relevant to our Chief Executive Officer's compensation, evaluating our Chief Executive Officer's performance in light of such goals and objectives and determining and approving the remuneration (if any) of our Chief Executive Officer based on such evaluation;
- reviewing and approving the compensation of all of our other executive officers;
- · reviewing our executive compensation policies and plans;
- implementing and administering our incentive compensation equity-based remuneration plans;
- assisting management in complying with our proxy statement and annual report disclosure requirements;
- approving all special perquisites, special cash payments and other special compensation and benefit arrangements for our executive officers and employees;
- if required, producing a report on executive compensation to be included in our annual proxy statement; and
- reviewing, evaluating and recommending changes, if appropriate, to the remuneration for directors.

Compensation Committee Interlocks and Insider Participation

J. Coley Clark, Martin P. Akins and John H. Rexford served as members of the Compensation Committee during 2021. No member of the Compensation Committee is a present or former officer of, or employed by, the Company or its subsidiaries. None of our executive officers serves as a member of the board of directors or compensation committee of any other entity the executive officers of which entity serve on either the Company's Board of Directors or Compensation Committee.

Nominating and Corporate Governance Committee

Current Members: Martin P. Akins (Chairman), J. Coley Clark, James G. Reynolds Number of Meetings in 2021: 1

The Nominating and Corporate Governance Committee ("Nominating Committee") is responsible for overseeing the selection of persons to be nominated to serve on our Board of Directors. The Company has determined to allow Mr. Reynolds to serve on the Nominating Committee under Listing Rule 5605(e)(3), which permits the appointment of one non-independent member who is not presently an executive officer or employee or a family member of an executive officer to the nominations committee for up to two years under exceptional and limited circumstances. Although Mr. Reynolds is not independent under the Nasdaq rules due to his former service as the Company's chief financial officer, the Board of Directors determined that Mr. Reynolds' membership on the Nominating and Corporate Governance Committee, in this limited circumstance, was warranted and in the best interests of the Company and its stockholders, because he would be able to provide substantial insight and guidance on potential director nominees and specific insight applicable to the situation of the Company, given his experience in the industry and as the Company's former chief financial officer. Mr. Reynolds was appointed to the Committee on September 23, 2021, and thus is eligible to serve on the Nominating Committee under this exception through September 22, 2023.

The Nominating Committee considers persons identified by its members, management, stockholders, investment bankers and others.

The guidelines for selecting nominees generally provide that the persons to be nominated:

- should have demonstrated notable or significant achievements in business, education or public service;
- should possess the requisite intelligence, education and experience to make a significant contribution
 to the Board of Directors and bring a range of skills, diverse perspectives and backgrounds to its
 deliberations; and
- should have the highest ethical standards, a strong sense of professionalism and intense dedication to serving the interests of the stockholders.

The Nominating Committee will consider a number of qualifications relating to management and leadership experience, background and integrity and professionalism in evaluating a person's candidacy for membership on the Board of Directors. The Nominating Committee may require certain skills or attributes, such as financial or accounting experience, to meet specific Board needs that arise from time to time and will also consider the overall experience and makeup of its members to obtain a broad and diverse mix of directors. The Nominating Committee does not distinguish among nominees recommended by stockholders and other persons.

A stockholder who has held at least one percent of the fully diluted capitalization of the Company continuously for at least 12 months that wants to recommend a candidate for election to the Board should direct the recommendation in writing by letter to the Company, attention: Corporate Secretary, 2701 E. Grauwyler Rd., Irving, Texas 75061. The recommendation must include the candidate's name, home and business contact information, detailed biographical data, relevant qualifications, a signed letter from the candidate confirming willingness to serve, information regarding any relationships between the candidate and the Company and evidence of the recommending stockholder's ownership of Company stock. Such recommendations must also include a statement from the recommending stockholder in support of the candidate, particularly within the context of the criteria for Board membership, including issues of character, integrity, judgment, diversity of experience, independence, area of expertise, corporate experience, length of service, potential conflicts of interest, other commitments and the like and personal references.

Strategic Transactions Committee

Members: Marc A. Beilinson and William L. Transier

Number of Meetings in 2021: Several times monthly, as needed

The Strategic Transactions Committee was formed on May 14, 2020 to review, assess, evaluate, examine, investigate, analyze, explore, respond to and negotiate the terms and conditions of and, if appropriate, vote for recommendation to the Board, any potential acquisition, disposition, merger, joint venture, spin-off, financing, re-financing, recapitalization, reorganization, strategic transaction or other similar transaction involving the Company and/or any of its subsidiaries, in each case involving an amount in excess of \$25 million.

The Strategic Transactions Committee consisted of two independent directors, each of whom were appointed by the Board. In December 2021, the Board disbanded the Strategic Transactions Committee.

Corporate Social Responsibility Committee

Current Members: Sharon Chadha

Number of Meetings in 2021: 0

The Corporate Social Responsibility Committee was formed on October 11, 2021 to assist the Board in fulfilling its oversight responsibilities with regard to corporate social responsibility, including, but not limited to environmental, health and safety, corporate social responsibility, sustainability, philanthropy, reputation, diversity, equity and inclusion, community issues, political contributions and lobbying and other public policy matters relevant to the Company.

PROPOSAL 2 — RATIFICATION OF INDEPENDENT REGISTERED PUBLIC ACCOUNTING FIRM

Stockholders will act upon a proposal to ratify the selection of KPMG LLP ("KPMG") as the independent registered public accounting firm of the Company. If the stockholders, by the affirmative vote of the holders of a majority in voting power of the outstanding shares of Common Stock and Tandem Preferred Stock, voting together as a single class, represented virtually or by proxy at the Annual Meeting and entitled to vote on this proposal, do not ratify the selection of KPMG, the selection of the independent registered public accounting firm will be reconsidered by the Audit Committee.

Background

The Audit Committee has selected KPMG as the independent registered public accounting firm of the Company for the fiscal year ending December 31, 2022. KPMG has advised the Company that it has no direct or indirect financial interest in the Company or any of its subsidiaries and that it has had, during the last three years, no connection with the Company or any of its subsidiaries other than as our independent registered public accounting firm and certain other activities as described below.

Pursuant to its charter, the Audit Committee is directly responsible for the appointment, retention, compensation and oversight of the Company's independent registered public accounting firm. In addition to assuring the regular rotation of the lead audit partner as required by law, the Audit Committee is involved in the evaluation of the lead audit partner and considers whether there should be regular rotation of the independent registered public accounting firm.

The Audit Committee is also required to review and pre-approve all of the audit and non-audit services to be performed by the Company's independent registered public accounting firm, including the firm's engagement letter for the annual audit of the consolidated financial statements and internal controls over financial reporting of the Company, the proposed fees in connection with such audit services, and any additional services that management chooses to hire the independent registered public accounting firms to perform. Additionally, the Audit Committee can establish pre-approval policies and procedures with respect to the engagement of the Company's independent registered public accounting firm's for non-audit services. In accordance with the Audit Committee Charter, all of the foregoing audit and non-audit fees paid to, and the related service provided by, KPMG were pre-approved by the Audit Committee.

The financial statements of the Company for the year ended December 31, 2021 and the reports of the independent registered public accounting firm will be presented at the Annual Meeting. KPMG will have a representative present at the meeting who will have an opportunity to make a statement if he or she so desires and to respond to appropriate questions from stockholders.

Services

KPMG and its affiliates provided services consisting of the audit of the annual consolidated financial statements and internal controls over financial reporting of the Company, review of the quarterly financial statements of the Company, accounting consultations and consents and other services related to SEC filings by the Company and its subsidiaries and other pertinent matters and other permitted services to the Company.

Audit Fees

The aggregate fees billed or expected to be billed by KPMG for professional services rendered for the audit of the Company's annual consolidated financial statements for the fiscal years ended 2020 and 2021, for the audit of the Company's internal controls over financial reporting for the fiscal year ended 2021, for the reviews of the condensed consolidated financial statements included in the Company's Quarterly Reports on Form 10-Q for the 2020 and 2021 fiscal years and for accounting research and consultation related to the audits and reviews totaled approximately \$5.1 million and \$8.2 million for 2020 and 2021, respectively. These fees were pre-approved by the Audit Committee.

Audit-Related Fees

The aggregate fees billed by KPMG for audit-related services for the fiscal years ended 2020 and 2021 were \$0.6 million and \$0.5 million, respectively. These fees, related to reimbursement of out-of-pocket expenses related to certain legal matters, were pre-approved by the Audit Committee.

Tax Fees

The aggregate fees billed by KPMG for tax services for the fiscal year ended 2021 were less than \$0.1 million. These fees, related to local tax compliance and consulting, were pre-approved by the Audit Committee. There were no fees billed by KPMG for tax services for the fiscal year ended 2020.

All Other Fees

The aggregate fees billed by KPMG for services rendered to the Company, other than the services described above under "Audit Fees," "Audit-Related Fees" and "Tax Fees", for the fiscal year ended 2020 and 2021 were less than \$0.1 million and were related to the Company's customer learning portal and financial due diligence advisory services in India.

In its approval of these non-audit services, the Audit Committee has considered whether the provision of non-audit services is compatible with maintaining KPMG's independence.

THE BOARD OF DIRECTORS UNANIMOUSLY RECOMMENDS THAT STOCKHOLDERS VOTE THEIR SHARES "FOR" THE PROPOSAL TO RATIFY THE SELECTION OF KPMG LLP AS THE INDEPENDENT REGISTERED PUBLIC ACCOUNTING FIRM OF THE COMPANY FOR THE YEAR ENDING DECEMBER 31, 2022.

REPORT OF THE AUDIT COMMITTEE

The Audit Committee currently consists of three independent directors, each of whom has been determined by the Board to meet the heightened independence criteria applicable to Audit Committee members and to satisfy the financial literacy requirements of the Nasdaq Listing Rules and the applicable rules of the SEC. The Audit Committee is responsible, under its charter, for oversight of our independent registered public accounting firm, which reports directly to the Audit Committee. The Audit Committee has the authority to retain and terminate the independent registered public accounting firm, to review the scope and terms of the audit and to approve the fees to be charged. The Audit Committee monitors our system of internal control over financial reporting, and management's certifications as to disclosure controls and procedures and internal controls for financial reporting. Our management and independent registered public accounting firm, not the Audit Committee, are responsible for the planning and conduct of the audit of our consolidated financial statements and determining that the consolidated financial statements are complete and accurate and prepared in accordance with U.S. generally accepted accounting principles.

The Audit Committee has met and held discussions with management and our independent registered public accounting firm (with and without management) and has reviewed and discussed the audited consolidated financial statements and related internal control over financial reporting with management and our independent registered public accounting firm.

The Audit Committee has also discussed with our independent registered public accounting firm the matters required to be discussed by Auditing Standard No. 1301, Communications with Audit Committees.

Our independent registered public accounting firm also provided the Audit Committee with the written disclosures and the letter required by the applicable requirements of the Public Company Accounting Oversight Board regarding the independent registered public accounting firm's communications with the Audit Committee concerning independence, and the Audit Committee discussed with our independent registered public accounting firm that firm's independence.

Based upon the review and discussions referred to above, the Audit Committee recommended to the Board of Directors that the audited consolidated financial statements be included in our Annual Report on Form 10-K for the fiscal year ended December 31, 2021 for filing with the SEC. The Audit Committee selected KPMG LLP as our independent registered public accounting firm for the fiscal year ended December 31, 2022, which is being presented to stockholders at the Annual Meeting for ratification.

The Audit Committee

William L. Transier (Chairman) Marc A. Beilinson J. Coley Clark

PROPOSAL 3 — ADVISORY VOTE ON COMPENSATION PAID TO OUR NAMED EXECUTIVE OFFICERS

Under the Dodd-Frank Wall Street Reform and Consumer Protection Act of 2010 (the "Dodd-Frank Act"), and Section 14A of the Securities Exchange Act of 1934, as amended (the "Exchange Act"), at the Annual Meeting, our stockholders are entitled to vote, on an advisory (nonbinding) basis, on the compensation of our named executive officers as disclosed in this Proxy Statement. This proposal, commonly known as a "say-on-pay" proposal, gives our stockholders the opportunity to express their views on our named executive officers' compensation. This vote is not intended to address any specific item of compensation, but rather the overall compensation of our named executive officers as disclosed in the section of this Proxy Statement titled "Executive Compensation," including the compensation tables and narrative discussion that follows the tables. After careful consideration, the Board determined that holding an annual advisory vote on compensation paid to our named executive officers is the most appropriate policy for the Company, and a majority of the votes cast at our 2018 Annual Meeting were voted in favor of holding the advisory vote on executive compensation every year. The advisory vote on executive compensation was last held at our 2021 Annual Meeting.

Our compensation program for our named executive officers is designed to (i) retain our named executive officers, who are critical to our long-term success and (ii) motivate and reward them for achieving our short-term business and long-term strategic goals. We believe that in 2021 our executive compensation program was successful in implementing these objectives.

Stockholders are urged to read the compensation tables and narrative discussion in this Proxy Statement. The Board believes that the compensation paid to our named executive officers is necessary, appropriate and properly aligned with our compensation philosophy and policies.

We are asking our stockholders to indicate their support for the compensation of our named executive officers as described in this Proxy Statement. Accordingly, we ask that our stockholders vote "FOR" the following resolution:

RESOLVED, that the compensation paid to the Company's named executive officers, as disclosed in the Proxy Statement pursuant to Item 402 of Regulation S-K, including the compensation tables and narrative discussion is hereby APPROVED.

Although the vote is non-binding, the Board and the Compensation Committee will consider the voting results, along with other relevant factors, in connection with their ongoing evaluation of the Company's compensation programs.

Stockholder approval of this Proposal 3 will require the affirmative vote of the holders of a majority in voting power of our outstanding shares of Common Stock and Tandem Preferred Stock, voting together as a single class, present virtually or represented by proxy at the Annual Meeting and entitled to vote on Proposal 3. Abstentions will have the effect of votes against the proposal. "Broker non-votes," if any, will not have any effect on the adoption of the proposal.

THE BOARD OF DIRECTORS UNANIMOUSLY RECOMMENDS THAT STOCKHOLDERS VOTE THEIR SHARES, ON A NON-BINDING, ADVISORY BASIS, "FOR" THE PROPOSAL TO APPROVE THE COMPANY'S COMPENSATION OF ITS NAMED EXECUTIVE OFFICERS AS DESCRIBED IN THIS PROXY STATEMENT.

PROPOSAL 4 — AMENDMENT AND RESTATEMENT OF THE EXELA TECHNOLOGIES, INC. 2018 STOCK INCENTIVE PLAN

Overview of the Proposal

Our 2018 Stock Incentive Plan (the "2018 Plan"), was originally adopted by our Board on December 19, 2017, and became effective January 17, 2018, following approval by our stockholders.

The Amended and Restated 2018 Plan was approved by the stockholders at the 2021 annual meeting held December 31, 2021. Subsequent to such approval, a lawsuit was filed against the Company alleging that the Company did not properly count the broker non-votes on such matter, and that as a result the 2018 Stock Incentive Plan in its amended and restated form was not properly approved. Although the Company believes that it has meritorious defenses to such suit, the Company believes that it is less expensive to ask our stockholders to reapprove the amendment and restatement of the 2018 Stock Incentive Plan at the Annual Meeting than to litigate the suit through to vindication of the Company's position. As such, the delivery of shares under the 2018 Stock Incentive Plan pursuant to the settlement of restricted stock units granted under the plan on December 31, 2021 (which are the only awards that have been granted under the Amended and Restated 2018 Plan following its approval on December 31, 2021) has been rescinded and the amendment and restatement of the 2018 Stock Incentive Plan has been terminated, and we are accordingly asking stockholders to reapprove the 2018 Stock Incentive Plan in its entirety in the same form as was presented to stockholders at the 2021 annual meeting held December 31, 2021.

In connection with a comprehensive update of the Company's Bylaws undertaken following the consummation of its recent exchange offer to reflect, among other things, the termination of the Director Nomination Agreements (as defined below), the Company also amended the provision of the Bylaws cited by the plaintiffs in the lawsuit as giving rise to their claim.

Our Board has determined it to be in the best interests of the Company and our stockholders to adopt an amendment and restatement of the 2018 Plan. Therefore, on November 4, 2021, our Board approved an amendment and restatement of the 2018 Plan, which we refer to as the Amended and Restated 2018 Plan, subject to approval by our stockholders. The 2018 Plan has been an important factor in attracting, retaining, motivating, and rewarding certain employees, officers, directors and consultants by closely aligning the interests of such individuals with those of our stockholders. We are asking our stockholders to approve the amendment and restatement of our 2018 Plan at the annual meeting, that would:

- Increase the number of shares of Common Stock reserved for issuance from an original 2,774,588 shares (nearly all of which has been issued or underlies a committed grant) to 17,848,076, subject to adjustment as provided in the plan and an equivalent increase to the number of shares of Common Stock available for grant pursuant to incentive stock options; *provided, that,* of such increase, 8,500,000 will only be available for purposes of the one-time special equity grant made to our Executive Chairman, Par Chadha (the "Executive Chairman Grant");
- Extend the expiration date of the plan to December 15, 2031; and
- Remove certain performance and cash based awards previously available for grant under the 2018 Plan that were designed for compliance with the exception from deduction limit for performance based compensation under Section 162(m) of the Internal Revenue Code of 1986, as amended (the "Code"), which was repealed by the Tax Cuts and Jobs Act, signed into law in December 2017.

We believe that increasing the share reserve under the 2018 Plan and extending the expiration date to facilitate continued use of the 2018 Plan will allow us to further the purpose of the plan and to continue to make stock-based awards to eligible participants deemed critical for attracting, motivating, rewarding and retaining a talented team who will contribute to our successes. Stockholder approval of the Amended and Restated 2018 Plan will also provide the Compensation Committee with flexibility to grant incentive stock options under Section 422 of the Code, assuming applicable regulatory requirements have been satisfied.

If the stockholders approve this proposal, the Amended and Restated 2018 Plan will become effective as of the date of stockholders approval. If stockholders do not approve this proposal, the amendment and restatement of the 2018 Plan described in this proposal will not take effect and our 2018 Plan will continue to

be administered in its current form. Further, if stockholders do not approve this proposal, our ability to attract, reward and retain valuable employees will be restricted, as we may not have a sufficient number of shares of Common Stock to make future equity grants.

Upon the expected reapproval of the 2018 Plan in its amended and restated form, the Compensation Committee will determine, in its sole discretion, whether to settle the grants for which settlement in shares was rescinded with cash or shares. If the amendment and restatement is not reauthorized, any restricted stock units granted to our directors will be settled in cash.

Rationale for Approving the Amended and Restated 2018 Plan

We believe that approval of the Amended and Restated 2018 Plan is essential to our continued success. Under the Amended and Restated 2018 Plan, we will be authorized to issue up to 15,073,488 additional shares of Common Stock; *provided, that,* of such increase, 8,500,000 will only be available for purposes of the one-time Executive Chairman Grant, and if the Executive Chairman Grant is not earned or is otherwise forfeited, the shares relating to such grant will no longer be available for issuance.

The additional shares of Common Stock our Board has reserved for issuance under the Amended and Restated 2018 Plan for grants other than our Executive Chairman Grant represent approximately 2.1% of our outstanding shares of Common Stock and 1.8% of our fully diluted shares⁽¹⁾ of Common Stock as of the Record Date, and the Executive Chairman Grant represents 1.9% of our outstanding shares of Common Stock and 1.6% of our fully diluted shares of Common Stock as of the Record Date.

Our Board believes that equity compensation of the type available for grant under the Amended and Restated 2018 Plan, a stock-based incentive plan, furthers our goal of creating long-term value for our stockholders by fostering an ownership culture that encourages a focus on long-term performance, retention, and stockholder value-creation, and exposes participants to economic diminishment if our share performance lags. In addition, if the Amended and Restated 2018 Plan is not approved, we will need to grant cash-based or other awards in order to remain competitive; these awards may not align the interests of our key employees and non-employee directors as closely with those of our shareholders as equity awards. In addition, the use of cash resources to deliver competitive pay would divert cash from use in running other aspects of our business and investing in future product development. In particular, our Board believes that compensation of the type available for grant under the Amended and Restated 2018 Plan furthers our goal of promoting long-term value for our shareholders by fostering an ownership culture that encourages a focus on long-term performance and retention, and exposes participants to economic diminishment if our share performance declines. In addition, if the Amended and Restated 2018 Plan is not approved, we would be at a significant disadvantage relative to our competitors for attracting, motivating, rewarding and retaining the high caliber individuals critical to our growth and profitability as we would not be able to offer equity, with its upside potential.

In addition, in 2021, our Board determined that Mr. Chadha's efforts were critical to realizing Exela's potential value. In an effort to further align Mr. Chadha's interests with that of our shareholders, the independent members of our Board unanimously approved an Executive Chairman agreement with Mr. Chadha, which contemplated, amongst other things, the Executive Chairman Grant of 8,500,000 "performance units", which are notional units representing the right to receive one share of Common Stock of the Company (or the cash value of one share of Common Stock) which may be earned upon the achievement of the performance metrics described below under the heading "*Key Features of the Amended*

⁽¹⁾ As used in the Proxy Statement, fully diluted means the 441,965,652 shares of Common Stock outstanding on the Record Date, plus the 1,376,333 number of shares of Common Stock issuable upon conversion of the Series A Preferred Stock plus the 61,529,593 number of shares of Common Stock issuable upon conversion of the Series B Preferred Stock, plus shares issuable under the Amended and Restated 2018 Plan (assuming the approval sought hereby), plus 15,565,152 shares of Common Stock issuable upon exercise of outstanding warrants. Note, (x) the Company may issue additional equity shares pursuant to filed shelf-registration statements, which may result in a greater number of shares outstanding, (y) the number of shares issuable upon conversion of the Preferred Stock increases daily, and (z) exercise of the warrants is dependent on a number of factors, and warrants to purchase 5.8 million shares expire in July 2022.

and Restated 2018 Plan and Executive Chairman Grant". If the Executive Chairman Grant is not earned, the shares subject to such award will not be available again under the Amended and Restated 2018 Plan.

Alignment of the Amended and Restated 2018 Plan with the Interests of the Company and Stockholders

Our Board believes that using long-term incentive compensation, including equity compensation, to retain and motivate our key employees is critical to the achievement of our long-term goals and it considered the following factors, among other things, when adopting the Amended and Restated 2018 Plan:

- our belief that the Amended and Restated 2018 Plan will continue to serve a critical role in attracting, retaining and motivating high caliber employees, officers, directors and other service providers essential to our success and in motivating these individuals to enhance our growth and profitability;
- our belief that share ownership by employees, consultants and non-employee directors provides
 performance incentives and fosters long-term commitment to our benefit and to the benefit of our
 stockholders; and
- our belief that equity compensation, by its very nature, is performance-based compensation, and that the Amended and Restated 2018 Plan reflects our pay-for-performance philosophy and motivates our employees, consultants and non-employee directors to enhance our growth and profitability

Key Features of the Amended and Restated 2018 Plan

The Amended and Restated 2018 Plan and our related governance practices and policies include many features that are designed to protect stockholder interests. A summary of these features follows, and a more detailed description of the features is included under the heading "Summary of the Amended and Restated 2018 Plan" below. The summaries in this proposal do not provide a complete description of all the provisions of the Amended and Restated 2018 Plan and are qualified in their entirety by reference to the full text of the Amended and Restated 2018 Plan, which is attached to this Proxy Statement as Annex A.

- Fixed Reserve of Shares. The number of shares of Common Stock available for grant under the Amended and Restated 2018 Plan is fixed and will not automatically increase because of an "evergreen" feature meaning, stockholder approval is required to increase the share reserve under the Amended and Restated 2018 Plan, allowing our stockholders to have direct input on our equity compensation program.
- *No Repricing.* The Amended and Restated 2018 Plan prohibits the repricing of awards without stockholder approval.
- No Discounted Stock Options or Stock Appreciation Rights. Except with respect to substitute awards
 granted in connection with a corporate transaction, all stock options and stock appreciation rights
 must have an exercise price or base price equal to or greater than the fair market value of the
 underlying shares of Common Stock on the date of grant.
- Limitation on Term of Stock Options and Stock Appreciation Rights. The maximum term of a stock option or stock appreciation right under the Amended and Restated 2018 Plan is 10 years.
- No Dividends or Dividend Equivalents on Unearned Awards. Generally, any cash dividends and share
 dividends paid on shares of restricted stock will be withheld by the Company and will be subject to
 vesting and forfeiture to the same degree as the shares of restricted stock to which such dividends
 relate.
- Cancellation and Rescission of Awards. Unexpired, unpaid or deferred awards granted under the Amended and Restated 2018 Plan may be cancelled, rescinded, suspended, withheld or otherwise limited or restricted if the participant engages in certain "detrimental activities".
- Clawback. Awards granted under the Amended and Restated 2018 Plan will be subject to the Company's clawback and/or recoupment policies in effect from time to time or as otherwise required by applicable law.
- *No Automatic Grants*. The Amended and Restated 2018 Plan does not provide for automatic grants to any participant.

- *Independent Compensation Committee.* The Amended and Restated 2018 Plan will be administered by a committee of our Board or a subcommittee thereof, comprised entirely of independent directors.
- No Tax Gross-Ups. The Amended and Restated 2018 Plan does not provide for any tax gross-ups.
- *Minimum Vesting Period*. Other than with respect to the Executive Chairman Grant or annual awards to our Directors, awards under the Amended and Restated 2018 Plan generally must vest over a period of not less than one year from the date of grant, subject to certain exceptions as set forth in the Amended and Restated 2018 Plan.
- Double-Trigger Vesting. Pursuant to the Amended and Restated 2018 Plan, except as provided in any
 agreement between the participant and the Company, the vesting of awards that are assumed or
 substituted in connection with a change in control only accelerates as a result of the change in control
 if a participant experiences a qualifying termination within two years following the change in
 control.
- Removal of Limit on Certain Types of Awards; Section 162(m) of the Internal Revenue Code. The Tax Cut and Jobs Act of 2017 removed the performance-based compensation deductibility exception under Section 162(m) of the Internal Revenue Code. Under the pre-2018 Section 162(m) rules, the plan under which awards were granted had to include certain shareholder-approved individual award limits in order for awards to qualify as performance-based compensation. Given this change in the tax code, the proposed amendment and restatement would remove certain limits from the plan on the maximum number of options, stock appreciation rights, and performance-based awards that may be granted in any fiscal year to any one participant since those limits had previously been included to satisfy the requirements of Section 162(m). Furthermore, provisions of the 2018 Plan that provided flexibility to grant performance-based compensation intended to satisfy the compensation deductibility exception under Section 162(m) of the Code have been removed from the plan since that deductibility exception is no longer applicable to any new award grant. The Company may continue to grant performance-based awards under the Amended and Restated 2018 Plan; only the provisions related to the performance-based compensation exception of Section 162(m) have been removed since that exception no longer applies to new award grants.

Executive Chairman Grant

During 2021, the Board, following months of discussions amongst its members and the Company's management team and considering the unique and significant contributions to the Company made by Mr. Chadha, determined that it was in the best interest of the Company and the shareholders of the Company to engage Mr. Chadha on a full-time basis as Executive Chairman. In connection with such engagement, the Board and the Compensation Committee retained the services of an independent compensation consultant, Pearl Meyer, to develop a proposed compensation package for Mr. Chadha in his role as Executive Chairman that would strengthen Mr. Chadha's alignment with shareholders and demonstrates that he is highly motivated to improve shareholder return. As disclosed in our Form 8-K filing on September 16, 2021, effective September 14, 2021, the Board appointed Mr. Chadha as Executive Chairman of the Company, and entered into an Executive Chairman agreement with him in connection with such appointment, which sets forth the compensation he will be eligible to earn as of and following such date.

In connection with Mr. Chadha's appointment, he was granted the Executive Chairman Grant, comprised of 8,500,000 performance units, which, when earned, will be settled in cash unless the reserve available under the Amended and Restated 2018 Plan is increased by a number of shares sufficient to cover such grant, in which case, the Board may elect to settle in either cash or shares. The Executive Chairman Grant is intended to be an extraordinary grant that may be earned upon achievement of significant and sustained stock price performance. As a result, to the extent that Mr. Chadha does earn the performance units, we believe that the impact of any resulting dilution to our stockholders would be more than offset by the significant improvements to our stock price and results of operations.

Specifically, Mr. Chadha's Executive Chairman agreement provides that he will vest in one-half of the Executive Chairman Grant (the "Tranche 1 PSUs"), if at any time following the appointment date and prior to June 30, 2024, the volume weighted average of the reported closing prices of our Common Stock is \$10

per share of Common Stock or greater on (x) sixty (60) consecutive trading days or (y) ninety (90) non-consecutive trading days in any period of one hundred and eighty (180) days. In addition, Mr. Chadha will vest in the remaining one-half of the performance units (the "Tranche 2 PSUs") if at any time following the appointment date and prior to June 30, 2025, the volume weighted average of the reported closing prices of the Common Stock is \$20 per share of Common Stock or greater on (x) sixty (60) consecutive trading days or (y) ninety (90) non-consecutive trading days in any period of one hundred and eighty (180) days. Mr. Chadha will remain eligible to earn his performance units so long as he remains employed with the Company as Executive Chairman through December 31, 2023 and following such date he remains engaged with the Company in any capacity, including as a non-employee director. Any Tranche 1 PSUs and Tranche 2 PSUs that are not earned by June 30, 2024 and June 30, 2025, respectively, will be forfeited for no consideration and will no longer be eligible to vest.

Mr. Chadha's performance units will remain eligible to vest based on the stock price criteria above if his employment is terminated by the Company without "cause" prior to December 31, 2023, or his employment is terminated due to death or disability, in which case the requirement of continued service will be deemed met. In addition, if a "change in control" occurs prior to the applicable expiration date, if the performance units are assumed by the acquiror, the units will remain outstanding and eligible to vest based solely on Mr. Chadha's continued service to the Company. If in connection with such change in control the performance units are not assumed by an acquiror, a number of performance units will vest based on the per share price paid in the transaction, with 0% vesting if the per share price is equal to or less than \$2.00 per share, and 100% of the Tranche 1 PSUs vesting if the per share price is equal to or greater than \$10 and 100% of the Tranche 2 PSUs vesting if the per share price is equal to or greater than \$20, and a number of Tranche 1 PSUs and Tranche 2 PSUs vesting determined based on a straight line interpolation if the share price is between \$2.00 and \$10.00 or \$20.00, respectively. In addition, if there is a change in control that is principally negotiated and approved by, and recommended to the Company's shareholders by, a special committee of independent directors which committee does not include Mr. Chadha, and neither Mr. Chadha or any of its affiliates is directly or indirectly an equity holder of the acquiring company, and the Tranche 1 PSUs are not assumed by an acquiror in connection with such transaction, all of his then unvested Tranche 1 PSUs will vest, and the Tranche 2 PSUs would be eligible for the pro rata vesting described above.

Summary of the Amended and Restated 2018 Plan

The following is a summary of certain material features of the Amended and Restated 2018 Plan. The following summary is not a complete description of all provisions of the Amended and Restated 2018 Plan and is qualified in its entirety by reference to the Amended and Restated 2018 Plan, the final version of which is attached to this Proxy Statement as Annex A.

Purpose. The purpose of the Amended and Restated 2018 Plan is to give us the ability to attract, retain, motivate and reward certain officers, employees, directors and consultants and to provide a means whereby officers, employees, directors and/or consultants can acquire and maintain ownership of our Common Stock or be paid incentive compensation measured by reference to the value of our Common Stock, thereby strengthening their commitment to our welfare and that of our affiliates and promoting an identity of interest between our stockholders and these persons and encouraging such eligible persons to expend maximum effort in the creation of stockholder value.

Plan Administration. The Amended and Restated 2018 Plan will be administered by our Compensation Committee. Our Compensation Committee will have the authority, among other things, to select participants, grant awards, determine types of awards and terms and conditions of awards for participants, prescribe rules and regulations for the administration of the plan and make all decisions and determinations as deemed necessary or advisable for the administration of the Amended and Restated 2018 Plan. Our Compensation Committee may delegate certain of its authority as it deems appropriate, pursuant to the terms of the Amended and Restated 2018 Plan and to the extent permitted by applicable law, to our officers or employees, although any award granted to any person who is not our employee or who is subject to Section 16 of the Exchange Act must be expressly approved by the Compensation Committee. Our Compensation Committee's actions will be final, conclusive and binding.

Authorized Stock. A total of 17,848,076 shares of Common Stock will be reserved and available for issuance under the Amended and Restated 2018 Plan and inclusive of the Executive Chairman Grant,

subject to adjustment in accordance with the terms of the Amended and Restated 2018 Plan. The number of shares of Common Stock reserved and available for issuance under the Amended and Restated 2018 Plan is subject to adjustment, as described below. The maximum number of shares of Common Stock that may be issued in respect of incentive stock options will be 7,208,338. Common Stock issued under the Amended and Restated 2018 Plan may consist of authorized but unissued stock or previously issued Common Stock. Other than with respect to the shares reserved for the Executive Chairman Grant, Common Stock underlying awards that are settled in cash, expire or are canceled, forfeited, or otherwise terminated without delivery to a participant will again be available for issuance under the Amended and Restated 2018 Plan. Other than with respect to the shares reserved for the Executive Chairman Grant, Common Stock withheld or surrendered in connection with the payment of an exercise price of an award or to satisfy tax withholding will again become available for issuance under the Amended and Restated 2018 Plan. Shares reserved for the Executive Chairman Grant will not be available for issuance for any purpose other than the Executive Chairman Grant, and if any portion of the Executive Chairman Grant is not earned, any such unearned shares reserved for issuance will no longer be available for issuance under the Amended and Restated 2018 Plan.

Individual Limits. Other than with respect to the Executive Chairman Grant, the maximum value of any awards granted to any non-employee director in any one calendar year, taken together with any cash fees paid to such non-employee director during such calendar year, may not exceed \$750,000 (determined based on the grant date fair value of the award).

Types of Awards. The types of awards that may be available under the Amended and Restated 2018 Plan are described below. All of the awards described below will be subject to the terms and conditions determined by our Compensation Committee in its sole discretion, subject to certain limitations provided in the Amended and Restated 2018 Plan. Each award granted under the Amended and Restated 2018 Plan will be evidenced by an award agreement, which will govern that award's terms and conditions.

Minimum Vesting Period. Except as provided below or with respect to the Executive Chairman Grant, no award granted under the Amended and Restated 2018 Plan may vest over a period that is less than one year from the date of grant. The foregoing minimum vesting period will not apply: (i) to awards granted in payment of or exchange for an equivalent amount of salary, bonus or other earned cash compensation; (ii) to a substitute award that does not reduce the vesting period of the award being replaced or assumed; (iii) to awards involving an aggregate number of common shares not in excess of 5% of the aggregate number of common shares that may be delivered in connection with awards under the Amended and Restated 2018 Plan (subject to adjustment as described below under "— Adjustments"); (iv) in connection with certain qualifying terminations that result in accelerated vesting of an Award in accordance with the terms of any grant or other similar agreement; or (v) to annual awards granted to non-employee directors that vest on the first regularly scheduled annual meeting of our stockholders following the applicable date of grant.

Non-qualified Stock Options. A non-qualified stock option is an option that is not intended to meet the qualifications of an incentive stock option, as described below. An award of a non-qualified stock option grants a participant the right to purchase a certain number of shares of our Common Stock during a specified term in the future, or upon the achievement of performance or other conditions, at an exercise price set by our Compensation Committee on the grant date. The term of a non-qualified stock option will be set by our Compensation Committee but may not exceed 10 years from the grant date. The exercise price may be paid using any of the following payment methods: (i) immediately available funds in U.S. dollars or by certified or bank cashier's check, (ii) by delivery of stock having a value equal to the exercise price, (iii) a broker assisted cashless exercise, or (iv) by any other means approved by our Compensation Committee. The Amended and Restated 2018 Plan provides that unless otherwise specifically determined by the Compensation Committee, vesting of non-qualified stock options will be suspended during the period of any approved leave of absence by a participant following which the participant has a right to reinstatement and will resume upon such participant's return to employment. The Amended and Restated 2018 Plan also provides that participants terminated for "cause" (as such term is defined in the Amended and Restated 2018 Plan) will forfeit all of their non-qualified stock options, whether or not vested. Participants terminated for any other reason will forfeit their unvested non-qualified stock options, retain their vested non-qualified stock options, and will have one year (in the case of a termination by reason of death or disability) or 90 days (in all other cases) following their termination date to exercise their vested non-qualified stock options, unless

such non-qualified stock option expires sooner. The Amended and Restated 2018 Plan authorizes our Compensation Committee to provide for different treatment of non-qualified stock options upon termination than that described above, as determined in its discretion.

Incentive Stock Options. An incentive stock option is a stock option that meets the requirements of Section 422 of the Code. Incentive stock options may be granted only to our employees or employees of certain of our subsidiaries and must have an exercise price of no less than 100% of the fair market value (or 110% with respect to a 10% shareholder) of a share of Common Stock on the grant date and a term of no more than 10 years (or 5 years with respect to a 10% shareholder). The aggregate fair market value, determined at the time of grant, of our Common Stock subject to incentive stock options that are exercisable for the first time by a participant during any calendar year may not exceed \$100,000. The Amended and Restated 2018 Plan provides that unless otherwise specifically determined by the Compensation Committee, vesting of incentive stock options will be suspended during the period of any approved leave of absence by a participant following which the participant has a right to reinstatement and will resume upon such participant's return to employment. The Amended and Restated 2018 Plan also provides that participants terminated for "cause" will forfeit all of their incentive stock options, whether or not vested. Participants terminated for any other reason will forfeit their unvested incentive stock options, retain their vested incentive stock options, and will have one year (in the case of a termination by reason of death or disability) or 90 days (in all other cases) following their termination date to exercise their vested incentive stock options, unless such incentive stock option expires sooner. The Amended and Restated 2018 Plan authorizes our Compensation Committee to provide for different treatment of incentive stock options upon termination than that described above, as determined in its discretion.

Stock Appreciation Rights. A stock appreciation right entitles the participant to receive an amount equal to the difference between the fair market value of our Common Stock on the exercise date and the base price of the stock appreciation right that is set by our Compensation Committee on the grant date, multiplied by the number of shares of Common Stock subject to the stock appreciation right. The term of a stock appreciation right will be set by our Compensation Committee but may not exceed 10 years from the grant date. Payment to a participant upon the exercise of a stock appreciation right may be either in cash, stock or property as specified in the award agreement or as determined by our Compensation Committee. The Amended and Restated 2018 Plan provides that unless otherwise specifically determined by the Compensation Committee, vesting of stock appreciation rights will be suspended during the period of any approved leave of absence by a participant following which the participant has a right to reinstatement and will resume upon such participant's return to employment. The Amended and Restated 2018 Plan also provides that participants terminated for "cause" will forfeit all of their stock appreciation rights, whether or not vested. Participants terminated for any other reason will forfeit their unvested stock appreciation rights, retain their vested stock appreciation rights, and will have one year (in the case of a termination by reason of death or disability) or 90 days (in all other cases) following their termination date to exercise their vested stock appreciation rights, unless such appreciation right expires sooner. The Amended and Restated 2018 Plan authorizes our Compensation Committee to provide for different treatment of stock appreciation rights upon termination than that described above, as determined in its discretion.

Restricted Stock. A restricted stock award is an award of restricted Common Stock that does not vest until a specified period of time has elapsed, and/or upon the achievement of performance or other conditions determined by our Compensation Committee, and which will be forfeited if the conditions to vesting are not met. During the period that any restrictions apply, transfer of the restricted Common Stock is generally prohibited. Unless otherwise specified in their award agreement, participants generally have all of the rights of a stockholder as to the restricted Common Stock, including the right to vote such Common Stock, provided, that any cash or stock dividends with respect to the restricted Common Stock will be withheld by us and will be subject to forfeiture to the same degree as the restricted Common Stock to which such dividends relate. The Amended and Restated 2018 Plan provides that unless otherwise specifically determined by the Compensation Committee, vesting of restricted stock awards will be suspended during the period of any approved leave of absence by a participant following which the participant has a right to reinstatement and will resume upon such participant's return to employment. Except as otherwise provided by our Compensation Committee, in the event a participant is terminated for any reason, the vesting with respect to the participant's restricted stock will cease, and as soon as practicable following the termination, we will repurchase all of such participant's unvested restricted stock at a purchase price equal to the original

purchase price paid for the restricted stock, or if the original purchase price is equal to \$0, the unvested restricted stock will be forfeited by the participant to us for no consideration.

Restricted Stock Units. A restricted stock unit is an unfunded and unsecured obligation to issue Common Stock (or an equivalent cash amount) to the participant in the future. Restricted stock units become payable on terms and conditions determined by our Compensation Committee and will vest and be settled at such times in cash, Common Stock, or other specified property, as determined by our Compensation Committee. Participants have no rights of a stockholder as to the restricted stock units, including no voting rights or rights to dividends, until the underlying Common Stock is issued or becomes payable to the participant. The Amended and Restated 2018 Plan provides that unless otherwise specifically determined by the Compensation Committee, vesting of restricted stock units will be suspended during the period of any approved leave of absence by a participant following which the participant has a right to reinstatement and will resume upon such participant's return to employment. Except as otherwise provided by our Compensation Committee, in the event a participant is terminated for any reason, the vesting with respect to the participant's restricted stock units will cease, each of the participant's outstanding unvested restricted stock units will be forfeited for no consideration as of the date of such termination, and any stock remaining undelivered with respect to the participant's vested restricted stock units will be delivered on the delivery date specified in the applicable award agreement.

Other Stock-Based Compensation. Under the Amended and Restated 2018 Plan, our Compensation Committee may grant other types of equity-based awards subject to such terms and conditions that our Compensation Committee may determine. Such awards may include the grant of dividend equivalents, which generally entitle the participant to receive amounts equal to the dividends that are paid on the stock underlying the award.

Adjustments. The aggregate number of shares of Common Stock reserved and available for issuance under the Amended and Restated 2018 Plan, the individual limitations, the number of shares of Common Stock covered by each outstanding award, and the price per share of Common Stock underlying each outstanding award will be equitably and proportionally adjusted or substituted, as determined by our Compensation Committee in its sole discretion, as to the number, price or kind of stock or other consideration subject to such awards in connection with stock dividends, extraordinary cash dividends, stock splits, reverse stock splits, recapitalizations, reorganizations, mergers, amalgamations, consolidations, combinations, exchanges, or other relevant changes in our capitalization affecting our Common Stock or our capital structure which occurs after the date of grant of any award, in connection with any extraordinary dividend declared and paid in respect of stock or in the event of any change in applicable law or circumstances that results in or could result in, as determined by the Compensation Committee in its sole discretion, any substantial dilution or enlargement of the rights intended to be granted to, or available for, participants in the Amended and Restated 2018 Plan.

Corporate Events. In the event of a merger, amalgamation, or consolidation involving us in which we are not the surviving corporation or in which we are the surviving corporation but the holders of our Common Stock receive securities of another corporation or other property or cash, a "change in control" (as defined in the Amended and Restated 2018 Plan), or a reorganization, dissolution, or liquidation of us, our Compensation Committee may, in its discretion, provide for the assumption or substitution of outstanding awards, accelerate the vesting of outstanding awards, cash-out outstanding awards or replace outstanding awards with a cash incentive program that preserves the value of the awards so replaced. With respect to any award that is assumed or substituted in connection with a "change in control," except as provided in any agreement between the participant and the Company, the vesting, payment, purchase or distribution of such award will not be accelerated by reason of the "change in control" for any participant unless the participant's employment is involuntarily terminated as a result of the "change in control" during the two-year period commencing on the "change in control."

Transferability. Awards under the Amended and Restated 2018 Plan may not be sold, transferred, pledged, or assigned other than by will or by the applicable laws of descent and distribution, unless (for awards other than incentive stock options) otherwise provided in an award agreement or determined by our Compensation Committee.

Amendment. Our Board or our Compensation Committee may amend the Amended and Restated 2018 Plan or outstanding awards at any time. Our stockholders must approve any amendment if their approval is required pursuant to applicable law or the applicable rules of each national securities exchange on which our Common Stock is traded. No amendment to the Amended and Restated 2018 Plan or outstanding awards which materially impairs the right of a participant is permitted unless the participant consents in writing.

Termination. The Amended and Restated 2018 Plan will terminate on the ten year anniversary of the date on which the Amended and Restated 2018 Plan becomes effective, and incentive stock options may not be granted following the earlier of the tenth anniversary of (i) the date the Amended and Restated 2018 Plan was adopted by our Board and (ii) the date our stockholders first approved the Amended and Restated 2018 Plan by written consent. In addition, our Board or our Compensation Committee may suspend or terminate the Amended and Restated 2018 Plan at any time. Following any such suspension or termination, the Amended and Restated 2018 Plan will remain in effect to govern any then outstanding awards until such awards are forfeited, terminated or otherwise canceled or earned, exercised, settled or otherwise paid out, in accordance with their terms.

Cancellation and Rescission of Awards. All unexpired, unpaid or deferred awards granted under the Amended and Restated 2018 Plan may be cancelled, rescinded, suspended, withheld or otherwise limited or restricted if a participant engages in detrimental activity. For purposes of the Amended and Restated 2018 Plan, "detrimental activity" means any of the following: (i) rendering services for any organization that presents a conflict of interest or engages directly or indirectly in any business that is competitive with the Company or any of its direct or indirect subsidiaries; (ii) disclosing "confidential information" to anyone outside the Company or any of its direct or indirect subsidiaries without prior written authorization from the participant's employer; (iii) failing or refusing to disclose promptly and to assign to the participant's employer all right, title and interest in any invention or idea, patentable or not, made or conceived by the participant during employment or failing or refusing to do anything reasonably necessary to enable the Company or any of its direct or indirect subsidiaries to secure a patent where appropriate; (iv) activity that results in the participant's termination for "cause"; (v) violating any rules, policies, procedures or guidelines of the participant's employer; (vi) attempting to, directly or indirectly, solicit any employee of the Company or any of its direct or indirect subsidiaries or any current or prospective customer, supplier or partner of the Company or any of its direct or indirect subsidiaries; (vii) the participant being convicted of, or entering a guilty plea with respect to, a crime, whether or not connected with the employer; or (viii) any other conduct or act determined to be injurious, detrimental or prejudicial to any interest of the Company or any of its direct or indirect subsidiaries. If a participant fails to comply with the "detrimental activity" provisions of the Amended and Restated 2018 Plan during employment and during the rescission period designated by the Board, then any exercise, payment or delivery may be rescinded within two years after such exercise. payment or delivery and the Company can set-off against the amount of any such gain any amount thenowed to the participant.

Clawback; Sub-Plans. All awards under the Amended and Restated 2018 Plan will be subject to any incentive compensation clawback or recoupment policy currently in effect, or as may be adopted by our Board (or any committee or subcommittee thereof) and, in each case, as may be amended from time to time. In addition, our Compensation Committee may adopt such procedures and sub-plans as are necessary or appropriate to permit participation in the Amended and Restated 2018 Plan by individuals who are non-U.S. nationals or are primarily employed or providing services outside the U.S., and may modify the terms of any awards granted to such participants in a manner deemed by our Compensation Committee to be necessary or appropriate in order that such awards conform with the laws of the country or countries where such participants are located.

No-Repricing of Awards. No awards under the Amended and Restated 2018 Plan may be repriced without stockholder approval. For purposes of the Amended and Restated 2018 Plan, "repricing" means any of the following (or any other action that has the same effect as any of the following): (i) changing the terms of the award to lower its exercise price or base price (other than on account of capital adjustments resulting from stock splits), (ii) any other action that is treated as a repricing under GAAP, and (iii) repurchasing for cash or canceling an award in exchange for another award at a time when its exercise price or base price is greater than the fair market value of the underlying stock.

Certain U.S. Federal Income Tax Consequences

The following is a brief discussion of certain U.S. federal income tax consequences for awards granted under the Amended and Restated 2018 Plan. The Amended and Restated 2018 Plan is not subject to the requirements of the Employee Retirement Income Security Act of 1974, as amended, and it is not, nor is it intended to be, qualified under Section 401(a) of the Code. This discussion is based on current law, is not intended to constitute tax advice, and does not address all aspects of U.S. federal income taxation that may be relevant to a particular participant in light of his or her personal circumstances and does not describe foreign, state, or local tax consequences, which may be substantially different. Holders of awards under the Amended and Restated 2018 Plan are encouraged to consult with their own tax advisors.

Non-Qualified Stock Options and Stock Appreciation Rights. With respect to non-qualified stock options and stock appreciation rights, (i) no income is realized by a participant at the time the award is granted; (ii) generally, at exercise, ordinary income is realized by the participant in an amount equal to the difference between the exercise or base price paid for the shares and the fair market value of the shares on the date of exercise (or, in the case of a cash-settled stock appreciation right, the cash received), and the participant's employer is generally entitled to a tax deduction in the same amount subject to applicable tax withholding requirements; and (iii) upon a subsequent sale of the stock received on exercise, appreciation (or depreciation) after the date of exercise is treated as either short-term or long-term capital gain (or loss) depending on how long the shares have been held, and no deduction will be allowed to such participant's employer.

Incentive Stock Options. No income is realized by a participant upon the grant or exercise of an incentive stock option, however, such participant will generally be required to include the excess of the fair market value of the shares at exercise over the exercise price in his or her alternative minimum taxable income. If shares are issued to a participant pursuant to the exercise of an incentive stock option, and if no disqualifying disposition of such shares is made by such participant within two years after the date of grant or within one year after the transfer of such shares to such participant, then (i) upon sale of such shares, any amount realized in excess of the exercise price will be taxed to such participant as a long-term capital gain, and any loss sustained will be a long-term capital loss, and (ii) no deduction will be allowed to the participant's employer for federal income tax purposes.

If shares acquired upon the exercise of an incentive stock option are disposed of prior to the expiration of either holding period described above, generally (i) the participant will realize ordinary income in the year of disposition in an amount equal to the excess (if any) of the fair market value of such shares at exercise (or, if less, the amount realized on the disposition of such shares) over the exercise price paid for such shares and (ii) the participant's employer will generally be entitled to deduct such amount for federal income tax purposes. Any further gain (or loss) realized by the participant will be taxed as short-term or long-term capital gain (or loss), as the case may be, and will not result in any deduction by the employer.

Subject to certain exceptions for disability or death, if an incentive stock option is exercised more than three months following termination of employment, the exercise of the stock option will generally be taxed as the exercise of a non-qualified stock option.

Other Stock-Based Awards. The tax effects related to other stock-based awards under the Amended and Restated 2018 Plan are dependent upon the structure of the particular award.

Withholding. At the time a participant is required to recognize ordinary compensation income resulting from an award, such income will be subject to federal (including, except as described below, Social Security and Medicare tax) and applicable state and local income tax and applicable tax withholding requirements. If such participant's year-to-date compensation on the date of exercise exceeds the Social Security wage base limit for such year (\$147,000 in 2022), such participant will not have to pay Social Security taxes on such amounts. The Company is required to report to the appropriate taxing authorities the ordinary income received by the participant, together with the amount of taxes withheld to the Internal Revenue Service and the appropriate state and local taxing authorities.

Tax Effect for the Company. The Company generally will be entitled to a tax deduction in connection with an award under the Amended and Restated 2018 Plan in an amount equal to the ordinary income realized by a participant and at the time the participant recognizes such income (for example, upon the

exercise of a non-qualified stock option). The rules under Section 162(m) of the Code generally deny a publicly held corporation a deduction for federal income tax purposes for compensation in excess of \$1 million per year paid per person to any person who serves as its chief executive officerand other "covered persons" as determined under Section 162(m) of the Code and applicable guidance.

Section 409A. Certain awards under the Amended and Restated 2018 Plan may be subject to Section 409A of the Code, which regulates "nonqualified deferred compensation" (as defined in Section 409A of the Code). If an award under the Amended and Restated 2018 Plan (or any other Company plan) that is subject to Section 409A of the Code is not administered in compliance with Section 409A of the Code, then all compensation under the Amended and Restated 2018 Plan that is considered "nonqualified deferred compensation" (and awards under any other Company plan that are required pursuant to Section 409A of the Code to be aggregated with the award under the Amended and Restated 2018 Plan) will be taxable to the participant as ordinary income in the year of the violation, or if later, the year in which the compensation subject to the award is no longer subject to a substantial risk of forfeiture. In addition, the participant will be subject to an additional tax equal to 20% of the compensation that is required to be included in income as a result of the violation, plus interest from the date that the compensation subject to the award was required to be included in taxable income.

Certain Rules Applicable to "Insiders." As a result of the rules under Section 16(b) of the Exchange Act, depending upon the particular exemption from the provisions of Section 16(b) utilized, "insiders" (as defined in Section 16(b)) may not receive the same tax treatment as set forth above with respect to the grant and/or exercise or settlement of awards. Generally, insiders will not be subject to taxation until the expiration of any period during which they are subject to the liability provisions of Section 16(b) with respect to any particular award. Insiders should check with their own tax advisors to ascertain the appropriate tax treatment for any particular award.

New Plan Benefits

Except with respect to grants of restricted stock unit awards that may be granted to each non-employee director serving on our Board of Directors in 2022 and the Executive Chairman Grant, as shown in the table below the number of awards that our named executive officers, directors, other executive officers and other employees may receive under the Amended and Restated 2018 Plan will be determined in the discretion of our Board of Directors or Compensation Committee in the future, and neither our Board of Directors or our Compensation Committee has made any determination to make future grants to any persons under the Amended and Restated 2018 Plan as of the date of this Proxy Statement. Therefore, it is not possible to determine the benefits or the amounts that have been or will be received by eligible participants under the Amended and Restated 2018 Plan.

Name/Category of Individual	Dollar Value	Number of Units
Ronald C. Cogburn, Former Chief Executive Officer, Board Member .		
Shrikant Sortur, Chief Financial Officer	_	_
Par Chadha, Executive Chairman ⁽¹⁾	_	8,500,000
All current executive officers as a group ⁽¹⁾	_	8,500,000
All non-employee directors as a group ⁽²⁾	_	686,831
All current employees (other than executive officers) as a group	_	_

⁽¹⁾ Upon his appointment as Executive Chairman, Mr. Chadha received 8,500,000 "performance units", which are notional units representing the right to receive one share of common stock of the Company (or the cash value of one share of common stock) which may be earned upon the achievement of the performance metrics described below. Until such time that the Company obtains the approval of the stockholders of the Company regarding an increase to the number of shares authorized for issuance under the Amended and Restated 2018 Plan, Mr. Chadha's performance units will be settled in cash, and following such shareholder approval, at the election of the Compensation Committee of the Company, may be settled in cash or in shares of common stock of the Company. Mr. Chadha is also entitled to dividend equivalents in respect of any dividends paid, which will be subject to the same vesting and

- settlement terms as the performance units to which they relate. For additional information regarding the terms of the Executive Chairman Grant, please see "Key Features of the Amended and Restated 2018 Plan and Executive Chairman Grant" above.
- (2) Pursuant to our current non-employee director compensation policy, each non-employee director serving on our Board in 2021 was awarded a restricted stock unit award with a value of \$110,000 (\$140,000 for our Chairman) that was scheduled to vest on the first business day of 2022, subject to shareholder approval of the Amended and Restated 2018 Plan. Due to the termination of the amendment and restatement of the 2018 Plan, the settlement of the restricted stock units was rescinded and will be completed following re-approval of the Amended and Restated 2018 Plan. No awards or shares other than those included above were issued under the terminated Amended and Restated 2018 Plan. In total 686,831 shares were issued pursuant to the settlement of restricted stock units, with the settlement subsequently rescinded. Upon the expected reapproval of the 2018 Plan in its amended and restated form, the Compensation Committee will determine, in its sole discretion, whether to settle the grants for which settlement in shares was rescinded with cash or shares. If the amendment and restatement is not reauthorized, any restricted stock units granted to our directors will be settled in cash.

Securities Authorized for Issuance Under Equity Compensation Plans as of December 31, 2021

The following table sets forth, as of December 31, 2021, information concerning equity compensation plans under which our securities are authorized for issuance. The table does not reflect grants, awards, exercises, terminations or expirations since that date, including the rescissions and terminations discussed herein.

Number of

			Securities Remaining
	Number of	Weighted	Available for
	Securities to be	Average	Future Issuance
	Issued Upon	Exercise	Under Equity
	Exercise of	Price of	Compensation
	Outstanding	Outstanding	Plans (excluding
	Options,	Options,	securities)
Plan Category	Warrants and Rights	Warrants and Rights	reflected in first column)
Equity compensation plans approved by security holders	11,314,307	11.78	6,216,221
Equity compensation plans not approved by security holders			_
Total	11,314,307	11.78	6,216,221

⁽¹⁾ The Company currently maintains the 2018 Stock Incentive Plan, which was approved by our board of directors on December 19, 2017 and subsequently approved by a majority of our stockholders by written consent on December 20, 2017. The 2018 Stock Incentive Plan became effective on January 17, 2018 and there were originally 2,774,588 shares of our Common Stock reserved for issuance under our 2018 Stock Incentive Plan. On December 31, 2021, the shareholders of the Company approved our Amended and Restated 2018 Stock Incentive Plan increasing the number of shares of Common Stock reserved for issuance from an original 2,774,588 shares to 17,848,076. The table does not reflect grants, awards, exercises, terminations or expirations since that date, including the rescissions and terminations discussed herein.

Vote Required

The approval of this proposal requires the affirmative vote of holders of a majority in voting power of the outstanding shares of Common Stock and Tandem Preferred Stock, voting together as a single class, present virtually or by proxy and entitled to vote on this proposal. Abstentions will have the effect of votes against the proposal. "Broker non-votes," if any, will not have any effect on the adoption of the proposal.

Recommendation of the Board

OUR BOARD OF DIRECTORS UNANIMOUSLY RECOMMENDS THAT OUR STOCKHOLDERS VOTE "FOR" APPROVAL OF THE AMENDED AND RESTATED 2018 STOCK INCENTIVE PLAN.

PROPOSAL 5 — APPROVAL OF THE ADOPTION OF THE AMENDMENT TO THE CERTIFICATE OF INCORPORATION TO EFFECT THE REVERSE STOCK SPLIT

At the Annual Meeting, stockholders will be asked to approve an amendment to our certificate of incorporation ("COI") to effect a reverse stock split of our issued and outstanding Common Stock by a numerical ratio of not less than 1-for-2 and not more than 1-for-20, with the exact ratio, if approved and effected at all, to be set within that range at the discretion of the Board of Directors and publicly announced by the Company before the effectiveness of such reverse stock split (the "Reverse Stock Split"). The proposed amendment to the COI reflecting the Reverse Stock Split is included as paragraph 3.b. of the Certificate of Amendment set forth in Annex B to this Proxy Statement (the "Amendment"). By approving this proposal, stockholders would give the Board of Directors the authority, but not the obligation, to file the Amendment to effect the Reverse Stock Split and full discretion to approve the ratio at which shares of Common Stock will be reclassified, from and including a ratio of 1-for-2 and up to and including a ratio of 1-for-20. The ratio (if any) selected by the Board of Directors for the Reverse Stock Split would be publicly disclosed by the Company to the stockholders before the Amendment to effect the Reverse Stock Split is filed with the Secretary of State of the State of Delaware and becomes effective. Paragraph 3.a. and paragraph 3.b. of the Certificate of Amendment are not conditioned upon one another and, in the event that Proposal 5 is approved, but Proposal 6 is not, paragraph 3.b. of the Certificate of Amendment will be implemented but not paragraph 3.a. and in the event that Proposal 6 is approved, but Proposal 5 is not, paragraph 3.a. of the Certificate of Amendment will be implemented but not paragraph 3.b.

We are requesting stockholder approve the adoption of the Amendment to effect the Reverse Stock Split at a ratio of not less than 1-for-2 and not more than 1-for-20, with the exact ratio determined by the Board of Directors and publicly announced by the Company before the effectiveness of the Reverse Stock Split, to provide the Board of Directors with the flexibility to determine the appropriate ratio and timing for the Reverse Stock Split based upon our financial results, long-term outlook, corporate strategy, market factors and our perception in the market. However, the Board of Directors reserves the right to elect not to proceed with the Amendment to effect the Reverse Stock Split, even if approved, and to abandon the Amendment to effect the Reverse Stock Split if it determines, in its sole discretion, that the Reverse Stock Split is no longer in the best interests of our stockholders. No further action by the stockholders will be required for the Board of Directors to either implement or abandon the Reverse Stock Split. For the avoidance of doubt, except as otherwise specified herein, all share and dollar amounts set forth in this Proxy Statement are on a pre-Reverse Stock Split basis.

If the Board of Directors does not effect the Reverse Stock Split on or before December 31, 2022, any authority granted to the Board of Directors by our stockholders pursuant to this Proposal 5 will terminate.

Reasons for the Reverse Stock Split

The Board of Directors has approved the Amendment to effect the Reverse Stock Split and directed that the Amendment be submitted to our stockholders for adoption with the primary intent of increasing the price of our Common Stock in order to meet The Nasdaq Capital Market's minimum price per share criteria for continued listing on that exchange. Our Common Stock is publicly traded and listed on The Nasdaq Capital Market under the symbol "XELA." The Board of Directors believes that, in addition to increasing the price of our Common Stock, the Reverse Stock Split would also reduce certain of our costs, such as Nasdaq listing fees, and make our Common Stock more attractive to a broader range of institutional and other investors. The combination of lower transaction costs and increased interest from institutional investors and investment funds may ultimately improve the trading liquidity of our Common Stock. Accordingly, we believe that the adoption of the Amendment to effect the Reverse Stock Split is in the Company's and the stockholders' best interests.

On February 8, 2022, we received a letter from the Listing Qualifications Staff (the "Staff") of Nasdaq notifying us that we were not in compliance with Nasdaq Listing Rule 5550(a)(2) (the "Rule"), as the minimum bid price for our listed securities was less than \$1 for the previous 30 consecutive business days. Our Common Stock is listed on The Nasdaq Capital Market, which imposes, among other requirements, a minimum bid requirement.

In addition to establishing a mechanism for the price of our Common Stock to meet Nasdaq's minimum bid price requirement, we also believe that the Reverse Stock Split will make our Common Stock

more attractive to a broader range of institutional and other investors. It is our understanding that the current market price of our Common Stock may affect its acceptability to certain institutional investors, professional investors and other members of the investing public. It is also our understanding that many brokerage houses and institutional investors have internal policies and practices that either prohibit them from investing in low-priced stocks or tend to discourage individual brokers from recommending low-priced stocks to their customers. In addition, some of those policies and practices may function to make the processing of trades in low-priced stocks economically unattractive to brokers. Moreover, because brokers' commissions on low-priced stocks generally represent a higher percentage of the stock price than commissions on higher-priced stocks, the current average price per share of our Common Stock can result in individual stockholders paying transaction costs representing a higher percentage of their total share value than would be the case if the share price were substantially higher. However, some investors may view the Reverse Stock Split negatively because it reduces the number of shares of Common Stock available in the public market.

Reducing the number of outstanding shares of our Common Stock through the Reverse Stock Split is intended, absent other factors, to increase the per share market price of our Common Stock. However, other factors, such as our financial results, market conditions, long-term outlook, corporate strategy and the market perception of our business may adversely affect the market price of our Common Stock. As a result, there can be no assurance that the Reverse Stock Split, if completed, will result in the intended benefits described above, that the market price of our Common Stock will increase following the Reverse Stock Split, that the market price of our Common Stock will not decrease in the future, or that our Common Stock will achieve a high enough price per share to permit its continued listing by Nasdaq.

Certain Risks Associated with the Reverse Stock Split

In evaluating the proposed Reverse Stock Split, the Board of Directors also took into consideration certain risks associated with reverse stock splits generally, including the negative perception of reverse stock splits held by some investors, analysts and other stock market participants, the fact that the stock price of some companies that have effected reverse stock splits has subsequently declined back to pre-reverse stock split levels, and the risks described below.

There can be no assurance that the total market capitalization of our Common Stock (the aggregate value of our Common Stock at the then market price) after the implementation of the Reverse Stock Split will be equal to or greater than the total market capitalization before the Reverse Stock Split or that the per share market price of our Common Stock following the Reverse Stock Split will increase in proportion to the reduction in the number of shares of our Common Stock outstanding before the Reverse Stock Split.

There can be no assurance that the market price per share of our Common Stock after the Reverse Stock Split will remain unchanged or increase in proportion to the reduction in the number of shares of our Common Stock outstanding before the Reverse Stock Split. For example, based on the closing price of our Common Stock on March 18, 2022, of \$0.50 per share, if the Board of Directors were to implement the Reverse Stock Split and utilize a ratio of 1-for-10, we cannot assure you that the post-split market price of our Common Stock would be \$5.00 (that is, \$0.50 multiplied by 10) per share or greater. The market price of our Common Stock may fluctuate and potentially decline after the Reverse Stock Split.

Accordingly, the total market capitalization of our Common Stock after the Reverse Stock Split when and if approved and effected may be lower than the total market capitalization before the Reverse Stock Split. Moreover, in the future, the market price of our Common Stock following the Reverse Stock Split may not exceed or remain higher than the market price prior to the Reverse Stock Split.

If the Reverse Stock Split is approved and effected, the resulting per-share market price may not attract institutional investors or investment funds and may not satisfy the investing guidelines of such investors and, consequently, the trading liquidity of our Common Stock may not improve.

While the Board of Directors believes that a higher stock price may help generate investor interest, there can be no assurance that the Reverse Stock Split will result in a per-share market price that will attract institutional investors or investment funds or that such share price will satisfy the investing guidelines of institutional investors or investment funds. As a result, the trading liquidity of our Common Stock may not necessarily improve.

A decline in the market price of our Common Stock after the Reverse Stock Split is approved and effected may result in a greater percentage decline than would occur in the absence of the Reverse Stock Split.

If the Reverse Stock Split is approved and effected and the market price of our Common Stock declines, the percentage decline may be greater than would occur in the absence of the Reverse Stock Split. The market price of our Common Stock will, however, also be based upon our performance and other factors, which are unrelated to the number of shares of Common Stock outstanding.

Because the number of authorized shares of our Common Stock will not be reduced proportionately, the Reverse Stock Split will increase the Board's ability to issue authorized and unissued shares without further stockholder action.

Because the number of authorized shares of our Common Stock will not be reduced proportionately, the Reverse Stock Split will increase the Board's ability to issue authorized and unissued shares without further stockholder action. Without taking into account the impact of the proposed Reverse Stock Split, we already have a substantial number of authorized but unissued shares of stock, the issuance of which would be dilutive to our existing stockholders and may cause a decline in the trading price of our Common Stock. With respect to authorized but unissued and unreserved shares, we could also use such shares to oppose a hostile takeover attempt or delay or prevent changes in control or changes in or removal of management. Other than the foregoing, there are no existing plans, arrangements or understandings relating to the issuance of any of the authorized but unissued and unreserved shares, whether available as a result of the proposed Reverse Stock Split or otherwise.

Effecting the Reverse Stock Split; Board Discretion to Implement Reverse Stock Split

If the Amendment is adopted by our stockholders at the Annual Meeting and the Board of Directors decides that it is in the best interests of the Company and our stockholders to effect the Reverse Stock Split, the Board of Directors will determine the appropriate ratio for the Reverse Stock Split based on several factors existing at such time, the Company will publicly announce the ratio selected by the Board of Directors prior to the effectiveness of the Reverse Stock Split and we will subsequently file the Amendment, in the form set forth in paragraph 3.b. of the Certificate of Amendment attached in Annex B. The Board of Directors will consider, among other factors, prevailing market conditions, the likely effect of the Reverse Stock Split on the trading price of our Common Stock and on our compliance with applicable Nasdag listing requirements, and the marketability and liquidity of our Common Stock. The Board of Directors will also determine the appropriate timing for filing the Amendment with the Secretary of State of the State of Delaware to effect the Reverse Stock Split. If, for any reason, the Board of Directors deems it advisable, the Board of Directors, in its sole discretion, may abandon the Reverse Stock Split at any time prior to the effectiveness of the Amendment, without further action by our stockholders. Assuming the Board of Directors determines that it is in the best interests of the Company and our stockholders to proceed with the Amendment to effect the Reverse Stock Split, the Reverse Stock Split will be effective as of the effectiveness of the Amendment when filed with the Secretary of State of the State of Delaware (the "Effective Time").

At the Effective Time, without any further action on the part of the Company or our stockholders, the outstanding shares of Common Stock held by stockholders of record as of the Effective Time will be reclassified and combined into a lesser number of shares of Common Stock based on the ratio selected by the Board of Directors and publicly announced by the Company. For example, if the Board of Directors approves a ratio of 1-for-7, a stockholder who holds 7,000 shares of Common Stock as of the Effective Time will hold 1,000 shares of Common Stock following the Reverse Stock Split.

Effect on Outstanding Shares, Options, and Certain Other Securities

If the Amendment to effect the Reverse Stock Split is adopted and becomes effective, the number of shares of our Common Stock owned by each stockholder will be reduced in the same proportion as the reduction in the total number of shares outstanding, such that the percentage of our Common Stock owned by each stockholder will remain unchanged, except for any de minimis change resulting from the treatment of any fractional shares that such stockholder would have received as a result of the Reverse Stock Split. The number of shares of Common Stock that may be received upon conversion, exercise or exchange, as the case may be, of outstanding options or other securities convertible into, or exercisable or exchangeable for,

shares of our Common Stock, and the exercise or conversion prices for these securities as well as the voting power of the Tandem Preferred Stock, will also be adjusted in accordance with their terms, as of the Effective Time.

Effect on Registration and Stock Trading

Our Common Stock is currently registered under Section 12(b) of the Exchange Act, and we are subject to the periodic reporting and other requirements of the Exchange Act. The proposed Reverse Stock Split will not affect the registration of our Common Stock under the Exchange Act. If the Reverse Stock Split is approved and effected, our Common Stock will receive a new CUSIP number.

Mechanics of Reverse Split

If this Proposal 5 is approved by the stockholders at the Annual Meeting and the Board of Directors decides that it is in the best interests of the Company and our stockholders to effect the Reverse Stock Split, our stockholders will be notified of the ratio for the Reverse Stock Split selected by the Board of Directors and that the Reverse Stock Split has been approved and effected. The mechanics of the Reverse Stock Split will differ depending upon whether a stockholder holds its shares of Common Stock in brokerage accounts or "street name" or whether the shares are registered directly in a stockholder's name and held in bookentry form.

- Our stockholders who hold shares of Common Stock in "street name" through a nominee (such as a bank or broker) will be treated in the same manner as stockholders whose shares are registered in their names, and nominees will be instructed to effect the Reverse Stock Split for their beneficial holders. However, nominees may have different procedures for processing the reverse stock split and stockholders holding shares in "street name" are encouraged to contact their nominees.
- Our registered stockholders may hold some or all of their shares of Common Stock electronically in book-entry form under the direct registration system for securities. These stockholders will not have stock certificates evidencing their ownership of our Common Stock. They are, however, provided with a statement reflecting the number of shares registered in their accounts. Stockholders holding registered shares of our Common Stock in book-entry form need not take any action to receive post-Reverse Stock Split shares as a transaction statement will automatically be sent to the stockholder's address of record indicating the number of shares held.

Treatment of Fractional Shares

Stockholders who would otherwise hold fractional shares because the number of shares of Common Stock they hold before the Reverse Stock Split is not evenly divisible, based on the Reverse Stock Split ratio approved by our Board of Directors, will be entitled to receive cash (without interest or deduction) in lieu of such fractional shares from our transfer agent, upon receipt by our transfer agent of a properly completed and duly executed transmittal letter and, where shares are held in certificated form, the surrender of all old certificate(s), in an amount per share equal to the product obtained by multiplying (a) the closing price per share of our Common Stock on the effective date for the Reverse Stock Split as reported on the Nasdaq Stock Market, after giving effect to the Reverse Stock Split by (b) the fraction of the share owned by the stockholder, without interest. The ownership of a fractional share interest will not give the holder any voting, dividend or other rights, except to receive the above-described cash payment.

Effect on Authorized but Unissued Shares of Capital Stock

Currently, we are authorized to issue up to a total of 1,600,000,000 shares of Common Stock, of which 441,965,652 shares were issued and outstanding as of the Record Date, and 20,000,000 shares of Preferred Stock, of which 9,837,911 were issued and outstanding as of the Record Date. The Reverse Stock Split, if approved and effected, will not have any effect on the authorized number of shares of our Common Stock or Preferred Stock.

Accounting Consequences

The Reverse Stock Split will not affect the par value of our Common Stock per share, which will remain \$0.0001 par value per share. As a result, as of the Effective Time, the total of the stated capital

attributable to Common Stock and the additional paid-in capital account on our balance sheet will not change due to the Reverse Stock Split. Reported per share net income or loss will be higher because there will be fewer shares of Common Stock outstanding.

No Going Private Transaction

Notwithstanding the decrease in the number of outstanding shares following the implementation of the Reverse Stock Split, the Board of Directors does not intend for this transaction to be the first step in a "going private transaction" within the meaning of Rule 13e-3 of the Exchange Act, and the implementation of the proposed Reverse Stock Split will not cause the Company to go private.

No Dissenters' Rights

Under the General Corporation Law of the State of Delaware (the "DGCL"), stockholders will not be entitled to dissenters' rights with respect to the Amendment to effect the Reverse Stock Split, and we do not intend to independently provide stockholders with any such right.

Reservation of Right to Abandon the Amendment to our COI

The Board of Directors reserves the right to abandon the Amendment described in this Proposal 5 without further action by our stockholders at any time before the Effective Time, even if stockholders approve this Proposal 5 at the Annual Meeting. By voting in favor of the adoption of the Amendment to effect the Reverse Stock Split, stockholders are also expressly authorizing the Board of Directors to determine not to proceed with, and abandon, the Amendment to effect the Reverse Stock Split if it should so decide.

Material U.S. Federal Income Tax Consequences of the Reverse Stock Split

The following discussion is a summary of the material U.S. federal income tax consequences of the proposed Reverse Stock Split to U.S. Holders (as defined below) of our Common Stock. This discussion is based on the Internal Revenue Code of 1986, as amended (the "Code"), U.S. Treasury Regulations promulgated thereunder, judicial decisions, and published rulings and administrative pronouncements of the U.S. Internal Revenue Service (the "IRS"), in each case, in effect as of the date of this Proxy Statement. These authorities may change or be subject to differing interpretations. Any such change or differing interpretation may be applied retroactively in a manner that could adversely affect a U.S. Holder. We have not sought and will not seek any rulings from the IRS regarding the matters discussed below and there can be no assurance the IRS or a court will not take a contrary position to that discussed below regarding the tax consequences of the proposed Reverse Stock Split.

For purposes of this discussion, a "U.S. Holder" is a beneficial owner of our Common Stock that, for U.S. federal income tax purposes, is or is treated as (i) an individual who is a citizen or resident of the United States; (ii) a corporation (or any other entity or arrangement treated as a corporation) created or organized under the laws of the United States, any state thereof, or the District of Columbia; (iii) an estate, the income of which is subject to U.S. federal income tax regardless of its source; or (iv) a trust if (1) its administration is subject to the primary supervision of a court within the United States and all of its substantial decisions are subject to the control of one or more "United States persons" (within the meaning of Section 7701(a)(30) of the Code), or (2) it has a valid election in effect under applicable U.S. Treasury regulations to be treated as a United States person.

This discussion is limited to U.S. Holders who hold our Common Stock as a "capital asset" within the meaning of Section 1221 of the Code (generally, property held for investment). This discussion does not address all U.S. federal income tax consequences relevant to the particular circumstances of a U.S. Holder, including the impact of the Medicare contribution tax on net investment income. In addition, it does not address consequences relevant to U.S. Holders that are subject to special rules, including, without limitation, financial institutions, insurance companies, real estate investment trusts, regulated investment companies, grantor trusts, tax-exempt organizations, brokers, dealers or traders in securities, commodities or currencies, stockholders who hold our Common Stock as part of a position in a straddle or as part of a hedging, conversion or integrated transaction for U.S. federal income tax purposes, U.S. Holders that have a

functional currency other than the U.S. dollar, or U.S. Holders who actually or constructively own 10% or more of our voting stock.

If a partnership (or other entity treated as a partnership for U.S. federal income tax purposes) is the beneficial owner of our Common Stock, the U.S. federal income tax treatment of a partner in the partnership will generally depend on the status of the partner and the activities of the partnership. Accordingly, partnerships (and other entities treated as partnerships for U.S. federal income tax purposes) holding our Common Stock and the partners in such entities should consult their own tax advisors regarding the U.S. federal income tax consequences of the proposed Reverse Stock Split to them.

In addition, the following discussion does not address the U.S. federal estate and gift tax, alternative minimum tax, or state, local and non-U.S. tax law consequences of the proposed Reverse Stock Split. Furthermore, the following discussion does not address any tax consequences of transactions effectuated before, after or at the same time as the proposed Reverse Stock Split, whether or not they are in connection with the proposed Reverse Stock Split.

Each stockholder should consult his, her or its own tax advisors concerning the particular U.S. federal tax consequences of the Reverse Stock Split, as well as the consequences arising under the laws of any other taxing jurisdiction, including any state, local or foreign income tax consequences.

The proposed Reverse Stock Split is intended to be treated as a "recapitalization" for U.S. federal income tax purposes pursuant to Section 368(a)(1)(E) of the Code. As a result, a U.S. Holder generally should not recognize gain or loss upon the proposed Reverse Stock Split for U.S. federal income tax purposes. A U.S. Holder's aggregate adjusted tax basis in the shares of our Common Stock received pursuant to the proposed Reverse Stock Split should equal the aggregate adjusted tax basis of the shares of our Common Stock exchanged therefor. The U.S. Holder's holding period in the shares of our Common Stock received pursuant to the proposed Reverse Stock Split should include the holding period in the shares of our Common Stock exchanged therefor. U.S. Treasury Regulations provide detailed rules for allocating the tax basis and holding period of shares of Common Stock surrendered in a recapitalization to shares received in the recapitalization. U.S. Holders of shares of our Common Stock acquired on different dates and at different prices should consult their tax advisors regarding the allocation of the tax basis and holding period of such shares.

A U.S. Holder that, pursuant to the proposed Reverse Stock Split, receives cash in lieu of a fractional share of our Common Stock should recognize capital gain or loss in an amount equal to the difference, if any, between the amount of cash received and the portion of the U.S. Holder's aggregate adjusted tax basis in the shares of our Common Stock surrendered that is allocated to such fractional share. Such capital gain or loss will be short term if the pre-Reverse Stock Split shares were held for one year or less at the effective time of the Reverse Stock Split and long term if held for more than one year. No gain or loss will be recognized by us as a result of the proposed Reverse Stock Split.

Payments of cash made in lieu of a fractional share of our Common Stock may, under certain circumstances, be subject to information reporting and backup withholding. To avoid backup withholding, each holder of our Common Stock that does not otherwise establish an exemption should furnish its taxpayer identification number and comply with the applicable certification procedures. Backup withholding is not an additional tax and amounts withheld will be allowed as a credit against the holder's U.S. federal income tax liability and may entitle such holder to a refund, provided the required information is timely furnished to the IRS. Holders of our Common Stock should consult their own tax advisors regarding the application of the information reporting and backup withholding rules to them.

The U.S. federal income tax discussion set forth above does not discuss all aspects of U.S. federal income taxation that may be relevant to a particular stockholder in light of such stockholder's circumstances and income tax situation. Accordingly, we urge you to consult with your own tax advisor with respect to all of the potential U.S. federal, state, local and foreign tax consequences to you of the Reverse Stock Split.

Consequences if the Reverse Split is Not Approved

In the event that the Amendment to effect the Reverse Stock Split is not approved, we intend to actively monitor the trading price of our Common Stock on The Nasdaq Capital Market and will consider

available options to resolve our non-compliance with the Nasdaq listing rules. We believe that our ability to remain listed on the Nasdaq Capital Market would be significantly and negatively affected if the Amendment to effect the Reverse Stock Split is not approved. If we are unable to achieve an increase in our stock price and our Common Stock is subsequently delisted, we could experience significant negative impacts including no longer being able to sell shares under our at-the-market program. In addition, if our Common Stock is delisted it could significantly and negatively affect our ability to obtain alternative debt or equity financing in order to support Company operations.

Required Vote of Stockholders

The vote required to approve Proposal 5 is the affirmative vote of holders of a majority in voting power of the outstanding shares of Common Stock, Tandem Preferred Stock, and Special Voting Stock entitled to vote thereon, voting together as a single class. The holders of Common Stock have the right to cast one (1) vote per share of Common Stock on this proposal. The holders of Tandem Preferred Stock have the right to cast twenty (20) votes per share of Tandem Preferred Stock on this proposal. The holder of the Special Voting Stock has the right to cast 20,000 votes per share of Special Voting Stock on this proposal. The holder of the Special Voting Stock, GP-HGM LLC, has entered into a voting agreement, providing that it will vote all shares of Special Voting Stock on Proposal 5 (the Reverse Stock Split Proposal) in the same proportion as the votes cast on Proposal 5 (the Reverse Stock Split Proposal) by the holders of Common Stock and Tandem Preferred Stock (excluding abstentions). By way of example, if holders of 40% in voting power of the outstanding shares of Common Stock and Tandem Preferred Stock, voting together as a single class, attend the meeting and, of that 40%, holders of 80% in voting power of the shares of Common Stock and Tandem Preferred Stock present vote in favor of Proposal 5, and holders of 20% in voting power of the shares of Common Stock and Tandem Preferred Stock present vote against Proposal 5, then the holder of the Special Voting Stock vote will cause 80% of the voting power of the outstanding shares of Special Voting Stock to be voted in favor of Proposal 5 and 20% of the voting power of the Special Voting Stock to be voted against Proposal 5. The Special Voting Stock and the related voting agreement mean that the Reverse Stock Split Proposal could be approved if a majority in voting power of the shares of Common Stock and Tandem Preferred Stock, voting together as a single class, voting at the Annual Meeting vote in favor of the Reverse Stock Split Proposal, even if less than a majority in voting power of the outstanding shares of Common Stock and Tandem Preferred Stock, voting together as a single class, vote in favor of the Reverse Stock Split Proposal. Because the affirmative vote of holders of a majority in voting power of the outstanding shares of Common Stock, Tandem Preferred Stock, and Special Voting Stock entitled to vote thereon, voting together as a single class, is required for this proposal, abstentions will have the same effect as votes against this proposal. Broker non-votes will not occur in connection with this proposal because brokers, banks, trustees and other nominees have discretionary voting authority to vote shares on this proposal under stock exchange rules without specific instructions from the beneficial owner of such shares.

THE BOARD OF DIRECTORS UNANIMOUSLY RECOMMENDS THAT THE STOCKHOLDERS VOTE "FOR" PROPOSAL 5 TO ADOPT THE AMENDMENT TO EFFECT THE REVERSE STOCK SPLIT AT A RATIO OF NOT LESS THAN 1-FOR-2 AND NOT GREATER THAN 1-FOR-20, WITH THE EXACT RATIO, IF APPROVED AND EFFECTED AT ALL, TO BE SET WITHIN THAT RANGE AT THE DISCRETION OF THE BOARD OF DIRECTORS AND PUBLICLY ANNOUNCED BY THE COMPANY ON OR BEFORE THE EFFECTIVENESS OF THE REVERSE STOCK SPLIT, WITHOUT FURTHER APPROVAL OR AUTHORIZATION OF OUR STOCKHOLDERS.

PROPOSAL 6 — APPROVAL OF THE ADOPTION OF THE AMENDMENT TO THE CERTIFICATE OF INCORPORATION TO INCREASE THE NUMBER OF AUTHORIZED SHARES OF PREFERRED STOCK

The Board of Directors has authorized, approved and declared advisable an amendment to the COI that increases the number of authorized shares of Preferred Stock by 20,000,000 shares. At the Annual Meeting, stockholders will be asked to approve such an amendment to effect an increase in the number of authorized shares of Preferred Stock from 20,000,000 to 40,000,000. The proposed amendment reflecting the Preferred Stock Increase is included as paragraph 3.a. of the Certificate of Amendment set forth in Annex B to this Proxy Statement. Paragraph 3.a. and paragraph 3.b. of the Certificate of Amendment are not conditioned upon one another and, in the event that Proposal 5 is approved, but Proposal 6 is not, paragraph 3.b. of the Certificate of Amendment will be implemented but not paragraph 3.a. and in the event that Proposal 6 is approved, but Proposal 5 is not, paragraph 3.a. of the Certificate of Amendment will be implemented but not paragraph 3.b.

No changes to the COI are being proposed with respect to the number of authorized shares of Common Stock. Other than the proposed increase in the number of authorized shares of Preferred Stock, the amendment is not intended to modify the rights of existing stockholders in any material respect.

The Board's objective in approving the Preferred Stock Increase Proposal is to provide the Company with additional flexibility for potential future fundraising activities.

No stockholder appraisal rights will be applicable in connection with the Preferred Stock Increase Proposal.

If the Preferred Stock Increase Proposal is approved at the Annual Meeting, the Board of Directors intends to implement the Preferred Stock Increase Proposal by filing an amendment to COI with the Secretary of State of the State of Delaware as contemplated in paragraph 3.a. of the Certificate of Amendment attached hereto as Annex B.

Potential Anti-Takeover Effects of the Increase in Authorized Preferred Stock

The implementation of an increase in number of authorized preferred stock could have an antitakeover effect. The Board of Directors can establish the rights and preferences of the terms of various series of preferred stock and such stock could be used to deter any takeover attempt. Although preferred stock could, under certain circumstances, have a potential anti-takeover effect, the proposed amendment to our COI is not in response to any effort of which we are aware to accumulate securities or obtain control of the Company. There are no plans or proposals to adopt other provisions or enter into other arrangements that may have material anti-takeover consequences.

We are currently not engaged in any negotiations or otherwise have no specific plans to use the additional authorized shares for any acquisition, merger or consolidation.

Required Vote of Stockholders

The vote required to approve Proposal 6 is the affirmative vote of (i) holders of a majority in voting power of the outstanding shares of Common Stock, Tandem Preferred Stock, and Special Voting Stock entitled to vote thereon, voting together as a single class, and (ii) if applicable, holders of a majority of the outstanding shares of Series A Preferred Stock, excluding "Affiliates" (as defined in the Series A Designation) of the Company. The holders of Common Stock have the right to cast one (1) vote per share of Common Stock on this proposal. The holder of the Special Voting Stock has the right to cast 20,000 votes per share of Special Voting Stock on this proposal. The holder of the Special Voting Stock, GP-HGM LLC, has entered into a voting agreement, providing that it will vote all shares of Special Voting Stock on Proposal 6 (the Preferred Stock Increase Proposal) in the same proportion as the votes cast on Proposal 6 (the Preferred Stock Increase Proposal) by the holders of Common Stock and Tandem Preferred Stock (excluding abstentions and, if applicable, broker non-votes). By way of example, if holders of 40% in voting power of the outstanding shares of Common Stock and Tandem Preferred Stock, voting together as a single class, attend the meeting and, of that 40%, holders of 70% in voting power of the shares of

Common Stock and Tandem Preferred Stock present vote in favor of Proposal 6, and holders of 30% in voting power of the shares of Common Stock and Tandem Preferred Stock present vote against Proposal 6, then the holder of the Special Voting Stock vote will cause 70% of the voting power of the outstanding shares of Special Voting Stock to be voted in favor of Proposal 6 and 30% of the voting power of the Special Voting Stock to be voted against Proposal 6. The Special Voting Stock and the related voting agreement mean that the Preferred Stock Increase Proposal could be approved if a majority in voting power of the shares of Common Stock and Tandem Preferred Stock, voting together as a single class, voting at the Annual Meeting vote in favor of the Preferred Stock Increase Proposal, even if less than a majority in voting power of the outstanding shares of Common Stock and Tandem Preferred Stock, voting together as a single class, vote in favor of the Preferred Stock Increase Proposal. Because the affirmative vote of (i) holders of a majority in voting power of the outstanding shares of Common Stock, Tandem Preferred Stock, and Special Voting Stock entitled to vote thereon, voting together as a single class, and (ii) if applicable, holders of a majority of the outstanding shares of Series A Preferred Stock, excluding shares held by "Affiliates" (as defined in the Series A Designation) of the Company, is required for this proposal, abstentions and broker non-votes will have the same effect as votes against this proposal.

THE BOARD OF DIRECTORS UNANIMOUSLY RECOMMENDS THAT THE STOCKHOLDERS VOTE "FOR" PROPOSAL 6 TO APPROVE THE PROPOSED AMENDMENT TO THE COI TO INCREASE THE NUMBER OF AUTHORIZED SHARES OF PREFERRED STOCK FROM 20,000,000 TO 40,000,000.

PROPOSAL 7 — APPROVAL TO ADJOURN THE ANNUAL MEETING, IF NECESSARY, TO SOLICIT ADDITIONAL PROXIES

Overview

The Adjournment Proposal, if adopted, will instruct the presiding officer of the Annual Meeting to adjourn the Annual Meeting, on one or more occasions, to a later date or dates to permit further solicitation of proxies. The Adjournment Proposal will only be presented to the Company's stockholders in the event, based on the tabulated votes, there are not sufficient votes at the time of the Annual Meeting to approve the Reverse Stock Split Proposal (Proposal 5) and the Preferred Stock Increase Proposal (Proposal 6).

Consequences if the Adjournment Proposal is Not Approved

If the Adjournment Proposal is not approved by the Company's stockholders, the presiding officer of the Annual Meeting has the power under the Bylaws of the Company to adjourn the Annual Meeting to a later date in the event, based on the tabulated votes, there are not sufficient votes at the time of the Annual Meeting to approve the Reverse Stock Split Proposal (Proposal 5) and the Preferred Stock Increase Proposal (Proposal 6). The effect of the Adjournment Proposal is to require the presiding officer to undertake this action, rather than to leave it to his or her discretion.

Required Vote of Stockholders

The vote required to approve Proposal 7 is the affirmative vote of the holders of a majority in voting power of the outstanding shares of our Common Stock and Tandem Preferred Stock, voting together as a single class, represented and entitled to vote on this proposal. Abstentions will have the effect of votes against the proposal. Broker non-votes will not occur in connection with this proposal because brokers, banks, trustees and other nominees have discretionary voting authority to vote shares on this proposal under stock exchange rules without specific instructions from the beneficial owner of such shares.

THE BOARD OF DIRECTORS UNANIMOUSLY RECOMMENDS THAT THE STOCKHOLDERS VOTE "FOR" PROPOSAL 7 TO APPROVE THE ADJOURNMENT PROPOSAL, WITHOUT FURTHER APPROVAL OR AUTHORIZATION OF OUR STOCKHOLDERS.

EXECUTIVE COMPENSATION

This section discusses the material components of the executive compensation program for Exela's executive officers who are named in the "Summary Compensation Table" below. As a "smaller reporting company" as defined in Rule 12b-2 of the Exchange Act, Exela is not required to include a Compensation Discussion and Analysis and has elected to comply with the scaled disclosure requirements applicable to smaller reporting companies. Exela's named executive officers for the fiscal year ended December 31, 2021 were as follows:

- Ronald C. Cogburn, our then-Chief Executive Officer;
- · Shrikant Sortur, our Chief Financial Officer; and
- Par S. Chadha, our Executive Chairman.

Summary Compensation Table

The following table sets forth compensation information for our named executive officers for services performed for the Company and its subsidiaries for the fiscal years ended December 31, 2021 and December 31, 2020.

Name and principal position	Year	Salary (\$)	Bonus (\$) ⁽¹⁾	Stock awards (\$) ⁽²⁾	All other compensation (\$) ⁽³⁾	Total (\$)
Ronald C. Cogburn	2021	\$422,500	\$ —	\$ —	\$	\$ 422,500
Chief Executive Officer	2020	\$411,750	\$ 325,000	\$ —	\$ —	\$ 736,750
Shrikant Sortur	2021	\$390,000	\$ 773,040	\$ 77,700	\$ —	\$ 1,240,740
Chief Financial Officer	2020	\$380,077	\$ 660,000	\$ —	\$ —	\$ 1,040,077
Par S. Chadha	2021 ⁽⁴⁾ 2020	\$561,424	\$1,622,000	\$12,847,500	\$1,080,000	\$16,110,925

⁽¹⁾ In February 2021, the Compensation Committee approved bonuses to be paid to the named executive officers other than Mr. Cogburn in respect of their services in 2021. The Compensation Committee also approved transactions bonuses for the named executive officers in respect of their work relating to the debt exchanges consummated in December 2021 and certain other transactions of significance to the Company; such bonuses will be paid during 2022.

Mr. Chadha was also granted restricted stock units having a value of \$140,000 on December 31, 2021 for his service as a non-employee director prior to his appointment as Executive Chairman. The delivery of shares subsequent to December 31, 2021 under the 2018 Stock Incentive Plan pursuant to the settlement of such restricted stock units has been rescinded and will occur in shares of stock or cash, as will be determined by the Compensation Committee in its sole discretion, as soon as practicable following the Annual Meeting. In addition, on September 14, 2021, the Company granted Mr. Chadha performance units with a market performance condition, which are notional units representing the right to receive one share of Common Stock (or the cash value of one share of Common Stock). Fifty percent of the performance units covered by the award will vest if, at any time during the period

⁽²⁾ The amounts reported in this column represent the aggregate grant date fair value of the restricted stock units and performance units granted to the named executive officers during the applicable fiscal year, calculated in accordance with FASB ASC Topic 718, disregarding for this purpose the estimate of forfeitures related to service-based vesting conditions, and do not necessarily correspond to the actual value that might be realized by the named executive officers, which depends on the market value of our Common Stock on the date when, and if, the units are settled. Grants made during the fiscal year ended December 31, 2021 to Mr. Sortur, were restricted stock units subject to time-based vesting conditions. For such time-based vesting awards, the grant date fair value was calculated by multiplying the market closing price on the date of grant (\$2.59) by the number of shares of our Common Stock subject to the restricted stock units on the grant date (30,000).

commencing September 14, 2021 and ending June 30, 2024, the volume weighted average of the reported closing price of the Company's Common Stock is \$10 per share or greater on (x) 60 consecutive trading days or (y) 90 non-consecutive trading days in any 180-day period ("Tranche 1"). In addition, the remaining 50% of the performance units will vest if, at any time during the period commencing September 14, 2021 and ending June 30, 2025, the volume weighted average of the reported closing prices of the Company's Common Stock is \$20 per share or greater on (x) 60 consecutive trading days or (y) 90 non-consecutive trading days in any 180-day period ("Tranche 2"). Any Tranche 1 and Tranche 2 units that are not earned by June 30, 2024 and June 30, 2025, respectively, will be forfeited for no consideration and will no longer be eligible to vest. The fair value of the awards as reported in the table and as accounted for in the Company's financial statements was determined to be \$1.48 and \$1.51 for Tranche 1 and Tranche 2, respectively, on the grant date by application of the Monte Carlo simulation model. On December 31, 2021, the modification date fair value of the awards was determined to be \$0.44 and \$0.47 for Tranche 1 and Tranche 2, respectively, by application of the Monte Carlo simulation model. Using the modification date fair values, the amount reported in the column for Mr. Chadha would have been nearly 1/3 of the amount reported. The grant date fair value based on the market closing price on September 14, 2021 (\$2.09) would be \$17,765,000.

For additional information, including a discussion of the assumptions used to calculate these values, please see the "— Outstanding Equity Awards at Fiscal Year End Table" below and note 16 to our consolidated financial statements included in our Original Report.

- (3) The amounts reported in this column reflect the amounts paid to Mr. Chadha for his service on the Board of Directors prior to becoming Executive Chairman in September 2014, other than base director fees. For a description of our non-employee director compensation policy, please see "— Director Remuneration" below.
- (4) On September 14, 2021, the Company appointed Par Chadha as its Executive Chairman. Mr. Chadha was not a named executive officer in the prior year and, therefore, in accordance with SEC regulations, only compensation information for the fiscal year in which he became a named executive officer is included in the Summary Compensation Table. The amount reported in the table for 2021 salary includes Mr. Chadha's prorated salary under the Letter Agreement and base director fees earned by him prior to becoming Executive Chairman in September 2021.

Narrative to Summary Compensation Table

Executive Employment Agreements

We have not entered into employment agreements with Messrs. Cogburn or Sortur. However, in March 2022, we entered into an agreement with Mr. Cogburn regarding his transition from the CEO role, and in September 2021 we entered into a letter agreement regarding Mr. Chadha's appointment as Executive Chairman. For a discussion of the severance pay and other benefits to be provided to our executive officers, including Mr. Sortur, generally in connection with a termination of employment and/or a change in control, please see "— *Potential Payments Upon Termination or Change In Control*" below. Please also refer to the discussion of Mr. Chadha's letter agreement and Mr. Cogburn's transition agreement immediately following. Note, the Summary Compensation Table does not include any amounts payable to Mr. Cogburn pursuant to his transition agreement.

Letter Agreement with Mr. Chadha

In connection with Mr. Chadha's appointment as Executive Chairman in September 2021, the Company entered into a letter agreement with Mr. Chadha, which provides for a term expiring on December 31, 2023. While employed, Mr. Chadha will be paid a base salary at an annual rate of \$1 million. During the term, Mr. Chadha is also eligible to earn an annual bonus equal to up to 200% of his base salary (pro-rated for 2021), subject to the achievement of applicable performance objectives, payable no later than March 15th of the year following the calendar year to which the bonus relates, and subject to his continued employment with the Company through the last day of the calendar year to which the bonus relates. Mr. Chadha's annual bonus may be payable in cash, common stock of the Company or a mix of cash and common stock. If Mr. Chadha's employment is terminated at any time by the Company without "cause" (as defined in the agreement), he will remain eligible to receive a non pro-rated bonus for the year in which

such qualifying termination occurs, determined based on actual performance. The agreement also subjects Mr. Chadha to an indefinite confidentiality provision and covenant not to solicit the Company's employees or customers during the term of his employment. As Executive Chairman, Mr. Chadha will no longer be eligible to earn any cash fees under the Company's non-employee director compensation policy, but remained eligible to earn the equity award he would have received as non-employee director in respect of service during 2021.

Upon his appointment, Mr. Chadha also received 8,500,000 "performance units", which are notional units representing the right to receive one share of common stock of the Company (or the cash value of one share of common stock) which may be earned upon the achievement of the performance metrics described below. The acquisition of the performance units was unanimously approved by the Board of Directors of the Company other than Mr. Chadha, who recused himself from the discussion, including each of the independent directors. Until the approval of the stockholders of the Company regarding an increase to the number of shares authorized for issuance under its 2018 Stock Incentive Plan in accordance with NASDAQ Listing Rule 5635(a), the agreement provides that Mr. Chadha's performance units would be settled in cash, and following such shareholder approval, at the election of the Compensation Committee of the Company, may be settled in cash or in shares of common stock of the Company. Mr. Chadha is also entitled to dividend equivalents in respect of any dividends paid, which will be subject to the same vesting and settlement terms as the performance units to which they relate.

Mr. Chadha will vest in one-half of the performance units (the "Tranche 1 PSUs") if at any time following the appointment date and prior to June 30, 2024, the volume weighted average of the reported closing prices of the Company's common stock is \$10 per share of common stock or greater on (x) sixty (60) consecutive trading days or (y) ninety (90) non-consecutive trading days in any period of one hundred and eighty (180) days. In addition, Mr. Chadha will vest in the remaining one-half of the performance units (the "Tranche 2 PSUs") if at any time following the appointment date and prior to June 30, 2025, the volume weighted average of the reported closing prices of the Company's common stock is \$20 per share of common stock or greater on (x) sixty (60) consecutive trading days or (y) ninety (90) non-consecutive trading days in any period of one hundred and eighty (180) days. Mr. Chadha will remain eligible to earn his performance units so long as he remains employed with the Company as Executive Chairman through December 31, 2023 and following such date he remains engaged with the Company in any capacity, including as a non-employee director. Any Tranche 1 PSUs and Tranche 2 PSUs that are not earned by June 30, 2024 and June 30, 2025, respectively, will be forfeited for no consideration and will no longer be eligible to vest.

Mr. Chadha's performance units will remain eligible to vest based on the stock price criteria above if his employment is terminated by the Company without "cause" prior to December 31, 2023, or his employment is terminated due to death or disability, in which case the requirement of continued service will be deemed met. In addition, if a "change in control" (as defined in the Equity Plan) occurs prior to the applicable expiration date, if the performance units are assumed by the acquiror, the units will remain outstanding and eligible to vest based solely on Mr. Chadha's continued service to the Company. If, in connection with such change in control, the performance units are not assumed by an acquiror, a number of performance units will vest based on the per share price paid in the transaction, with 0% vesting if the per share price is equal to or less than \$2.00 per share, and 100% of the Tranche 1 PSUs vesting if the per share price is equal to or greater than \$10 and 100% of the Tranche 2 PSUs vesting if the per share price is equal to or greater than \$20, and a number of Tranche 1 PSUs and Tranche 2 PSUs vesting determined based on a straight line interpolation if the share price is between \$2.00 and \$10.00 or \$20.00, respectively. In addition, if there is a change in control that is principally negotiated and approved by, and recommended to the Company's shareholders by a special committee of independent directors which committee does not include Mr. Chadha, and neither Mr. Chadha or any of its affiliates is directly or indirectly an equity holder of the acquiring Company, and the Tranche 1 PSUs are not assumed by an acquiror in connection with such transaction, all of his then unvested Tranche 1 PSUs will vest, and the Tranche 2 PSUs would be eligible for the pro rata vesting described above.

Transition Agreement with Mr. Cogburn

The Company and Mr. Cogburn have entered into a transition agreement dated March 31, 2022, pursuant to which Mr. Cogburn has transitioned his role, and which provides for his entry into a consulting

agreement whereby he will be providing consulting services as may be reasonably requested by the Company from time to time through April 30, 2023. In consideration for these services among other things, Mr. Cogburn will be entitled to: (i) a cash severance payment of \$565,000.00, less all applicable withholdings and deductions payable within five business days, (ii) consulting fees to be paid in two installments of \$562,500.00 on the date that is six and twelve months following April 30, 2022 and (iii) reimbursement for certain insurance expenses for up to 24 months following Mr. Cogburn's last date of employment. The transition agreement also provides that Mr. Cogburn will not be deemed to have experienced a termination of service with respect to (and will continue to vest in) his outstanding stock options until such time as he ceases to serve as a member of the Board and the expiration date of such options will be extended until the earlier to occur of (x) two years following his last date of service on the Board, and (y) the original expiration date of such options. Following May 15, 2022, Mr. Cogburn will receive compensation materially consistent with the Company's previously disclosed director compensation policy for nonemployees (except that Mr. Cogburn will not be entitled to the initial equity grant that is provided to newly appointed nonemployee directors and his remuneration for 2022 will be pro-rated based on the number of days remaining in the year).

Short-Term Incentives

The Company has adopted the Executive Officer Annual Bonus Plan. The plan first became effective November 6, 2019 and provides for potential awards of up to 100% of a participant's base salary based on attainment of performance goals tied to Company performance and payable in the calendar year following the year in which performance is measured. With respect to our 2020 or 2021 fiscal years, none of our named executive officers received such a performance-based bonus under the Annual Bonus Plan.

In February 2022, the Compensation Committee approved bonuses of \$700,000 and \$312,000 to Messrs. Chadha and Sortur based on their performance during 2021. In addition, the Compensation Committee approved transaction bonuses of \$922,000 and \$461,040 for each of Messrs. Chadha and Sortur for their work on the debt exchange transactions that closed in December 2021 as well as certain other strategic initiatives on behalf of the Company. All of such bonus payments will be paid later in 2022.

Stock Plans, Health and Welfare Plans, and Retirement Plans

2018 Stock Incentive Plan

The Company currently maintains the 2018 Stock Incentive Plan, which was approved by our Board of Directors on December 19, 2017 and subsequently approved by a majority of our stockholders by written consent on December 20, 2017. The 2018 Stock Incentive Plan became effective on January 17, 2018, and there were originally 2,774,588 shares of our Common Stock reserved for issuance under our 2018 Stock Incentive Plan. On December 31, 2021, the shareholders of the Company approved our Amended and Restated 2018 Stock Incentive Plan, increasing the number of shares of Common Stock reserved for issuance from an original 2,774,588 shares to 17,848,076.

The 2018 Plan is administered by the Compensation Committee of our Board of Directors. Under the 2018 Plan, the Company is authorized to issue shares of our Common Stock to eligible participants in the form of stock options, restricted stock awards, restricted stock units, stock appreciation rights, performance awards and other awards that may be settled in or based on our Common Stock. During 2021, the Company issued to Mr. Chadha the performance units described above in "— Narrative to Summary Compensation Table — *Letter Agreement with Par Chadha*." In February 2021, the Company also issued to Mr. Sortur 30,000 restricted stock units, and on December 31, 2021, the Company issued restricted stock units to its directors, including 159,091 restricted stock units to Mr. Chadha (the settlement of any such director's units has been rescinded, as further discussed above).

Health and Welfare Plans

Our named executive officers are eligible to participate in our employee benefits plans, including our medical, dental, vision, life, disability, health and dependent care flexible spending accounts and accidental death and dismemberment benefit plans, in each case on the same basis as all of our other employees.

Retirement Plan

We sponsor a retirement plan intended to qualify for favorable tax treatment under Section 401(a) of the Internal Revenue Code of 1986, as amended, or the Code, containing a cash or deferred feature that is intended to meet the requirements of Section 401(k) of the Code. Employees who meet the eligibility requirements may make pre-tax contributions to the plan from their eligible earnings up to the statutorily prescribed annual limit on pre-tax contributions under the Code. Participants who are 50 years of age or older may contribute additional amounts based on the statutory limits for catch-up contributions. All employee and employer contributions are allocated to each participant's individual account and are then invested in selected investment alternatives according to the participant's directions. Pre-tax contributions by participants and contributions that we may make to the plan and the income earned on those contributions are generally not taxable to participants until withdrawn, and all contributions are generally deductible by us when made. Participant contributions are held in trust as required by law. No minimum benefit is provided under the plan. An employee is 100% vested in his or her pre-tax deferrals when contributed and any employer contributions vest ratably over four years. The plan provides for a discretionary employer matching contribution; however, we currently do not make any matching contributions to the plan and did not make any matching contributions with respect to the 2021 plan year.

Other Compensation Policies and Practices

Insider Trading Policy

Our Insider Trading Policy provides that employees, including our executive officers and the members of our Board of Directors, are prohibited from engaging in transactions in our securities if such employee possesses material, non-public information about the Company. In addition, certain persons covered by our Insider Trading Policy must advise our General Counsel before effectuating any transaction in our securities.

Stock Ownership Guidelines

On December 19, 2017, our Board of Directors adopted Stock Ownership Guidelines for our nonemployee directors, Chief Executive Officer, Chief Financial Officer and our other executive officers who report directly to our Chief Executive Officer, which we refer to here as covered persons. Our Stock Ownership Guidelines provide that within five years after first becoming subject to the guidelines, each covered person should own shares of our Common Stock with a specified fair market value, which is three times the annual retainer fee in the case of non-employee directors, six times annual base salary in the case of our Chief Executive Officer, three times annual base salary in the case of our Chief Financial Officer and one and one-half times annual base salary in the case of all other covered persons. Covered persons must retain their equity until their required ownership amount is met; provided that each covered person is at all times permitted to sell a portion of the shares of our Common Stock underlying his or her equity-based awards to the extent necessary to satisfy any withholding taxes due in connection with such awards. Included in a covered person's ownership amount for purposes of the Stock Ownership Guidelines are (i) one half of the fair market value of the shares of our Common Stock underlying vested stock options (to the extent the fair market value exceeds the applicable exercise price); and (ii) one half of the shares of our Common Stock subject to all vested and deferred restricted stock units. Shares of our Common Stock underlying unvested equity awards are not counted towards determining a covered person's stock ownership.

Outstanding Equity Awards at Fiscal Year End

The following table contains information regarding outstanding equity awards of Exela held by our named executive officers as of December 31, 2021.

	Number of securities underlying unexercised options (#) exercisable	Equity incentive plan awards: Number of securities underlying unexercised unearned options (#)	Option exercise price (\$)	Option expiration date	Number of shares or units of stock that have not vested (#) ⁽³⁾	Market value of shares of units of stock that have not vested (\$) ⁽⁴⁾	Equity incentive plan awards: Number of unearned shares, units or other rights that have not vested (#) ⁽³⁾	Equity incentive plan awards: Market or payout value of unearned shares, units or other rights that have not vested (\$) ⁽⁴⁾
Ronald Cogburn	14,800	$22,200^{(1)}$	17.94	8/31/28	_	_	_	_
	14,800	$22,200^{(2)}$	3.90	8/26/29	_	_	_	_
Shrikant Sortur	10,240	$15,360^{(1)}$	17.94	8/31/28	30,000	\$ 26,400	_	_
	10,240	$15,360^{(2)}$	3.90	8/26/29	_		_	_
Par Chadha	_	_	_	_	159,091	\$140,000	8,500,000	\$7,480,000

⁽¹⁾ The unvested stock options will vest and become exercisable on August 31, 2022, subject to continued employment or service with us through such date.

Potential Payments Upon Termination or Change in Control

The following summaries describe the potential payments and benefits that we would provide to our named executive officers who do not have employment agreements or transition agreements with us in connection with a termination of employment and/or a change in control, assuming the applicable triggering event occurred on December 31, 2021.

For a description of the severance payments and benefits made available to each of Messrs. Chadha and Cogburn in connection with his termination of employment, please see "— Narrative to Summary Compensation Table — *Letter Agreement with Par Chadha*" and "— Narrative to Summary Compensation Table — *Transition Agreement with Ron Cogburn*" above.

Severance Benefits

Although we have not entered into a written agreement providing Mr. Sortur severance benefits, upon a termination of his employment by us without cause, Mr. Sortur would be eligible for severance benefits pursuant to our current severance policy equal to continued payment of his base salary for a period of three weeks for each year of service, up to a maximum of 16 weeks. Our severance policy may be amended or terminated at any time in our sole discretion.

⁽²⁾ The unvested stock options will vest and become exercisable on August 31, 2023, subject to continued employment or service with us through such date.

⁽³⁾ The Company issued 30,000 and 159,091 restricted stock units to Messrs. Sortur and Chadha, respectively during 2021. Each of those restricted stock units vested during the first quarter of 2022 and were net settled for tax purposes. As described above, the Company also issued 8,500,000 performance units to Mr. Chadha that have not vested. For a description of the vesting conditions for Mr. Chadha's performance units please see "— Narrative to Summary Compensation Table — Letter Agreement with Par Chadha' above.

⁽⁴⁾ Based on \$0.88 closing share price of Common Stock on December 31, 2021.

Vesting and Settlement of Outstanding Equity Awards

Our named executive officers hold vested and unvested stock options granted pursuant to our 2018 Plan. The 2018 Plan provides that in the event of a significant "corporate event," as defined therein, each outstanding award will be treated as the administrator determines. In addition, unless otherwise provided in an award agreement, with respect to each outstanding equity award under the 2018 Plan that is assumed or substituted in connection with a change in control, the vesting, payment, purchase or distribution of such award may not be accelerated by reason of the change in control for any award holder unless the award holder experiences an involuntary termination as a result of the change in control. For these purposes, an award holder will be deemed to experience an involuntary termination as a result of a change in control if the award holder experiences a termination other than for cause, or otherwise experiences a termination under circumstances which entitle the award holder to mandatory severance payment(s) pursuant to applicable law.

EXECUTIVE OFFICERS

The following table sets forth the name, age, and position of each of our executive officers as of May 23, 2022:

Name	Age	Positions Held
Shrikant Sortur	49	Chief Financial Officer
Suresh Yannamani	57	President
Mark D. Fairchild	62	President, Exela Smart Office
Srini Murali	49	President, Americas and APAC
Vitalie Robu	50	President, EMEA
Par Chadha*	67	Executive Chairman

^{*} Biographical information about Mr. Chadha is provided above in the section entitled "*Proposal No. 1 — Election of Directors.*"

Shrikant Sortur is our Chief Financial Officer and served as Executive Vice President, Global Finance from the Novitex Business Combination in 2017 until May 15, 2020. Mr. Sortur served as Senior Vice President, Global Finance of SourceHOV from 2016 until the closing of the Novitex Business Combination. He was responsible for SourceHOV's finance and accounting groups and led financial operations, activities, plans and budgets. Mr. Sortur's career spans more than 19 years of varied experience in financial management, accounting, reporting, and loan operations. Mr. Sortur served in other management roles in predecessor companies to SourceHOV from 2002 until the closing of the Novitex Business Combination. Mr. Sortur also acted as Vice President of Finance of SourceHOV from June 2015 to May 2016. Mr. Sortur acted as Director of Financial Planning and Analysis, TPS from January 2014 to June 2015. Prior to this role, Mr. Sortur was the Director of Financial Planning and Analysis, North America Operations from January 2012 to December 2013. Mr. Sortur acted as Controller for HOV Global from January 2009 to December 2011. Mr. Sortur was a Senior Accounting Manager for HOV Services, LLC / Lason, Inc. from May 2004 to December 2008 and worked for the SourceHOV group as a Manager, Finance & Accounts for Lason India Ltd. from December 2002 to May 2014. From March 1999 to December 2002, Mr. Sortur served as General Manager, Finance at SRM Technologies, a business solutions and technology provider specializing in software design and development, systems integration, web services, enterprise mobilization, and embedded solutions development. From June 1997 to February 1999, Mr. Sortur served as Junior Manager, Finance and Accounting for Steel Authority of India, a large state-owned steel making company based in New Delhi, India. Mr. Sortur graduated from Osmania University with a bachelor's degree in accounting and is a Certified Public Accountant (CPA), Chartered Accountant (CA), and Certified Management Accountant (CMA).

Suresh Yannamani is our President and served as President, Americas of SourceHOV from 2011 until the closing of the Novitex Business Combination, and has been a part of companies that were predecessors to SourceHOV from 1997 until the closing of the Novitex Business Combination. Mr. Yannamani oversees sales and operations and plays a large part in scaling the transaction processing solutions practice and enterprise solution strategy for healthcare, financial services and commercial industries. Mr. Yannamani was also President of HOV Services, LLC from 2007 to 2011, serving customers in the healthcare, financial services, insurance and commercial industries. Mr. Yannamani was the Executive Vice President of BPO services for Lason from 1997 to 2007 prior to its acquisition by HOV Services, LLC. Mr. Yannamani also served in management roles at IBM from 1995 to 1997, managing the design, development, and implementation of financial management information systems for the public sector and worked for Coopers & Lybrand as a consultant in public audits from 1992 to 1994. Mr. Yannamani has a bachelor's degree in Chemistry from the University of London and holds an MBA from Eastern Michigan University.

Mark D. Fairchild is our President, Exela SmartOffice and served as President of Exela Enterprise Solutions from the Novitex Business Combination until January 2019 and, prior to that served as President, Europe, of SourceHOV from the merger of BancTec and SourceHOV in 2014, having served in management roles at BancTec since 1985. With more than 30 years of executive experience in the financial services industry, Mr. Fairchild specializes in global account management, transaction processing services, software solutions

and hardware technology products. In 2005, Mr. Fairchild was appointed Chief Technology Officer of BancTec and was responsible for the company's software and hardware products, manufacturing and internal IT services until 2014. Prior to this role, Mr. Fairchild acted as Vice President for International Operations of BancTec from 2001 to 2005 and VP of European Operations from 1998 to 2001. In his role as International Systems Director from 1991 to 1998, Mr. Fairchild led the European software teams, implementing payment platforms throughout the region. As Director of Engineering of BancTec from 1989 to 1991, Mr. Fairchild led the research and development team that introduced a new high-speed digital image processing system that formed the base of BancTec's ImageFIRST product portfolio. Mr. Fairchild joined BancTec as a Project Manager, a position he held from 1985 to 1986. He began his career as a software developer at British Aerospace, where he worked from 1981 to 1985. Mr. Fairchild graduated with honors from Manchester University with a bachelor's degree in aeronautical engineering and holds an MBA from London Business School.

Srini Murali is our President, Americas and APAC and served as Chief Operating Officer, Americas and APAC from the Novitex Business Combination until January 2019. He is responsible for all sales, operations and business strategy functions across the Americas and Asia Pacific. Prior to the Novitex Business Combination, Mr. Murali served as Senior Vice President, Operations for the Americas and APAC regions for SourceHOV, creating global operating strategies, developing client relationships, and overseeing compliance. Mr. Murali has been a part of predecessor companies to SourceHOV since 1993. During his tenure, Mr. Murali has held analysis, product development, IT, and operational roles. In 2010, Mr. Murali took on a broader scope of responsibility as SourceHOV's Senior Vice President of Global Operations and IT. Mr. Murali has served in executive-level leadership roles at companies that preceded SourceHOV since 2007, when he was appointed Vice President of IT and Technology. Prior to these management roles, Mr. Murali served as Director of Information Technology for Lason from 2002 to 2007, and as an Application Development Manager for Lason from 1998 to 2002. Before joining Lason, Mr. Murali worked as a Systems Engineer for Vetri Systems from 1996 to 1998. Mr. Murali graduated with a bachelor's degree in mathematics and statistics from Loyola College, Chennai, and earned an MBA from Davenport University, Michigan.

Vitalie Robu is our President, EMEA and served as Chief Operating Officer, EMEA from the Novitex Business Combination until January 2019. Mr. Robu is responsible for all sales, operations and business strategy functions across Europe, the Middle East and Africa. Mr. Robu specializes in transaction processing services, technology products, and software solutions, and has over 20 years of international management experience in the private and public sectors. Prior to the Novitex Business Combination, he served as Senior Vice President, Operations for the European region of SourceHOV from 2014. From 2010 to 2014, Mr. Robu held the position of President and Executive Director of DataForce UK, a business process outsourcing and software provider that was part of SourceHOV. Prior to joining the SourceHOV group, Mr. Robu served as Manager of Investment and Insurance Products for Citibank EMEA in London from 2007 to 2010. Mr. Robu has degrees in International Relations from the National School for Political Studies, Bucharest and Physics from the State University of Moloves, and earned an MBA from IMD — International Institute for Management Development, Lausanne.

OWNERSHIP OF EQUITY SECURITIES

Principal Holders of Common Stock

Based upon public filings and other information available to the Company, as of May 23, 2022, the Company is not aware of any person who may be deemed to be a beneficial owner of 5% or more of the outstanding shares of Common Stock because they possessed or shared voting or investment power with respect to the shares of Common Stock.

Common Stock Ownership by Directors and Executive Officers

The following table presents the number of shares of Common Stock beneficially owned by the directors, the named executive officers and all directors, named executive officers and executive officers as a group as of the Record Date. Individuals have sole voting and dispositive power over the stock unless otherwise indicated in the footnotes.

Name of Individual	Ownership ⁽¹⁾	Percent of Class ⁽¹⁾
Par S. Chadha ⁽²⁾⁽¹²⁾	12,027,985	2.6%
Sharon Chadha ⁽³⁾⁽¹²⁾	12,027,985	2.6%
James G. Reynolds ⁽⁴⁾	1,180,477	*
Martin P. Akins ⁽⁵⁾⁽¹²⁾	241,002	*
Marc A. Beilinson ⁽⁶⁾⁽¹²⁾	225,438	*
John H. Rexford ⁽⁷⁾⁽¹²⁾	213,558	*
J. Coley Clark ⁽⁸⁾⁽¹²⁾	204,713	*
William L. Transier ⁽⁹⁾	164,215	*
Ronald C. Cogburn ⁽¹⁰⁾	155,746	*
Shrikant Sortur ⁽¹¹⁾	116,973	*
All directors, named executive officers and other executive officers as a group (14 persons)	15,125,754	3.3%

^{*} Represents holdings of less than one percent.

- (1) Percent of class refers to percentage of class beneficially owned as the term "beneficial ownership" is defined in Rule 13d-3 under the Securities Exchange Act of 1934 and is based upon the 441,965,652 shares of Common Stock outstanding as of the Record Date. Shares of our Common Stock issuable upon exercise of options, warrants, vesting of restricted stock units or other rights or the conversion of other convertible securities beneficially owned that are exercisable or convertible within 60 days are deemed outstanding for the purpose of computing the percentage ownership of the person holding such securities and rights and all executive officers and directors as a group. For purposes of this table, Series A Perpetual Convertible Preferred Stock ("Series A Preferred Stock") converting at a rate of 0.495 per share and 6.00% Series B Cumulative Convertible Perpetual Preferred Stock ("Series B Preferred Stock") converting at a rate of 20.307 per share as of the Record Date and held by the applicable holder are reported on an as converted to Common Stock basis.
- (2) Mr. Chadha individually owns 93,912 shares. Mr. Chadha is a member of HGM or its affiliates and may be deemed to beneficially own the shares of Common Stock, Series A Preferred Stock and Series B Preferred Stock beneficially owned by HandsOn Global Management, LLC and its affiliates, including Adesi 234 LLC, HandsOn 3, LLC, HOF 2 LLC, and HOVS LLC (collectively, "HGM") under Rule 13d-3. By virtue of his control of HGM, Mr. Chadha, may be deemed to beneficially own, and the table above reflects, shares of Common Stock attributable to HGM, including 38 shares of Common Stock, shares of Common Stock issuable upon conversion of 1,412,897 shares of the Series A Preferred Stock and 535,262 shares of the Series B Preferred Stock held by HGM. In addition, Mr. Chadha may also be deemed to beneficially own the shares beneficially owned by Mrs. Chadha, which shares are also included in his total in the table above.

- (3) Mrs. Chadha individually owns 27,743 shares of Common Stock and is eligible to receive 30,303 shares upon vesting RSUs at the next annual meeting. Her shares may be deemed to be included in the numbers of shares attributed to Mr. Chadha due to their marriage (and have been included in his total above), and due to their marriage, Mrs. Chadha may be deemed to beneficially own the shares controlled by him, thus she reports the same number of shares as Mr. Chadha without duplication in the total.
- (4) Mr. Reynolds is affiliated with HGM or its affiliates. Mr. Reynolds disclaims beneficial ownership of shares of Common Stock that are owned by HGM or its affiliates. Shares reported include shares issuable upon conversion of 114,770 shares of Series A Preferred Stock and 37,500 shares of Series B Preferred Stock. Except for 17,612 shares of common stock owned individually by Mr. Reynolds and vested options to purchase 29,600 shares of common stock, shares are held by SoNino LLC, which Mr. Reynolds controls.
- (5) Shares reported include shares issuable upon conversion of 1,270 shares of Series B Preferred Stock and 13,228 shares Mr. Akins is eligible to receive upon vesting RSUs at the next annual meeting.
- (6) Shares reported include shares issuable upon conversion of 1,425 shares of Series B Preferred Stock.
- (7) Shares reported include shares issuable upon conversion of 3,234 shares of Series B Preferred Stock.
- (8) Shares reported include shares issuable upon conversion of 1,131 shares of Series B Preferred Stock.
- (9) Shares reported include shares issuable upon conversion of 2,000 shares of Series B Preferred Stock. Shares reported were purchased through T2 Interests, Ltd., a limited partnership of which Mr. Transier and his spouse are the sole limited partners and of which T2 GP, Inc., an entity wholly owned by them, is the sole general partner.
- (10) Mr. Cogburn may be deemed to be affiliated with HGM or its affiliates. Mr. Cogburn disclaims beneficial ownership of shares of Common Stock that are owned by HGM or its affiliates. Shares reported include vested options to purchase 29,600 shares of common stock and shares issuable upon conversion of 10,494 shares of Series A Preferred Stock and 3,847 shares of Series B Preferred Stock.
- (11) Shares reported include vested options to purchase 20,480 shares of common stock and shares issuable upon conversion of 393 shares of Series A Preferred Stock and 1,366 shares of Series B Preferred Stock.
- (12) Includes shares of Common Stock that have been rescinded subsequent to the record date.

Series A Preferred Stock

The following table presents the number of shares of Series A Preferred Stock beneficially owned by the directors, the named executive officers and all directors, named executive officers and executive officers as a group as of May 23, 2022. Individuals have sole voting and dispositive power over the stock unless otherwise indicated in the footnotes.

Name of Individual	Ownership ⁽¹⁾	Class ⁽¹⁾
Par S. Chadha ⁽²⁾	1,412,897	50.9%
Sharon Chadha ⁽²⁾	1,412,897	50.9%
James G. Reynolds ⁽³⁾	114,770	4.1%
Martin P. Akins	_	_
Marc A. Beilinson	_	_
John H. Rexford	_	_
J. Coley Clark	_	_
William L. Transier	_	_
Ronald C. Cogburn ⁽⁴⁾	10,494	*
Shrikant Sortur	393	*
All directors, named executive officers and other executive officers as a group (14 persons)	1,559,795	56.1%

- (2) Includes 1,412,897 shares owned by HGM.
- (3) Mr. Reynolds is affiliated with HGM or its affiliates. Mr. Reynolds disclaims beneficial ownership of shares of Common Stock that are owned by HGM or its affiliates.
- (4) Mr. Cogburn may be deemed to be affiliated with HGM or its affiliates. Mr. Cogburn disclaims beneficial ownership of shares of Common Stock that are owned by HGM or its affiliates.

Series B Preferred Stock and Tandem Preferred Stock

The following table presents the number of shares of Series B Preferred Stock and Tandem Preferred Stock beneficially owned by the directors, the named executive officers and all directors, named executive officers and executive officers as a group as of May 23, 2022. Individuals have sole voting and dispositive power over the stock unless otherwise indicated in the footnotes.

Name of Individual	Ownership ⁽¹⁾	Class (1)
Par S. Chadha ⁽²⁾	550,340	18.2%
Sharon Chadha ⁽²⁾	550,340	18.2%
James G. Reynolds ⁽³⁾	37,500	1.2%
Martin P. Akins	1,270	*
Marc A. Beilinson	1,425	*
John H. Rexford	3,234	*
J. Coley Clark	1,131	*
William L. Transier	2,000	*
Ronald C. Cogburn ⁽⁴⁾	3,847	*
Shrikant Sortur	1,366	*
All directors, named executive officers and other executive officers as a group (14 persons)	616,432	20.3%

^{*} Represents holdings of less than one percent.

- (2) Includes 535,262 shares owned by HGM.
- (3) Mr. Reynolds is affiliated with HGM or its affiliates. Mr. Reynolds disclaims beneficial ownership of shares of Common Stock that are owned by HGM or its affiliates.
- (4) Mr. Cogburn may be deemed to be affiliated with HGM or its affiliates. Mr. Cogburn disclaims beneficial ownership of shares of Common Stock that are owned by HGM or its affiliates.

^{*} Represents holdings of less than one percent.

⁽¹⁾ Percent of class refers to percentage of class beneficially owned as the term "beneficial ownership" is defined in Rule 13d-3 under the Exchange Act and is based upon the 2,778,111 shares of Series A Preferred Stock outstanding as of the Record Date.

⁽¹⁾ Percent of class refers to percentage of class beneficially owned as the term "beneficial ownership" is defined in Rule 13d-3 under the Exchange Act and is based upon the 3,029,900 shares of Series B Preferred Stock outstanding as of the Record Date.

CERTAIN RELATIONSHIPS AND RELATED TRANSACTIONS

We have adopted a written policy requiring that any related person transaction that would require disclosure under Item 404(a) of Regulation S-K under the Exchange Act be reviewed and approved by our Audit Committee or, if the Audit Committee is not able to review the transaction for any reason, the chairman of the Audit Committee. Compensation matters regarding our executive officers or directors are reviewed and approved by our Compensation Committee. All relevant factors with respect to a proposed related person transaction will be considered, and such a transaction will only be approved if it is in our and our stockholders' best interests. Related persons include our major stockholders and directors and officers, as well as immediate family members of directors and officers.

Since January 1, 2020, Exela participated in the following transactions with related persons that are required to be reported under the SEC's rules:

Registration Rights Agreement

The Company and certain stockholders, including certain entities affiliated with each of HGM and Apollo, entered into an Amended and Restated Registration Rights Agreement, which was subsequently amended on April 10, 2018 (the "Registration Rights Agreement"). Under the Registration Rights Agreement, certain stockholders, including affiliates of HGM, and their permitted transferees are entitled to certain registration rights described in the Registration Rights Agreement. Among other things, pursuant to the Registration Rights Agreement, affiliates of HGM are entitled to participate in five demand registrations, and also have certain "piggyback" registration rights with respect to registration statements filed subsequent to the Novitex Business Combination. Under the Registration Rights Agreement, we will bear certain expenses incurred in connection with the filing of any such registration statements.

Relationship with HGM and its Affiliates

As of May 23, 2022, HGM beneficially owned approximately 2.6% of the Company's common stock on an as-converted basis. For additional information on HGM's beneficial ownership see the information provided for Mr. Chadha in "Ownership of Equity Securities." Messrs. Chadha and Reynolds are each affiliated with HGM. Mr. Chadha and formerly Mr. Reynolds received compensation from Exela as executive officers of Exela. See "Executive Compensation" above and "CFO Transition" below. Mrs. Chadha, by virtue of her relationship to Mr. Chadha, may also be deemed to be affiliated with HGM. As described under "Executive Chairman Agreement" below, Mr. Chadha and the Company have entered into an agreement regarding his services to the Company.

The Company incurred reimbursable travel expenses to HOVS LLC and HandsOn Fund 4 I, LLC (affiliates of HGM) of less than \$0.1 million for the year ended December 31, 2021 and less than \$0.1 million for the three months ended March 31, 2022.

Pursuant to a master agreement dated January 1, 2015 between Rule 14, LLC and a subsidiary of the Company, the Company incurs marketing fees to Rule 14, LLC, a portfolio company of HGM. Similarly, the Company is party to 10 master agreements with entities affiliated with HGM's managed funds, each of which were entered into during 2015 and 2016. Each master agreement provides the Company with use of certain technology and includes a reseller arrangement pursuant to which the Company is entitled to sell these services to third parties. Any revenue earned by the Company in such third-party sale is shared 75%/25% with each of HGM's venture affiliates in favor of the Company. The brands Zuma, Athena, Peri, BancMate, Spring, Jet, Teletype, CourtQ and Rewardio are represented by these arrangements. The Company has the license to use and resell such brands, as described therein. The Company incurred fees relating to these agreements of \$5.7 million for the year ended December 31, 2021 and \$1.4 million for the three months ended March 31, 2022.

Certain operating companies lease their operating facilities from HOV RE, LLC and HOV Services Limited, which are affiliates under common control with HGM. The rental expense for these operating leases was \$0.2 million for the year ended December 31, 2021 and was less than \$0.1 million for the three months ended March 31, 2022. In addition, HOV Services, Ltd. provides the Company data capture

and technology services. The expense recognized for these services was approximately \$1.3 million for the year ended December 31, 2021 and approximately \$0.3 million for the three months ended March 31, 2022.

Executive Chairman Agreement

On September 16, 2021, in connection with Mr. Chadha's appointment as Executive Chairman, the Company entered into a letter agreement with Mr. Chadha, which provides for a term expiring on December 31, 2023. The terms of Mr. Chadha's agreement are described above in "— Narrative to Summary Compensation Table — *Letter Agreement with Par Chadha*."

CEO Transition

On March 31, 2022, the Company and Mr. Cogburn entered into a transition agreement, pursuant to which Mr. Cogburn has transitioned his role as Chief Executive Officer of the Company, and which provides for his entry into a consulting agreement with the Company through April 30, 2023. For a description of the material terms of the separation agreement entered into with Mr. Cogburn in connection with his transition, please see — "Narrative to Summary Compensation Table — *Transition Agreement with Mr. Cogburn*" above.

CFO Transition

As previously reported in our Current Report on Form 8-K filed with the SEC on May 21, 2020, on May 15, 2020, Mr. Reynolds resigned as the Company's Chief Financial Officer, and remains a non-employee member of our Board of Directors. For a description of the material terms of the separation agreement entered into with Mr. Reynolds in connection with his departure, see our Current Report on Form 8-K filed with the SEC on May 21, 2020.

Consulting Agreement

The Company receives services from Oakana Holdings, Inc. The Company and Oakana Holdings, Inc. are related through a family relationship between Mr. and Mrs. Chadha and the president of Oakana Holdings, Inc. The expense recognized for these services was approximately \$0.2 million for the year ended December 31, 2021, and the expense recognized for these services was less than \$0.1 million for the three months ended March 31, 2022.

Subscription Agreements

During November 2021 and December 2021, the Company entered into separate subscription agreements with five of its directors. Pursuant to these subscription agreements, the Company issued and sold 62,500, 158,730, 63,492, 79,365 and 39,682 shares of Common Stock of the Company to Sharon Chadha, Par Chadha, Martin Akins, J. Coley Clark and John Rexford, respectively, for a purchase price of \$0.1 million, \$0.2 million, less than \$0.1 million, \$0.1 million and less than \$0.1 million, respectively.

Director Nomination Agreement

At the closing of the Novitex Business Combination, the Company entered into Director Nomination Agreements with each of Novitex Parent, L.P., an Apollo affiliate, and certain affiliates of HGM, including HOVS LLC and HandsOn Fund 4 I, LLC, which remained in effect for so long as the applicable Nominating Stockholder (or its affiliates) beneficially owned at least 5% of the then outstanding shares of our Common Stock (without giving effect to the exercise of any outstanding warrants to purchase our Common Stock). As of the date hereof neither Novitex Parent, L.P. nor the HGM Group beneficially owned at least 5% of the then outstanding shares of our Common Stock, and accordingly each, ceased being a Nominating Stockholder, which resulted in the Director Nomination Agreements automatically terminating.

Employment Relationships

We have entered into the following related-party employment relationships: Matt Reynolds, the brother of our former chief financial officer and current director, is employed as our Vice President Finance, and

receives a base salary of \$169,067 and is eligible to receive additional incentive compensation for 2021; Andrej Jonovic, the son-in-law of the Executive Chairman and Mrs. Chadha, is employed as our Executive Vice President, Business Strategy and Corporate Affairs, and receives a base salary of \$401,700 and received additional incentive compensation of \$390,000 for 2021. In addition, he was awarded a special transaction bonus of \$461,040 for his work on the debt exchange transactions that closed in December 2021. Each of Messrs. Reynolds and Jonovic are eligible for additional incentive compensation for 2022.

OWNERSHIP OF SPECIAL VOTING STOCK

As of the Record Date, all of the Special Voting Stock was held by GP-HGM LLC, an affiliate of HGM and an entity controlled by Mr. Chadha. The terms of the Special Voting Stock are set forth in a Certificate of Designation filed with the Secretary of State of the State of Delaware. The Special Voting Stock has an aggregate liquidation preference equal to its par value and is not entitled to vote on any matters other than Proposal 5 (the Reverse Stock Split Proposal), Proposal 6 (the Preferred Stock Increase Proposal) and as required by Delaware law. All of the outstanding shares of Special Voting Stock will be redeemed for their par value following the Annual Meeting.

The holder of the Special Voting Stock, GP-HGM LLC, has entered into a voting agreement, providing that it will vote all shares of Special Voting Stock on Proposal 5 (the Reverse Stock Split Proposal) and Proposal 6 (the Preferred Stock Increase Proposal) in the same proportion as the votes cast by holders of Common Stock and Tandem Preferred Stock on Proposal 5 (the Reverse Stock Split Proposal) and Proposal 6 (the Preferred Stock Increase Proposal) (excluding abstentions and, if applicable, broker nonvotes). By way of example, if holders of 40% in voting power of the outstanding shares of Common Stock and Tandem Preferred Stock attend the meeting and, of that 40%, holders of 80% in voting power of the shares of Common Stock and Tandem Preferred Stock present vote in favor of Proposal 5, and holders of 20% in voting power of the shares of Common Stock and Tandem Preferred Stock present vote against Proposal 5, then the holder of the Special Voting Stock will cause 80% of the voting power of the outstanding shares of Special Voting Stock to be voted in favor of Proposal 5 and 20% of the voting power of the outstanding shares of Special Voting Stock to be voted against Proposal 5. By way of further example, if holders of 40% in voting power of the outstanding shares of Common Stock and Tandem Preferred Stock attend the meeting and, of that 40%, holders of 70% in voting power of the shares of Common Stock and Tandem Preferred Stock present vote in favor of Proposal 6, and holders of 30% in voting power of the shares of Common Stock and Tandem Preferred Stock present vote against Proposal 6, then the holder of the Special Voting Stock will cause 70% of the voting power of the outstanding shares of Special Voting Stock to be voted in favor of Proposal 6 and 30% of the voting power of the outstanding shares of Special Voting Stock to be voted against Proposal 6.

OTHER MATTERS

Delinquent Section 16(a) Reports

Section 16(a) of the Exchange Act requires our executive officers, directors and persons who own more than 10% of our Common Stock to file reports with the SEC. Based on a review of the copies of reports furnished to us, Exela believes that, during 2021, HGM and Mr. Par S. Chadha were delinquent in their Section 16(a) reporting obligations based upon shares sold by an affiliate entity in July 2021.

Solicitation of Proxies

Exela pays all of the costs of soliciting proxies. The Company has engaged D.F. King & Co., Inc., to assist in the solicitation of proxies for the Annual Meeting. We will bear the entire cost of proxy solicitation, including the preparation, assembly, printing, mailing and distribution of the proxy materials. Exela will pay D.F. King & Co., Inc., a fee of \$20,000. Exela will also reimburse D.F. King & Co., Inc., for reasonable out-of-pocket costs and other agreed-upon expenses and will indemnify D.F. King & Co., Inc., and its affiliates against certain claims, liabilities, losses, damages and expenses. In addition, we will reimburse brokerage firms and other persons representing beneficial owners of our shares for their reasonable expenses in forwarding the Notice, paper copies of our proxy materials as requested by beneficial owners, and other soliciting materials to the beneficial owners.

Stockholder Proposals for 2023 Annual Meeting

Any stockholder who intends to present a proposal for inclusion in our proxy materials for our 2023 Annual Meeting of Stockholders pursuant to Rule 14a-8 under the Exchange Act must deliver the proposal to the Corporate Secretary of the Company at our principal executive offices, located at 2701 E. Grauwyler Rd., Irving, Texas 75061, not less than one hundred and twenty (120) days prior to the date of this Proxy Statement. However, if the date of next year's Annual Meeting is changed by more than thirty (30) days from the date of this year's meeting, then the deadline is a reasonable time before the Company begins to print and send its proxy materials.

Any stockholder who intends to nominate a candidate for director election at the 2023 Annual Meeting of Stockholders or who intends to submit a proposal pursuant to our Bylaws without including such proposal in our proxy materials pursuant to Rule 14a-8 must deliver timely notice of the nomination or the proposal to the Corporate Secretary of the Company at our principal executive offices, located at 2701 E. Grauwyler Rd., Irving, Texas 75061, in the form provided in, and by the date required by, our Bylaws. To be timely, a stockholder's notice must be delivered to or mailed and received by the Secretary not more than ninety (90) days and not less than sixty (60) days prior to our 2023 Annual Meeting; provided, however, that in the event that the date of annual meeting is more than thirty (30) days before or more than sixty (60) days after the one-year anniversary of the date of the preceding year's annual meeting, notice by a stockholder, to be timely, must be delivered to or mailed and received by the Secretary no later than the ninetieth (90th) day prior to such annual meeting or, if later, the close of business on the tenth (10th) following the day on which the public announcement of the date of the annual meeting was first made. The written notice must include certain information and satisfy the requirements set forth in our Bylaws, a copy of which will be sent to any stockholder upon written request to the Corporate Secretary of the Company.

Communications with the Board

Stockholders and other interested parties wishing to communicate with the Board of Directors, the non-management directors or with an individual Board member concerning the Company may do so by writing to the Board, to the non-management directors or to the particular Board member and mailing the correspondence to Exela Technologies, Inc., 2701 E. Grauwyler Rd., Irving, Texas 75061, Attention: Secretary. If from a stockholder, the envelope should indicate that it contains a stockholder communication. All such communications will be forwarded to the director or directors to whom the communications are addressed.

Householding

Under SEC rules, a single set of proxy statements and annual reports may be sent to any household at which two or more stockholders reside if they appear to be members of the same family. Each stockholder continues to receive a separate proxy card. This procedure, referred to as "householding," reduces the volume of duplicate information stockholders receive and reduces mailing and printing expenses. At the present time, we do not "household" for any of our stockholders of record. If a stockholder holds shares in street name, however, such beneficial holder's bank, broker or other nominee may be delivering only one copy of our Proxy Statement and Annual Report on Form 10-K to multiple stockholders of the same household who share the same address, and may continue to do so, unless such stockholder's bank, broker or other nominee has received contrary instructions from one or more of the affected stockholders in the household. We will deliver promptly, upon written or oral request, a separate copy of this Proxy Statement and our Annual Report on Form 10-K to a stockholder at a shared address to which a single copy of the documents was delivered. A beneficial holder who wishes to receive a separate copy of our Proxy Statement and Annual Report on Form 10-K, now or in the future, should submit this request by writing to Exela Technologies, Inc., 2701 E. Grauwyler Rd., Irving, Texas 75061, Attention: Investor Relations Department, or by calling our Investor Relations Department at (844) 935-2832. Beneficial holders sharing an address who are receiving multiple copies of proxy materials and annual reports and who wish to receive a single copy of such materials in the future should contact their bank, broker or other nominee directly to request that only a single copy of each document be mailed to all stockholders at the shared address in the future. Stockholders of record receiving multiple copies of our Proxy Statement and Annual Report on Form 10-K may request householding by contacting our Investor Relations Department either in writing or by telephone at the above address or phone number.



Access to Virtual-only Meeting and Participation at the Annual Meeting

As described in the Notice and Proxy Statement, you are entitled to participate in the Annual Meeting if you were a shareholder as of the close of business on May 23, 2022, the Record Date. You will not be able to attend the Annual Meeting in person. Instead, you can attend the Annual Meeting by accessing the meeting center at www.virtualshareholdermeeting.com/XELA2022am.

- Shareholders of Record: If you were a shareholder of record at the close of business on May 23, 2022 (i.e. your shares are held in your own name in the records of our transfer agent), you can attend the Annual Meeting by accessing the meeting center www.virtualshareholdermeeting.com/XELA2022am entering the 16-digit control number on the proxy previously received.
- Beneficial Owners: If you were a beneficial owner of our common stock at the close of business on May 23, 2022 (i.e., your shares are held by your broker in "street name"), you can attend the Annual Meeting by accessing the meeting center at www.virtualshareholdermeeting.com/XELA2022am and entering the 16-digit control number found on the notice and instructions received from your broker or other nominee.

If you do not have your 16-digit control number, you will be able to access and listen to the Annual Meeting as a guest, but you will not be able to vote your shares or submit questions during the Annual Meeting.

Instructions on how to connect to the Annual Meeting and participate via the Internet, including how to demonstrate proof of stock ownership, ask questions, and vote your shares, are posted at www.virtualshareholdermeeting.com/XELA2022am.

Shareholders will also be able to submit questions through the platform being used for the Annual Meeting. Shareholders may ask questions that are confined to matters properly presented at the Annual Meeting and of general concern to the Company.

The Annual Meeting will begin promptly at 9:00 a.m. Central Time on June 27, 2022. We encourage you to access the Annual Meeting prior to the start time. Online access will open approximately at 8:45 a.m. Central Time, and you should allow ample time to log in to the Annual Meeting and test your computer audio system. We recommend that you carefully review in advance the procedures needed to gain admission to the Annual Meeting.

Technical Difficulties

If you encounter any difficulties accessing the virtual meeting during the check-in or meeting time, please call the technical support number that will be posted on the virtual Annual Meeting log in page.

The virtual Annual Meeting platform is fully supported across browsers (Internet Explorer, Firefox, Chrome, and Safari) and devices (desktops, laptops, tablets, and cell phones) running the most updated version of applicable software and plugins. You should ensure that you have a strong Internet connection wherever they intend to participate in the Annual Meeting. You should also give yourself plenty of time to log in and ensure that you can hear streaming audio prior to the start of the Annual Meeting.

WHETHER OR NOT YOU PLAN TO ATTEND THE ANNUAL MEETING, WE URGE YOU TO VOTE AND SUBMIT YOUR PROXY IN ADVANCE OF THE ANNUAL MEETING.

EXELA TECHNOLOGIES INC. 2018 STOCK INCENTIVE PLAN

Effective January 17, 2018 Amended and Restated [•], 2022

1. Purpose.

The purpose of the Plan is to assist the Company in attracting, retaining, motivating, and rewarding certain employees, officers, directors, and consultants of the Company and its Affiliates and promoting the creation of long-term value for stockholders of the Company by closely aligning the interests of such individuals with those of such stockholders. The Plan authorizes the award of Stock-based and cash-based incentives to Eligible Persons to encourage such Eligible Persons to expend maximum effort in the creation of stockholder value. The Plan was originally adopted on January 17, 2018, and amended and restated in its present form, on [•], 2022 (the "Restatement Date").

2. Definitions.

For purposes of the Plan, the following terms shall be defined as set forth below:

- (a) "Affiliate" means, with respect to a Person, any other Person that, directly or indirectly through one or more intermediaries, controls, is controlled by, or is under common control with, such Person.
- (b) "Award" means any Option, award of Restricted Stock, Restricted Stock Unit, Stock Appreciation Right, or other Stock-based award granted under the Plan.
- (c) "<u>Award Agreement</u>" means an Option Agreement, a Restricted Stock Agreement, an RSU Agreement, a SAR Agreement, or an agreement governing the grant of any other Stock-based Award granted under the Plan.
 - (d) "Board" means the Board of Directors of the Company.
- (e) "Cause" means, with respect to a Participant and in the absence of an Award Agreement or Participant Agreement otherwise defining Cause, (1) the Participant's plea of nolo contendere to, conviction of or indictment for, any crime (whether or not involving the Company or its Affiliates) (i) constituting a felony or (ii) that has, or could reasonably be expected to result in, an adverse impact on the performance of the Participant's duties to the Service Recipient, or otherwise has, or could reasonably be expected to result in, an adverse impact on the business or reputation of the Company or its Affiliates, (2) conduct of the Participant, in connection with his or her employment or service, that has resulted, or could reasonably be expected to result, in material injury to the business or reputation of the Company or its Affiliates, (3) any material violation of the policies of the Service Recipient, including, but not limited to, those relating to sexual harassment or the disclosure or misuse of confidential information, or those set forth in the manuals or statements of policy of the Service Recipient; (4) the Participant's act(s) of gross negligence or willful misconduct in the course of his or her employment or service with the Service Recipient; (5) misappropriation by the Participant of any assets or business opportunities of the Company or its Affiliates; (6) embezzlement or fraud committed by the Participant, at the Participant's direction, or with the Participant's prior actual knowledge; or (7) willful neglect in the performance of the Participant's duties for the Service Recipient or willful or repeated failure or refusal to perform such duties. If, subsequent to the Termination of a Participant for any reason other than by the Service Recipient for Cause, it is discovered that the Participant's employment or service could have been terminated for Cause, such Participant's employment or service shall, at the discretion of the Committee, be deemed to have been terminated by the Service Recipient for Cause for all purposes under the Plan, and the Participant shall be required to repay to the Company all amounts received by him or her in respect of any Award following such Termination that would have been forfeited under the Plan had such Termination been by the Service Recipient for Cause. In the event that there is an Award Agreement or Participant Agreement defining Cause, "Cause" shall have the meaning

provided in such agreement, and a Termination by the Service Recipient for Cause hereunder shall not be deemed to have occurred unless all applicable notice and cure periods in such Award Agreement or Participant Agreement are complied with.

(f) "Change in Control" means:

- (1) a change in ownership or control of the Company effected through a transaction or series of transactions (other than an offering of Stock to the general public through a registration statement filed with the U.S. Securities and Exchange Commission or similar non-U.S. regulatory agency or pursuant to a Non-Control Transaction) whereby any "person" (as defined in Section 3(a)(9) of the Exchange Act) or any two or more persons deemed to be one "person" (as used in Sections 13(d)(3) and 14(d)(2) of the Exchange Act), other than the Company or any of its Affiliates, an employee benefit plan sponsored or maintained by the Company or any of its Affiliates (or its related trust), or any underwriter temporarily holding securities pursuant to an offering of such securities, directly or indirectly acquire "beneficial ownership" (within the meaning of Rule 13d-3 under the Exchange Act) of securities of the Company possessing more than fifty percent (50%) of the total combined voting power of the Company's securities eligible to vote in the election of the Board (the "Company Voting Securities");
- (2) the date, within any consecutive twenty-four (24) month period commencing on or after the Effective Date, upon which individuals who constitute the Board as of the Effective Date (the "Incumbent Board") cease for any reason to constitute at least a majority of the Board; provided, however, that any individual who becomes a director subsequent to the Effective Date whose election or nomination for election by the Company's stockholders was approved by a vote of at least a majority of the directors then constituting the Incumbent Board (either by a specific vote or by approval of the proxy statement of the Company in which such individual is named as a nominee for director, without objection to such nomination) shall be considered as though such individual were a member of the Incumbent Board, but excluding, for this purpose, any such individual whose initial assumption of office occurs as a result of an actual or threatened election contest (including, but not limited to, a consent solicitation) with respect to the election or removal of directors or other actual or threatened solicitation of proxies or consents by or on behalf of a person other than the Board;
- (3) the consummation of a merger, consolidation, share exchange, or similar form of corporate transaction involving the Company or any of its Affiliates that requires the approval of the Company's stockholders (whether for such transaction, the issuance of securities in the transaction or otherwise) (a "Reorganization"), unless immediately following such Reorganization (i) more than fifty percent (50%) of the total voting power of (A) the corporation resulting from such Reorganization (the "Surviving Company") or (B) if applicable, the ultimate parent corporation that has, directly or indirectly, beneficial ownership of one hundred percent (100%) of the voting securities of the Surviving Company (the "Parent Company"), is represented by Company Voting Securities that were outstanding immediately prior to such Reorganization (or, if applicable, is represented by shares into which such Company Voting Securities were converted pursuant to such Reorganization), and such voting power among the holders thereof is in substantially the same proportion as the voting power of such Company Voting Securities among holders thereof immediately prior to such Reorganization, (ii) no person, other than an employee benefit plan sponsored or maintained by the Surviving Company or the Parent Company (or its related trust), is or becomes the beneficial owner, directly or indirectly, of fifty percent (50%) or more of the total voting power of the outstanding voting securities eligible to elect directors of the Parent Company, or if there is no Parent Company, the Surviving Company, and (iii) at least a majority of the members of the board of directors of the Parent Company, or if there is no Parent Company, the Surviving Company, following the consummation of such Reorganization are members of the Incumbent Board at the time of the Board's approval of the execution of the initial agreement providing for such Reorganization (any Reorganization which satisfies all of the criteria specified in clauses (i), (ii), and (iii) above shall be a "Non-Control Transaction"); or
- (4) the sale or disposition, in one or a series of related transactions, of all or substantially all of the assets of the Company to any "person" (as defined in Section 3(a)(9) of the Exchange Act) or to any two or more persons deemed to be one "person" (as used in Sections 13(d)(3) and 14(d)(2) of the Exchange Act) other than the Company's Affiliates.

Notwithstanding the foregoing, (x) a Change in Control shall not be deemed to occur solely because any person acquires beneficial ownership of fifty percent (50%) or more of the Company Voting Securities as a result of an acquisition of Company Voting Securities by the Company that reduces the number of Company Voting Securities outstanding; *provided* that if after such acquisition by the Company such person becomes the beneficial owner of additional Company Voting Securities that increases the percentage of outstanding Company Voting Securities beneficially owned by such person, a Change in Control shall then be deemed to occur, and (y) with respect to the payment of any amount that constitutes a deferral of compensation subject to Section 409A of the Code payable upon a Change in Control, a Change in Control shall not be deemed to have occurred, unless the Change in Control constitutes a change in the ownership or effective control of the Company or in the ownership of a substantial portion of the assets of the Company under Section 409A(a)(2)(A)(v) of the Code.

- (g) "Code" means the U.S. Internal Revenue Code of 1986, as amended from time to time, including the rules and regulations thereunder and any successor provisions, rules and regulations thereto.
- (h) "<u>Committee</u>" means the Board or such other committee consisting of two or more individuals appointed by the Board to administer the Plan and each other individual or committee of individuals designated to exercise authority under the Plan.
 - (i) "Company" means Exela Technologies Inc., a Delaware corporation.
- (j) "Company Group" means the Company, together with each direct or indirect subsidiary of the Company.
 - (k) "Corporate Event" has the meaning set forth in Section 10(b) hereof.
 - (l) "<u>Data</u>" has the meaning set forth in Section 21(g) hereof.
 - (m) "<u>Detrimental Activity</u>" has the meaning set forth in Section 11(a) hereof.
- (n) "<u>Disability</u>" means, in the absence of an Award Agreement or Participant Agreement otherwise defining Disability, the permanent and total disability of such Participant within the meaning of Section 22(e)(3) of the Code. In the event that there is an Award Agreement or Participant Agreement defining Disability, "<u>Disability</u>" shall have the meaning provided in such Award Agreement or Participant Agreement.
- (o) "<u>Disqualifying Disposition</u>" means any disposition (including any sale) of Stock acquired upon the exercise of an Incentive Stock Option made within the period that ends either (1) two years after the date on which the Participant was granted the Incentive Stock Option or (2) one year after the date upon which the Participant acquired the Stock.
 - (p) "Effective Date" means January 17, 2018.
- (q) "Eligible Person" means (1) each employee and officer of the Company or any of its Affiliates, (2) each non-employee director of the Company or any of its Affiliates; (3) each other natural Person who provides substantial services to the Company or any of its Affiliates as a consultant or advisor (or a wholly owned alter ego entity of the natural Person providing such services of which such Person is an employee, stockholder or partner) and who is designated as eligible by the Committee, and (4) each natural Person who has been offered employment by the Company or any of its Affiliates; provided that such prospective employee may not receive any payment or exercise any right relating to an Award until such Person has commenced employment or service with the Company or its Affiliates; provided further, however, that (i) with respect to any Award that is intended to qualify as a "stock right" that does not provide for a "deferral of compensation" within the meaning of Section 409A of the Code, the term "Affiliate" as used in this Section 2(q) shall include only those corporations or other entities in the unbroken chain of corporations or other entities beginning with the Company where each of the corporations or other entities in the unbroken chain other than the last corporation or other entity owns stock possessing at least fifty percent (50%) or more of the total combined voting power of all classes of stock in one of the other corporations or other entities in the chain, and (ii) with respect to any Award that is intended to be an Incentive Stock Option, the term "Affiliate" as used in this Section 2(q) shall include only those entities that qualify as a "subsidiary corporation" with respect to the Company within the meaning of Section 424(f) of the Code. An employee

on an approved leave of absence may be considered as still in the employ of the Company or any of its Affiliates for purposes of eligibility for participation in the Plan.

- (r) "Exchange Act" means the U.S. Securities Exchange Act of 1934, as amended from time to time, including the rules and regulations thereunder and any successor provisions, rules and regulations thereto.
- (s) "<u>Executive Chairman Agreement</u>" means that certain Chairman Agreement, dated September 14, 2021, by and between, Par Chadha and the Company.
- (t) "<u>Executive Chairman Grant</u>" means that certain grant of Performance Units made pursuant to the Executive Chairman Agreement.
- (u) "Expiration Date" means, with respect to an Option or Stock Appreciation Right, the date on which the term of such Option or Stock Appreciation Right expires, as determined under Section 5(b) or 8(b) hereof, as applicable.
- (v) "Fair Market Value" means, as of any date when the Stock is listed on one or more national securities exchanges, the closing price reported on the principal national securities exchange on which such Stock is listed and traded on the date of determination or, if the closing price is not reported on such date of determination, the closing price reported on the most recent date prior to the date of determination. If the Stock is not listed on a national securities exchange, "Fair Market Value" shall mean the amount determined by the Board in good faith, and in a manner consistent with Section 409A of the Code, to be the fair market value per share of Stock.
- (w) "Incentive Stock Option" means an Option intended to qualify as an "incentive stock option" within the meaning of Section 422 of the Code.
 - (x) "Nonqualified Stock Option" means an Option not intended to be an Incentive Stock Option.
- (y) "Option" means a conditional right, granted to a Participant under Section 5 hereof, to purchase Stock at a specified price during a specified time period.
- (z) "Option Agreement" means a written agreement between the Company and a Participant evidencing the terms and conditions of an individual Option Award.
- (aa) "Participant" means an Eligible Person who has been granted an Award under the Plan or, if applicable, such other Person who holds an Award.
- (bb) "Participant Agreement" means an employment agreement, other services agreement or any other agreement between a Participant and the Service Recipient that is effective as of the date of determination.
- (cc) "Person" means any individual, corporation, partnership, firm, joint venture, association, joint-stock company, trust, unincorporated organization, or other entity.
- (dd) "Plan" means this Exela Technologies Inc. 2018 Stock Incentive Plan, as amended from time to time.
 - (ee) "Proceeding" has the meaning set forth in Section 21(m) hereof
- (ff) "Qualified Member" means a member of the Committee who is a "Non-Employee Director" within the meaning of Rule 16b-3 under the Exchange Act and an "independent director" as defined under, as applicable, the NASDAQ Listing Rules, the NYSE Listed Company Manual or other applicable stock exchange rules.
 - (gg) "Qualifying Committee" has the meaning set forth in Section 3(b) hereof.
 - (hh) "Rescission Period" has the meaning set forth in Section 11(b) hereof.
- (ii) "Restricted Stock" means Stock granted to a Participant under Section 6 hereof that is subject to certain restrictions and to a risk of forfeiture.

- (jj) "Restricted Stock Agreement" means a written agreement between the Company and a Participant evidencing the terms and conditions of an individual Restricted Stock Award.
- (kk) "<u>Restricted Stock Unit</u>" means a notional unit representing the right to receive one share of Stock (or the cash value of one share of Stock, if so determined by the Committee) on a specified settlement date, with any such notional unit subject to performance-based vesting conditions referred to as a "Performance Unit".
- (ll) "RSU Agreement" means a written agreement between the Company and a Participant evidencing the terms and conditions of an individual Award of Restricted Stock Units.
- (mm) "<u>SAR Agreement</u>" means a written agreement between the Company and a Participant evidencing the terms and conditions of an individual Award of Stock Appreciation Rights.
- (nn) "Securities Act" means the U.S. Securities Act of 1933, as amended from time to time, including the rules and regulations thereunder and any successor provisions, rules and regulations thereto.
- (oo) "<u>Service Recipient</u>" means, with respect to a Participant holding an Award, either the Company or an Affiliate of the Company by which the original recipient of such Award is, or following a Termination was most recently, principally employed or to which such original recipient provides, or following a Termination was most recently providing, services, as applicable.
- (pp) "Stock" means the common stock, par value \$0.0001 per share, of the Company, and such other securities as may be substituted for such stock pursuant to Section 10 hereof.
- (qq) "Stock Appreciation Right" means a conditional right to receive an amount equal to the value of the appreciation in the Stock over a specified period. Except in the event of extraordinary circumstances, as determined in the sole discretion of the Committee, or pursuant to Section 10(b) hereof, Stock Appreciation Rights shall be settled in Stock.
 - (rr) "Substitute Award" has the meaning set forth in Section 4(a) hereof.
- (ss) "Termination" means the termination of a Participant's employment or service, as applicable, with the Service Recipient; provided, however, that, if so determined by the Committee at the time of any change in status in relation to the Service Recipient (e.g., a Participant ceases to be an employee and begins providing services as a consultant, or vice versa), such change in status will not be deemed a Termination hereunder. Unless otherwise determined by the Committee, in the event that the Service Recipient ceases to be an Affiliate of the Company (by reason of sale, divestiture, spin-off, or other similar transaction), unless a Participant's employment or service is transferred to another entity that would constitute the Service Recipient immediately following such transaction, such Participant shall be deemed to have suffered a Termination hereunder as of the date of the consummation of such transaction. Notwithstanding anything herein to the contrary, a Participant's change in status in relation to the Service Recipient (for example, a change from employee to consultant) shall not be deemed a Termination hereunder with respect to any Awards constituting "nonqualified deferred compensation" subject to Section 409A of the Code that are payable upon a Termination unless such change in status constitutes a "separation from service" within the meaning of Section 409A of the Code. Any payments in respect of an Award constituting nonqualified deferred compensation subject to Section 409A of the Code that are payable upon a Termination shall be delayed for such period as may be necessary to meet the requirements of Section 409A(a)(2)(B)(i) of the Code. On the first business day following the expiration of such period, the Participant shall be paid, in a single lump sum without interest, an amount equal to the aggregate amount of all payments delayed pursuant to the preceding sentence, and any remaining payments not so delayed shall continue to be paid pursuant to the payment schedule applicable to such Award.

3. Administration.

(a) <u>Authority of the Committee</u>. Except as otherwise provided below, the Plan shall be administered by the Committee. The Committee shall have full and final authority, in each case subject to and consistent with the provisions of the Plan, to (1) select Eligible Persons to become Participants, (2) grant Awards, (3) determine the type, number of shares of Stock subject to, other terms and conditions of, and all other

matters relating to, Awards, (4) prescribe Award Agreements (which need not be identical for each Participant) and rules and regulations for the administration of the Plan, (5) construe and interpret the Plan and Award Agreements and correct defects, supply omissions, and reconcile inconsistencies therein, (6) suspend the right to exercise Awards during any period that the Committee deems appropriate to comply with applicable securities laws, and thereafter extend the exercise period of an Award by an equivalent period of time or such shorter period required by, or necessary to comply with, applicable law, and (7) make all other decisions and determinations as the Committee may deem necessary or advisable for the administration of the Plan. Any action of the Committee shall be final, conclusive, and binding on all Persons, including, without limitation, the Company, its stockholders and Affiliates, Eligible Persons, Participants, and beneficiaries of Participants. Notwithstanding anything in the Plan to the contrary, the Committee shall have the ability to accelerate the vesting of any outstanding Award at any time and for any reason, including upon a Corporate Event, subject to Section 10(d), or in the event of a Participant's Termination by the Service Recipient other than for Cause, or due to the Participant's death, Disability or retirement (as such term may be defined in an applicable Award Agreement or Participant Agreement, or, if no such definition exists, in accordance with the Company's then-current employment policies and guidelines). For the avoidance of doubt, the Board shall have the authority to take all actions under the Plan that the Committee is permitted to take.

- (b) Manner of Exercise of Committee Authority. At any time that a member of the Committee is not a Qualified Member, any action of the Committee relating to an Award granted or to be granted to a Participant who is then subject to Section 16 of the Exchange Act in respect of the Company, must be taken by the remaining members of the Committee or a subcommittee, designated by the Committee or the Board, composed solely of two or more Qualified Members (a "Qualifying Committee"). Any action authorized by such a Qualifying Committee shall be deemed the action of the Committee for purposes of the Plan. The express grant of any specific power to a Qualifying Committee, and the taking of any action by such a Qualifying Committee, shall not be construed as limiting any power or authority of the Committee.
- (c) <u>Delegation</u>. To the extent permitted by applicable law, the Committee may delegate to officers or employees of the Company or any of its Affiliates, or committees thereof, the authority, subject to such terms as the Committee shall determine, to perform such functions under the Plan, including, but not limited to, administrative functions, as the Committee may determine appropriate. The Committee may appoint agents to assist it in administering the Plan. Any actions taken by an officer or employee delegated authority pursuant to this Section 3(c) within the scope of such delegation shall, for all purposes under the Plan, be deemed to be an action taken by the Committee. Notwithstanding the foregoing or any other provision of the Plan to the contrary, any Award granted under the Plan to any Eligible Person who is not an employee of the Company or any of its Affiliates (including any non-employee director of the Company or any Affiliate) or to any Eligible Person who is subject to Section 16 of the Exchange Act must be expressly approved by the Committee or Qualifying Committee in accordance with subsection (b) above.
- (d) Sections 409A and 457A. The Committee shall take into account compliance with Sections 409A and 457A of the Code in connection with any grant of an Award under the Plan, to the extent applicable. While the Awards granted hereunder are intended to be structured in a manner to avoid the imposition of any penalty taxes under Sections 409A and 457A of the Code, in no event whatsoever shall the Company or any of its Affiliates be liable for any additional tax, interest, or penalties that may be imposed on a Participant as a result of Section 409A or Section 457A of the Code or any damages for failing to comply with Section 409A or Section 457A of the Code or any similar state or local laws (other than for withholding obligations or other obligations applicable to employers, if any, under Section 409A or Section 457A of the Code).
- (e) <u>Executive Chairman Grant</u>. Notwithstanding anything in this Plan to the contrary, with respect to the Executive Chairman Grant, to the extent that any provisions herein (or portion thereof) conflicts with any provision of the Executive Chairman Agreement, the Executive Chairman Agreement shall prevail and control.

4. Shares Available Under the Plan; Other Limitations.

(a) <u>Number of Shares Available for Delivery</u>. Subject to adjustment as provided in Section 10 hereof, the total number of shares of Stock reserved and available for delivery in connection with Awards under the

Plan shall be equal to 17,848,076 of which 8,500,000 are available solely for purposes of the Executive Chairman Grant. Shares of Stock delivered under the Plan shall consist of authorized and unissued shares or previously issued shares of Stock reacquired by the Company on the open market or by private purchase. Notwithstanding the foregoing, (i) except as may be required by reason of Section 422 of the Code, the number of shares of Stock available for issuance hereunder shall not be reduced by shares issued pursuant to Awards issued or assumed in connection with a merger or acquisition as contemplated by, as applicable, NYSE Listed Company Manual Section 303A.08, NASDAQ Listing Rule 5635(c) and IM-5635-1, AMEX Company Guide Section 711, or other applicable stock exchange rules, and their respective successor rules and listing exchange promulgations (each such Award, a "Substitute Award"); and (ii) shares of Stock shall not be deemed to have been issued pursuant to the Plan with respect to any portion of an Award that is settled in cash.

- (b) Share Counting Rules. The Committee may adopt reasonable counting procedures to ensure appropriate counting, avoid double-counting (as, for example, in the case of tandem awards or Substitute Awards) and make adjustments if the number of shares of Stock actually delivered differs from the number of shares previously counted in connection with an Award. Other than with respect to a Substitute Award and the Executive Chairman Grant, to the extent that an Award expires or is canceled, forfeited, settled in cash, or otherwise terminated without delivery to the Participant of the full number of shares of Stock to which the Award related, the undelivered shares of Stock will again be available for grant. Shares of Stock withheld in payment of the exercise price or taxes relating to an Award and shares of Stock equal to the number surrendered in payment of any exercise price or taxes relating to an Award shall not be deemed to constitute shares delivered to the Participant and shall be deemed to again be available for delivery under the Plan.
- (c) <u>Incentive Stock Options</u>. No more than 7,208,338 shares of Stock (subject to adjustment as provided in Section 10 hereof) reserved for issuance hereunder may be issued or transferred upon exercise or settlement of Incentive Stock Options.
- (d) Shares Available Under Acquired Plans. To the extent permitted by NYSE Listed Company Manual Section 303A.08, NASDAQ Listing Rule 5635(c) or other applicable stock exchange rules, subject to applicable law, in the event that a company acquired by the Company or with which the Company combines has shares available under a pre-existing plan approved by stockholders and not adopted in contemplation of such acquisition or combination, the shares available for grant pursuant to the terms of such pre-existing plan (as adjusted, to the extent appropriate, using the exchange ratio or other adjustment or valuation ratio of formula used in such acquisition or combination to determine the consideration payable to the holders of common stock of the entities party to such acquisition or combination) may be used for Awards under the Plan and shall not reduce the number of shares of Stock reserved and available for delivery in connection with Awards under the Plan; *provided* that Awards using such available shares shall not be made after the date awards could have been made under the terms of such pre-existing plan, absent the acquisition or combination, and shall only be made to individuals who were not employed by the Company or any subsidiary of the Company immediately prior to such acquisition or combination.
- (e) Minimum Vesting Period. No Award may vest over a period that is less than one (1) year from the date of grant; *provided*, *however*, that the foregoing minimum vesting period shall not apply: (i) to Awards granted in payment of or exchange for an equivalent amount of salary, bonus or other earned cash compensation; (ii) to a Substitute Award that does not reduce the vesting period of the award being replaced or assumed; (iii) to Awards involving an aggregate number of shares of Stock not in excess of five percent (5%) of the aggregate number of shares of Stock that may be delivered in connection with Awards (as set forth in Section 4 hereof); (iv) to accelerated vesting in connection with certain qualifying terminations of employment in accordance with the terms of any Award Agreement or Participant Agreement; (v) to annual Awards granted to non-employee directors that vest on the first regularly scheduled annual meeting of the Company's stockholders following the applicable date of grant; or (vi) the Executive Chairman Grant.
- (f) <u>Limitation on Awards to Non-Employee Directors</u>. Notwithstanding anything herein to the contrary, the maximum value of any Awards granted to a non-employee director of the Company in any one calendar year, taken together with any cash fees paid to such non-employee director during such calendar year, shall not exceed \$750,000 (calculating the value of any such Awards based on the grant date fair value

of such Awards for financial reporting purposes and excluding, for this purpose, the value of any dividend equivalent payments paid pursuant to any Award granted in a previous year).

5. Options.

- (a) General. Certain Options granted under the Plan may be intended to be Incentive Stock Options; however, no Incentive Stock Options may be granted hereunder following the tenth (10th) anniversary of the earlier of (i) the date the Plan is adopted by the Board and (ii) the date the stockholders of the Company approve the Plan. Options may be granted to Eligible Persons in such form and having such terms and conditions as the Committee shall deem appropriate; *provided, however*, that Incentive Stock Options may be granted only to Eligible Persons who are employees of the Company or an Affiliate (as such definition is limited pursuant to Section 2(q) hereof) of the Company. The provisions of separate Options shall be set forth in separate Option Agreements, which agreements need not be identical. No dividends or dividend equivalents shall be paid on Options.
- (b) <u>Term</u>. The term of each Option shall be set by the Committee at the time of grant; *provided, however*, that no Option granted hereunder shall be exercisable after, and each Option shall expire, ten (10) years from the date it was granted.
- (c) Exercise Price. The exercise price per share of Stock for each Option shall be set by the Committee at the time of grant and shall not be less than the Fair Market Value on the date of grant, subject to Section 5(g) hereof in the case of any Incentive Stock Option. Notwithstanding the foregoing, in the case of an Option that is a Substitute Award, the exercise price per share of Stock for such Option may be less than the Fair Market Value on the date of grant; *provided*, that such exercise price is determined in a manner consistent with the provisions of Section 409A of the Code and, if applicable, Section 424(a) of the Code.
- (d) Payment for Stock. Payment for shares of Stock acquired pursuant to an Option granted hereunder shall be made in full upon exercise of the Option in a manner approved by the Committee, which may include any of the following payment methods: (1) in immediately available funds in U.S. dollars, or by certified or bank cashier's check, (2) by delivery of shares of Stock having a value equal to the exercise price, (3) by a broker-assisted cashless exercise in accordance with procedures approved by the Committee, whereby payment of the Option exercise price or tax withholding obligations may be satisfied, in whole or in part, with shares of Stock subject to the Option by delivery of an irrevocable direction to a securities broker (on a form prescribed by the Committee) to sell shares of Stock and to deliver all or part of the sale proceeds to the Company in payment of the aggregate exercise price and, if applicable, the amount necessary to satisfy the Company's withholding obligations, or (4) by any other means approved by the Committee (including, by delivery of a notice of "net exercise" to the Company, pursuant to which the Participant shall receive the number of shares of Stock underlying the Option so exercised reduced by the number of shares of Stock equal to the aggregate exercise price of the Option divided by the Fair Market Value on the date of exercise). Notwithstanding anything herein to the contrary, if the Committee determines that any form of payment available hereunder would be in violation of Section 402 of the Sarbanes-Oxley Act of 2002, such form of payment shall not be available.
- (e) <u>Vesting</u>. Options shall vest and become exercisable in such manner, on such date or dates, or upon the achievement of performance or other conditions, in each case as may be determined by the Committee and set forth in an Option Agreement; *provided*, *however*, that notwithstanding any such vesting dates, the Committee may in its sole discretion accelerate the vesting of any Option at any time and for any reason. Unless otherwise specifically determined by the Committee, the vesting of an Option shall occur only while the Participant is employed by or rendering services to the Service Recipient, and all vesting shall cease upon a Participant's Termination for any reason. To the extent permitted by applicable law and unless otherwise determined by the Committee, vesting shall be suspended during the period of any approved leave of absence by a Participant following which the Participant has a right to reinstatement and shall resume upon such Participant's return to active employment. If an Option is exercisable in installments, such installments or portions thereof that become exercisable shall remain exercisable until the Option expires, is canceled or otherwise terminates.

- (f) <u>Termination of Employment or Service</u>. Except as provided by the Committee in an Option Agreement, Participant Agreement or otherwise:
 - (1) In the event of a Participant's Termination prior to the applicable Expiration Date for any reason other than (i) by the Service Recipient for Cause, or (ii) by reason of the Participant's death or Disability, (A) all vesting with respect to such Participant's Options outstanding shall cease, (B) all of such Participant's unvested Options outstanding shall terminate and be forfeited for no consideration as of the date of such Termination, and (C) all of such Participant's vested Options outstanding shall terminate and be forfeited for no consideration on the earlier of (x) the applicable Expiration Date and (y) the date that is ninety (90) days after the date of such Termination.
 - (2) In the event of a Participant's Termination prior to the applicable Expiration Date by reason of such Participant's death or Disability, (i) all vesting with respect to such Participant's Options outstanding shall cease, (ii) all of such Participant's unvested Options outstanding shall terminate and be forfeited for no consideration as of the date of such Termination, and (iii) all of such Participant's vested Options outstanding shall terminate and be forfeited for no consideration on the earlier of (x) the applicable Expiration Date and (y) the date that is twelve (12) months after the date of such Termination. In the event of a Participant's death, such Participant's Options shall remain exercisable by the Person or Persons to whom such Participant's rights under the Options pass by will or by the applicable laws of descent and distribution until the applicable Expiration Date, but only to the extent that the Options were vested at the time of such Termination.
 - (3) In the event of a Participant's Termination prior to the applicable Expiration Date by the Service Recipient for Cause, all of such Participant's Options outstanding (whether or not vested) shall immediately terminate and be forfeited for no consideration as of the date of such Termination.

(g) Special Provisions Applicable to Incentive Stock Options.

- (1) No Incentive Stock Option may be granted to any Eligible Person who, at the time the Option is granted, owns directly, or indirectly within the meaning of Section 424(d) of the Code, stock possessing more than ten percent (10%) of the total combined voting power of all classes of stock of the Company or of any parent or subsidiary thereof, unless such Incentive Stock Option (i) has an exercise price of at least one hundred ten percent (110%) of the Fair Market Value on the date of the grant of such Option and (ii) cannot be exercised more than five (5) years after the date it is granted.
- (2) To the extent that the aggregate Fair Market Value (determined as of the date of grant) of Stock for which Incentive Stock Options are exercisable for the first time by any Participant during any calendar year (under all plans of the Company and its Affiliates) exceeds \$100,000, such excess Incentive Stock Options shall be treated as Nonqualified Stock Options.
- (3) Each Participant who receives an Incentive Stock Option must agree to notify the Company in writing immediately after the Participant makes a Disqualifying Disposition of any Stock acquired pursuant to the exercise of an Incentive Stock Option.

6. Restricted Stock.

(a) General. Restricted Stock may be granted to Eligible Persons in such form and having such terms and conditions as the Committee shall deem appropriate. The provisions of separate Awards of Restricted Stock shall be set forth in separate Restricted Stock Agreements, which agreements need not be identical. Subject to the restrictions set forth in Section 6(b) hereof, and except as otherwise set forth in the applicable Restricted Stock Agreement, the Participant shall generally have the rights and privileges of a stockholder as to such Restricted Stock, including the right to vote such Restricted Stock. Unless otherwise set forth in a Participant's Restricted Stock Agreement, cash dividends and stock dividends, if any, with respect to the Restricted Stock shall be withheld by the Company for the Participant's account, and shall be subject to forfeiture to the same degree as the shares of Restricted Stock to which such dividends relate. Except as otherwise determined by the Committee, no interest will accrue or be paid on the amount of any cash dividends withheld.

- (b) Vesting and Restrictions on Transfer. Restricted Stock shall vest in such manner, on such date or dates, or upon the achievement of performance or other conditions, in each case as may be determined by the Committee and set forth in a Restricted Stock Agreement; provided, however, that notwithstanding any such vesting dates, the Committee may in its sole discretion accelerate the vesting of any Award of Restricted Stock at any time and for any reason. Unless otherwise specifically determined by the Committee, the vesting of an Award of Restricted Stock shall occur only while the Participant is employed by or rendering services to the Service Recipient, and all vesting shall cease upon a Participant's Termination for any reason. To the extent permitted by applicable law and unless otherwise determined by the Committee, vesting shall be suspended during the period of any approved leave of absence by a Participant following which the Participant has a right to reinstatement and shall resume upon such Participant's return to active employment. In addition to any other restrictions set forth in a Participant's Restricted Stock Agreement, the Participant shall not be permitted to sell, transfer, pledge, or otherwise encumber the Restricted Stock Agreement.
- (c) Termination of Employment or Service. Except as provided by the Committee in a Restricted Stock Agreement, Participant Agreement or otherwise, in the event of a Participant's Termination for any reason prior to the time that such Participant's Restricted Stock has vested, (1) all vesting with respect to such Participant's Restricted Stock outstanding shall cease, and (2) as soon as practicable following such Termination, the Company shall repurchase from the Participant, and the Participant shall sell, all of such Participant's unvested shares of Restricted Stock at a purchase price equal to the original purchase price paid for the Restricted Stock is equal to zero dollars (\$0), such unvested shares of Restricted Stock shall be forfeited to the Company by the Participant for no consideration as of the date of such Termination.

7. Restricted Stock Units.

- (a) <u>General</u>. Restricted Stock Units may be granted to Eligible Persons in such form and having such terms and conditions as the Committee shall deem appropriate. The provisions of separate Restricted Stock Units shall be set forth in separate RSU Agreements, which agreements need not be identical.
- (b) Vesting. Restricted Stock Units shall vest in such manner, on such date or dates, or upon the achievement of performance or other conditions, in each case as may be determined by the Committee and set forth in an RSU Agreement; provided, however, that notwithstanding any such vesting dates, the Committee may in its sole discretion accelerate the vesting of any Restricted Stock Unit at any time and for any reason. Unless otherwise specifically determined by the Committee, the vesting of a Restricted Stock Unit shall occur only while the Participant is employed by or rendering services to the Service Recipient, and all vesting shall cease upon a Participant's Termination for any reason. To the extent permitted by applicable law and unless otherwise determined by the Committee, vesting shall be suspended during the period of any approved leave of absence by a Participant following which the Participant has a right to reinstatement and shall resume upon such Participant's return to active employment.
- (c) <u>Settlement</u>. Restricted Stock Units shall be settled in Stock, cash, or property, as determined by the Committee, in its sole discretion, on the date or dates determined by the Committee and set forth in an RSU Agreement. Unless otherwise set forth in a Participant's RSU Agreement, a Participant shall not be entitled to dividends, if any, or dividend equivalents with respect to Restricted Stock Units prior to settlement.
- (d) Termination of Employment or Service. Except as provided by the Committee in an RSU Agreement, Participant Agreement or otherwise, in the event of a Participant's Termination for any reason prior to the time that such Participant's Restricted Stock Units have been settled, (1) all vesting with respect to such Participant's Restricted Stock Units outstanding shall cease, (2) all of such Participant's unvested Restricted Stock Units outstanding shall be forfeited for no consideration as of the date of such Termination, and (3) any shares remaining undelivered with respect to vested Restricted Stock Units then held by such Participant shall be delivered on the delivery date or dates specified in the RSU Agreement.

8. Stock Appreciation Rights.

(a) <u>General</u>. Stock Appreciation Rights may be granted to Eligible Persons in such form and having such terms and conditions as the Committee shall deem appropriate. The provisions of separate Stock

Appreciation Rights shall be set forth in separate SAR Agreements, which agreements need not be identical. No dividends or dividend equivalents shall be paid on Stock Appreciation Rights.

- (b) <u>Term</u>. The term of each Stock Appreciation Right shall be set by the Committee at the time of grant; *provided, however*, that no Stock Appreciation Right granted hereunder shall be exercisable after, and each Stock Appreciation Right shall expire, ten (10) years from the date it was granted.
- (c) <u>Base Price</u>. The base price per share of Stock for each Stock Appreciation Right shall be set by the Committee at the time of grant and shall not be less than the Fair Market Value on the date of grant. Notwithstanding the foregoing, in the case of a Stock Appreciation Right that is a Substitute Award, the base price per share of Stock for such Stock Appreciation Right may be less than the Fair Market Value on the date of grant; *provided*, that such base price is determined in a manner consistent with the provisions of Section 409A of the Code.
- (d) Vesting. Stock Appreciation Rights shall vest and become exercisable in such manner, on such date or dates, or upon the achievement of performance or other conditions, in each case as may be determined by the Committee and set forth in a SAR Agreement; provided, however, that notwithstanding any such vesting dates, the Committee may in its sole discretion accelerate the vesting of any Stock Appreciation Right at any time and for any reason. Unless otherwise specifically determined by the Committee, the vesting of a Stock Appreciation Right shall occur only while the Participant is employed by or rendering services to the Service Recipient, and all vesting shall cease upon a Participant's Termination for any reason. To the extent permitted by applicable law and unless otherwise determined by the Committee, vesting shall be suspended during the period of any approved leave of absence by a Participant following which the Participant has a right to reinstatement and shall resume upon such Participant's return to active employment. If a Stock Appreciation Right is exercisable in installments, such installments or portions thereof that become exercisable shall remain exercisable until the Stock Appreciation Right expires, is canceled or otherwise terminates.
- (e) Payment upon Exercise. Payment upon exercise of a Stock Appreciation Right may be made in cash, Stock, or property as specified in the SAR Agreement or determined by the Committee, in each case having a value in respect of each share of Stock underlying the portion of the Stock Appreciation Right so exercised, equal to the difference between the base price of such Stock Appreciation Right and the Fair Market Value of one (1) share of Stock on the exercise date. For purposes of clarity, each share of Stock to be issued in settlement of a Stock Appreciation Right is deemed to have a value equal to the Fair Market Value of one (1) share of Stock on the exercise date. In no event shall fractional shares be issuable upon the exercise of a Stock Appreciation Right, and in the event that fractional shares would otherwise be issuable, the number of shares issuable will be rounded down to the next lower whole number of shares, and the Participant will be entitled to receive a cash payment equal to the value of such fractional share.
- (f) <u>Termination of Employment or Service</u>. Except as provided by the Committee in a SAR Agreement, Participant Agreement or otherwise:
 - (1) In the event of a Participant's Termination prior to the applicable Expiration Date for any reason other than (i) by the Service Recipient for Cause, or (ii) by reason of the Participant's death or Disability, (A) all vesting with respect to such Participant's Stock Appreciation Rights outstanding shall cease, (B) all of such Participant's unvested Stock Appreciation Rights outstanding shall terminate and be forfeited for no consideration as of the date of such Termination, and (C) all of such Participant's vested Stock Appreciation Rights outstanding shall terminate and be forfeited for no consideration on the earlier of (x) the applicable Expiration Date and (y) the date that is ninety (90) days after the date of such Termination.
 - (2) In the event of a Participant's Termination prior to the applicable Expiration Date by reason of such Participant's death or Disability, (i) all vesting with respect to such Participant's Stock Appreciation Rights outstanding shall cease, (ii) all of such Participant's unvested Stock Appreciation Rights outstanding shall terminate and be forfeited for no consideration as of the date of such Termination, and (iii) all of such Participant's vested Stock Appreciation Rights outstanding shall terminate and be forfeited for no consideration on the earlier of (x) the applicable Expiration Date and (y) the date that is twelve (12) months after the date of such Termination. In the event of a Participant's death, such Participant's Stock Appreciation Rights shall remain exercisable by the Person or Persons to

whom such Participant's rights under the Stock Appreciation Rights pass by will or by the applicable laws of descent and distribution until the applicable Expiration Date, but only to the extent that the Stock Appreciation Rights were vested at the time of such Termination.

(3) In the event of a Participant's Termination prior to the applicable Expiration Date by the Service Recipient for Cause, all of such Participant's Stock Appreciation Rights outstanding (whether or not vested) shall immediately terminate and be forfeited for no consideration as of the date of such Termination.

9. Other Stock-Based Awards.

The Committee is authorized, subject to limitations under applicable law, to grant to Participants such other Awards that may be denominated or payable in, valued in whole or in part by reference to, or otherwise based upon or related to Stock, as deemed by the Committee to be consistent with the purposes of the Plan. The Committee may also grant Stock as a bonus (whether or not subject to any vesting requirements or other restrictions on transfer), and may grant other Awards in lieu of obligations of the Company or an Affiliate to pay cash or deliver other property under the Plan or under other plans or compensatory arrangements, subject to such terms as shall be determined by the Committee. The terms and conditions applicable to such Awards shall be determined by the Committee and evidenced by Award Agreements, which agreements need not be identical.

10. Adjustment for Recapitalization, Merger, etc.

- (a) <u>Capitalization Adjustments</u>. The aggregate number of shares of Stock that may be delivered in connection with Awards (as set forth in Section 4 hereof), the numerical share limits in Section 4 hereof, the number of shares of Stock covered by each outstanding Award, and the price per share of Stock underlying each such Award shall be equitably and proportionally adjusted or substituted, as determined by the Committee, in its sole discretion, as to the number, price, or kind of a share of Stock or other consideration subject to such Awards (1) in the event of changes in the outstanding Stock or in the capital structure of the Company by reason of stock dividends, extraordinary cash dividends, stock splits, reverse stock splits, recapitalizations, reorganizations, mergers, amalgamations, consolidations, combinations, exchanges, or other relevant changes in capitalization occurring after the date of grant of any such Award (including any Corporate Event); (2) in connection with any extraordinary dividend declared and paid in respect of shares of Stock, whether payable in the form of cash, stock, or any other form of consideration; or (3) in the event of any change in applicable laws or circumstances that results in or could result in, in either case, as determined by the Committee in its sole discretion, any substantial dilution or enlargement of the rights intended to be granted to, or available for, Participants in the Plan.
- (b) <u>Corporate Events</u>. Notwithstanding the foregoing, except as provided by the Committee in an Award Agreement, Participant Agreement or otherwise, in connection with (i) a merger, amalgamation, or consolidation involving the Company in which the Company is not the surviving corporation, (ii) a merger, amalgamation, or consolidation involving the Company in which the Company is the surviving corporation but the holders of shares of Stock receive securities of another corporation or other property or cash, (iii) a Change in Control, or (iv) the reorganization, dissolution or liquidation of the Company (each, a "Corporate Event"), the Committee may provide for any one or more of the following:
 - (1) The assumption or substitution of any or all Awards in connection with such Corporate Event, in which case the Awards shall be subject to the adjustment set forth in subsection (a) above, and to the extent that such Awards are Awards that vest subject to the achievement of performance criteria, such performance criteria shall be adjusted appropriately to reflect the Corporate Event;
 - (2) The acceleration of vesting of any or all Awards not assumed or substituted in connection with such Corporate Event, subject to the consummation of such Corporate Event; *provided* that any Awards that vest subject to the achievement of performance criteria will be deemed earned (i) based on actual performance through the date of the Corporate Event, or (ii) at the target level (or if no target is specified, the maximum level), in the event actual performance cannot be measured through the date of the Corporate Event, in each case, with respect to all unexpired performance periods or performance periods

for which satisfaction of the performance criteria or other material terms for the applicable performance period has not been certified by the Committee prior to the date of the Corporate Event;

- (3) The cancellation of any or all Awards not assumed or substituted in connection with such Corporate Event (whether vested or unvested) as of the consummation of such Corporate Event, together with the payment to the Participants holding vested Awards (including any Awards that would vest upon the Corporate Event but for such cancellation) so canceled of an amount in respect of cancellation equal to an amount based upon the per-share consideration being paid for the Stock in connection with such Corporate Event, less, in the case of Options, Stock Appreciation Rights, and other Awards subject to exercise, the applicable exercise or base price; provided, however, that holders of Options, Stock Appreciation Rights, and other Awards subject to exercise shall be entitled to consideration in respect of cancellation of such Awards only if the per-share consideration less the applicable exercise or base price is greater than zero dollars (\$0), and to the extent that the per-share consideration is less than or equal to the applicable exercise or base price, such Awards shall be canceled for no consideration;
- (4) The cancellation of any or all Options, Stock Appreciation Rights and other Awards subject to exercise not assumed or substituted in connection with such Corporate Event (whether vested or unvested) as of the consummation of such Corporate Event; *provided* that all Options, Stock Appreciation Rights and other Awards to be so canceled pursuant to this paragraph (4) shall first become exercisable for a period of at least ten (10) days prior to such Corporate Event, with any exercise during such period of any unvested Options, Stock Appreciation Rights or other Awards to be (A) contingent upon and subject to the occurrence of the Corporate Event, and (B) effectuated by such means as are approved by the Committee; and
- (5) The replacement of any or all Awards (other than Awards that are intended to qualify as "stock rights" that do not provide for a "deferral of compensation" within the meaning of Section 409A of the Code) with a cash incentive program that preserves the value of the Awards so replaced (determined as of the consummation of the Corporate Event), with subsequent payment of cash incentives subject to the same vesting conditions as applicable to the Awards so replaced and payment to be made within thirty (30) days of the applicable vesting date.

Payments to holders pursuant to paragraph (3) above shall be made in cash or, in the sole discretion of the Committee, and to the extent applicable, in the form of such other consideration necessary for a Participant to receive property, cash, or securities (or a combination thereof) as such Participant would have been entitled to receive upon the occurrence of the transaction if the Participant had been, immediately prior to such transaction, the holder of the number of shares of Stock covered by the Award at such time (less any applicable exercise or base price). In addition, in connection with any Corporate Event, prior to any payment or adjustment contemplated under this subsection (b), the Committee may require a Participant to (A) represent and warrant as to the unencumbered title to his or her Awards, (B) bear such Participant's pro-rata share of any post-closing indemnity obligations, and be subject to the same post-closing purchase price adjustments, escrow terms, offset rights, holdback terms, and similar conditions as the other holders of Stock, and (C) deliver customary transfer documentation as reasonably determined by the Committee. The Committee need not take the same action or actions with respect to all Awards or portions thereof or with respect to all Participants. The Committee may take different actions with respect to the vested and unvested portions of an Award.

- (c) <u>Fractional Shares</u>. Any adjustment provided under this Section 10 may, in the Committee's discretion, provide for the elimination of any fractional share that might otherwise become subject to an Award. No cash settlements shall be made with respect to fractional shares so eliminated.
- (d) <u>Double-Trigger Vesting</u>. Notwithstanding any other provisions of the Plan, but other than as provided in an Award Agreement or Participant Agreement, with respect to any Award that is assumed or substituted in connection with a Change in Control, the vesting, payment, purchase or distribution of such Award may not be accelerated by reason of the Change in Control for any Participant unless the Participant experiences an involuntary Termination as a result of the Change in Control. For purposes of this Section 10(d), a Participant will be deemed to experience an involuntary Termination as a result of a Change in Control if the Participant experiences a Termination by the Service Recipient other than for

Cause, or otherwise experiences a Termination under circumstances which entitle the Participant to mandatory severance payment(s) pursuant to applicable law or, in the case of a non-employee director of the Company, if the non-employee director's service on the Board terminates in connection with or as a result of a Change in Control, in each case, at any time beginning on the date of the Change in Control up to and including the second (2nd) anniversary of the Change in Control.

11. Cancellation and Rescission of Awards.

- (a) Unless the Award Agreement specifies otherwise, the Committee may cancel, rescind, suspend, withhold or otherwise limit or restrict any unexpired, unpaid, or deferred Awards at any time if the Participant is not in compliance with all applicable provisions of the Award Agreement and the Plan, or if the Participant engages in any "Detrimental Activity." For purposes of this Section 11, "Detrimental Activity" shall include: (i) the rendering of services for any organization or engaging directly or indirectly in any business which is or becomes competitive with any member of the Company Group, or which organization or business, or the rendering of services to such organization or business, is or becomes otherwise prejudicial to or in conflict with the interests of the Company Group; (ii) the disclosure to anyone outside the Company Group, or the use in other than the business of the Company Group, without prior written authorization from the Service Recipient, of any confidential information or material, as defined in any restrictive covenant agreement or other such agreement with confidentiality provisions between the Service Recipient and the Participant, relating to the business of the Company Group, acquired by the Participant either during or after employment with the Service Recipient; (iii) the failure or refusal to disclose promptly and to assign to the Service Recipient, pursuant to any restrictive covenant agreement or other such inventions assignment agreement, all right, title and interest in any invention or idea, patentable or not, made or conceived by the Participant during employment by the Service Recipient, relating in any manner to the actual or anticipated business, research or development work of the Company Group or the failure or refusal to do anything reasonably necessary to enable the Company Group to secure a patent where appropriate in the United States and in other countries; (iv) activity that results in the Participant's Termination for Cause; (v) a violation of any rules, policies, procedures or guidelines of the Service Recipient; (vi) any attempt directly or indirectly to induce any employee of the Company Group to be employed or perform services elsewhere or any attempt directly or indirectly to solicit the trade or business of any current or prospective customer, supplier or partner of the Company Group; (vii) the Participant being convicted of, or entering a guilty plea with respect to, a crime, whether or not connected with the Service Recipient; or (viii) any other conduct or act determined to be injurious, detrimental or prejudicial to any interest of the Company Group.
- (b) Upon exercise, payment or delivery pursuant to an Award, the Participant shall certify in a manner acceptable to the Company that he or she is in compliance with the terms and conditions of the Plan. In the event a Participant fails to comply with the provisions of clauses (a)(i)-(viii) of this Section 11 prior to, or during the Rescission Period, then any exercise, payment or delivery may be rescinded within two years after such exercise, payment or delivery. In the event of any such rescission, the Participant shall pay to the Company the amount of any gain realized or payment received as a result of the rescinded exercise, payment or delivery, in such manner and on such terms and conditions as may be required, and the Company shall be entitled to set-off against the amount of any such gain any amount owed to the Participant by the Service Recipient. As used herein, "Rescission Period" shall mean that period of time established by the Committee which shall not be less than 6 months after any exercise, payment or delivery pursuant to an Award.

12. Use of Proceeds.

The proceeds received from the sale of Stock pursuant to the Plan shall be used for general corporate purposes.

13. Rights and Privileges as a Stockholder.

Except as otherwise specifically provided in the Plan, no Person shall be entitled to the rights and privileges of Stock ownership in respect of shares of Stock that are subject to Awards hereunder until such shares have been issued to that Person.

14. Transferability of Awards.

Awards may not be sold, transferred, pledged, assigned, or otherwise alienated or hypothecated, other than by will or by the applicable laws of descent and distribution, and to the extent subject to exercise, Awards may not be exercised during the lifetime of the grantee other than by the grantee. Notwithstanding the foregoing, except with respect to Incentive Stock Options, Awards and a Participant's rights under the Plan shall be transferable for no value to the extent provided in an Award Agreement or otherwise determined at any time by the Committee.

15. Employment or Service Rights.

No individual shall have any claim or right to be granted an Award under the Plan or, having been selected for the grant of an Award, to be selected for the grant of any other Award. Neither the Plan nor any action taken hereunder shall be construed as giving any individual any right to be retained in the employ or service of the Company or an Affiliate of the Company.

16. Compliance with Laws.

The obligation of the Company to deliver Stock upon issuance, vesting, exercise, or settlement of any Award shall be subject to all applicable laws, rules, and regulations, and to such approvals by governmental agencies as may be required. Notwithstanding any terms or conditions of any Award to the contrary, the Company shall be under no obligation to offer to sell or to sell, and shall be prohibited from offering to sell or selling, any shares of Stock pursuant to an Award unless such shares have been properly registered for sale with the U.S. Securities and Exchange Commission pursuant to the Securities Act (or with a similar non-U.S. regulatory agency pursuant to a similar law or regulation) or unless the Company has received an opinion of counsel, satisfactory to the Company, that such shares may be offered or sold without such registration pursuant to an available exemption therefrom and the terms and conditions of such exemption have been fully complied with. The Company shall be under no obligation to register for sale or resale under the Securities Act any of the shares of Stock to be offered or sold under the Plan or any shares of Stock to be issued upon exercise or settlement of Awards. If the shares of Stock offered for sale or sold under the Plan are offered or sold pursuant to an exemption from registration under the Securities Act, the Company may restrict the transfer of such shares and may legend the Stock certificates representing such shares in such manner as it deems advisable to ensure the availability of any such exemption.

17. Withholding Obligations.

As a condition to the issuance, vesting, exercise, or settlement of any Award (or upon the making of an election under Section 83(b) of the Code), the Committee may require that a Participant satisfy, through deduction or withholding from any payment of any kind otherwise due to the Participant, or through such other arrangements as are satisfactory to the Committee, the amount of all federal, state, and local income and other taxes of any kind required or permitted to be withheld in connection with such issuance, vesting, exercise, or settlement (or election). The Committee, in its discretion, may permit shares of Stock to be used to satisfy tax withholding requirements, and such shares shall be valued at their Fair Market Value as of the issuance, vesting, exercise, or settlement date of the Award, as applicable. Depending on the withholding method, the Company may withhold by considering the applicable minimum statutorily required withholding rates or other applicable withholding rates in the applicable Participant's jurisdiction, including maximum applicable rates that may be utilized without creating adverse accounting treatment under Financial Accounting Standards Board Accounting Standards Codification Topic 718 (or any successor pronouncement thereto).

18. Amendment of the Plan or Awards.

- (a) <u>Amendment of Plan</u>. The Board or the Committee may amend the Plan at any time and from time to time.
- (b) <u>Amendment of Awards</u>. The Board or the Committee may amend the terms of any one or more Awards at any time and from time to time.

- (c) Stockholder Approval; No Material Impairment. Notwithstanding anything herein to the contrary, no amendment to the Plan or any Award shall be effective without stockholder approval to the extent that such approval is required pursuant to applicable law or the applicable rules of each national securities exchange on which the Stock is listed. Additionally, no amendment to the Plan or any Award shall materially impair a Participant's rights under any Award unless the Participant consents in writing (it being understood that no action taken by the Board or the Committee that is expressly permitted under the Plan, including, without limitation, any actions described in Section 10 hereof, shall constitute an amendment to the Plan or an Award for such purpose). Notwithstanding the foregoing, subject to the limitations of applicable law, if any, and without an affected Participant's consent, the Board or the Committee may amend the terms of the Plan or any one or more Awards from time to time as necessary to bring such Awards into compliance with applicable law, including, without limitation, Section 409A of the Code.
- (d) No Repricing of Awards Without Stockholder Approval. Notwithstanding subsection (a) or (b) above, or any other provision of the Plan, the repricing of Awards shall not be permitted without stockholder approval. For this purpose, a "repricing" means any of the following (or any other action that has the same effect as any of the following): (1) changing the terms of an Award to lower its exercise or base price (other than on account of capital adjustments resulting from share splits, etc., as described in Section 10(a) hereof), (2) any other action that is treated as a repricing under Generally Accepted Accounting Principles, and (3) repurchasing for cash or canceling an Award in exchange for another Award at a time when its exercise or base price is greater than the Fair Market Value of the underlying Stock, unless the cancellation and exchange occurs in connection with an event set forth in Section 10(b) hereof.

19. Termination or Suspension of the Plan.

The Board or the Committee may suspend or terminate the Plan at any time. Unless sooner terminated, the Plan shall terminate on day before the tenth (10th) anniversary of the Restatement Date. No Awards may be granted under the Plan while the Plan is suspended or after it is terminated; *provided, however*, that following any suspension or termination of the Plan, the Plan shall remain in effect for the purpose of governing all Awards then outstanding hereunder until such time as all Awards under the Plan have been terminated, forfeited, or otherwise canceled, or earned, exercised, settled, or otherwise paid out, in accordance with their terms.

20. Effective Date of the Plan.

The Plan, as amended and restated, is effective as of the Restatement Date, subject to stockholder approval.

21. Miscellaneous.

- (a) Treatment of Dividends and Dividend Equivalents on Unvested Awards. Notwithstanding any other provision of the Plan to the contrary, with respect to any Award that provides for or includes a right to dividends or dividend equivalents, if dividends are declared during the period that an equity Award is outstanding, such dividends (or dividend equivalents) shall either (i) not be paid or credited with respect to such Award or (ii) be accumulated but remain subject to vesting requirement(s) to the same extent as the applicable Award and shall only be paid at the time or times such vesting requirement(s) are satisfied. Except as otherwise determined by the Committee, no interest will accrue or be paid on the amount of any cash dividends withheld. No dividends or dividend equivalents shall be paid on Options or Stock Appreciation Rights.
- (b) <u>Certificates</u>. Stock acquired pursuant to Awards granted under the Plan may be evidenced in such a manner as the Committee shall determine. If certificates representing Stock are registered in the name of the Participant, the Committee may require that (1) such certificates bear an appropriate legend referring to the terms, conditions, and restrictions applicable to such Stock, (2) the Company retain physical possession of the certificates, and (3) the Participant deliver a stock power to the Company, endorsed in blank, relating to the Stock. Notwithstanding the foregoing, the Committee may determine, in its sole discretion, that the Stock shall be held in book-entry form rather than delivered to the Participant pending the release of any applicable restrictions.

- (c) Other Benefits. No Award granted or paid out under the Plan shall be deemed compensation for purposes of computing benefits under any retirement plan of the Company or its Affiliates nor affect any benefits under any other benefit plan now or subsequently in effect under which the availability or amount of benefits is related to the level of compensation.
- (d) Corporate Action Constituting Grant of Awards. Corporate action constituting a grant by the Company of an Award to any Participant will be deemed completed as of the date of such corporate action, unless otherwise determined by the Committee, regardless of when the instrument, certificate, or letter evidencing the Award is communicated to, or actually received or accepted by, the Participant. In the event that the corporate records (e.g., Committee consents, resolutions or minutes) documenting the corporate action constituting the grant contain terms (e.g., exercise price, vesting schedule or number of shares of Stock) that are inconsistent with those in the Award Agreement as a result of a clerical error in connection with the preparation of the Award Agreement, the corporate records will control and the Participant will have no legally binding right to the incorrect term in the Award Agreement.
- (e) <u>Clawback/Recoupment Policy</u>. Notwithstanding anything contained herein to the contrary, all Awards granted under the Plan shall be and remain subject to any incentive compensation clawback or recoupment policy currently in effect or as may be adopted by the Board (or a committee or subcommittee of the Board) and, in each case, as may be amended from time to time. No such policy adoption or amendment shall in any event require the prior consent of any Participant. No recovery of compensation under such a clawback policy will be an event giving rise to a right to resign for "good reason" or "constructive termination" (or similar term) under any agreement with the Company or any of its Affiliates. In the event that an Award is subject to more than one such policy, the policy with the most restrictive clawback or recoupment provisions shall govern such Award, subject to applicable law.
- Non-Exempt Employees. If an Option is granted to an employee of the Company or any of its Affiliates in the United States who is a non-exempt employee for purposes of the Fair Labor Standards Act of 1938, as amended, the Option will not be first exercisable for any shares of Stock until at least six (6) months following the date of grant of the Option (although the Option may vest prior to such date). Consistent with the provisions of the Worker Economic Opportunity Act, (1) if such employee dies or suffers a Disability, (2) upon a Corporate Event in which such Option is not assumed, continued, or substituted, (3) upon a Change in Control, or (4) upon the Participant's retirement (as such term may be defined in the applicable Award Agreement or a Participant Agreement, or, if no such definition exists, in accordance with the Company's then current employment policies and guidelines), the vested portion of any Options held by such employee may be exercised earlier than six (6) months following the date of grant. The foregoing provision is intended to operate so that any income derived by a non-exempt employee in connection with the exercise or vesting of an Option will be exempt from his or her regular rate of pay. To the extent permitted and/or required for compliance with the Worker Economic Opportunity Act to ensure that any income derived by a non-exempt employee in connection with the exercise, vesting or issuance of any shares under any other Award will be exempt from such employee's regular rate of pay, the provisions of this Section 21(f) will apply to all Awards.
- (g) Data Privacy. As a condition of receipt of any Award, each Participant explicitly and unambiguously consents to the collection, use, and transfer, in electronic or other form, of personal data as described in this Section 21(g) by and among, as applicable, the Company and its Affiliates for the exclusive purpose of implementing, administering, and managing the Plan and Awards and the Participant's participation in the Plan. In furtherance of such implementation, administration, and management, the Company and its Affiliates may hold certain personal information about a Participant, including, but not limited to, the Participant's name, home address, telephone number, date of birth, social security or insurance number or other identification number, salary, nationality, job title(s), information regarding any securities of the Company or any of its Affiliates, and details of all Awards (the "Data"). In addition to transferring the Data amongst themselves as necessary for the purpose of implementation, administration, and management of the Plan and Awards and the Participant's participation in the Plan, the Company and its Affiliates may each transfer the Data to any third parties assisting the Company in the implementation, administration, and management of the Plan and Awards and the Participant's participation in the Plan. Recipients of the Data may be located in the Participant's country or elsewhere, and the Participant's country and any given recipient's country may have different data privacy laws and protections. By accepting an Award, each Participant authorizes such recipients to receive, possess, use, retain, and transfer the Data, in electronic or other form, for the purposes of assisting the Company in the implementation, administration, and

management of the Plan and Awards and the Participant's participation in the Plan, including any requisite transfer of such Data as may be required to a broker or other third party with whom the Company or the Participant may elect to deposit any shares of Stock. The Data related to a Participant will be held only as long as is necessary to implement, administer, and manage the Plan and Awards and the Participant's participation in the Plan. A Participant may, at any time, view the Data held by the Company with respect to such Participant, request additional information about the storage and processing of the Data with respect to such Participant, recommend any necessary corrections to the Data with respect to the Participant, or refuse or withdraw the consents herein in writing, in any case without cost, by contacting his or her local human resources representative. The Company may cancel the Participant's eligibility to participate in the Plan, and in the Committee's discretion, the Participant may forfeit any outstanding Awards if the Participant refuses or withdraws the consents described herein. For more information on the consequences of refusal to consent or withdrawal of consent, Participants may contact their local human resources representative.

- (h) Participants Outside of the United States. The Committee may modify the terms of any Award under the Plan made to or held by a Participant who is then a resident, or is primarily employed or providing services, outside of the United States in any manner deemed by the Committee to be necessary or appropriate in order that such Award shall conform to laws, regulations, and customs of the country in which the Participant is then a resident or primarily employed or providing services, or so that the value and other benefits of the Award to the Participant, as affected by non-U.S. tax laws and other restrictions applicable as a result of the Participant's residence, employment, or providing services abroad, shall be comparable to the value of such Award to a Participant who is a resident, or is primarily employed or providing services, in the United States. An Award may be modified under this Section 21(h) in a manner that is inconsistent with the express terms of the Plan, so long as such modifications will not contravene any applicable law or regulation or result in actual liability under Section 16(b) of the Exchange Act for the Participant whose Award is modified. Additionally, the Committee may adopt such procedures and sub-plans as are necessary or appropriate to permit participation in the Plan by Eligible Persons who are non-U.S. nationals or are primarily employed or providing services outside the United States.
- (i) <u>Change in Time Commitment</u>. In the event a Participant's regular level of time commitment in the performance of his or her services for the Company or any of its Affiliates is reduced (for example, and without limitation, if the Participant is an employee of the Company and the employee has a change in status from a full-time employee to a part-time employee) after the date of grant of any Award to the Participant, the Committee has the right in its sole discretion to (i) make a corresponding reduction in the number of shares of Stock subject to any portion of such Award that is scheduled to vest or become payable after the date of such change in time commitment, and (ii) in lieu of or in combination with such a reduction, extend the vesting or payment schedule applicable to such Award. In the event of any such reduction, the Participant will have no right with respect to any portion of the Award that is so reduced or extended.
- (j) No Liability of Committee Members. Neither any member of the Committee nor any of the Committee's permitted delegates shall be liable personally by reason of any contract or other instrument executed by such member or on his or her behalf in his or her capacity as a member of the Committee or for any mistake of judgment made in good faith, and the Company shall indemnify and hold harmless each member of the Committee and each other employee, officer, or director of the Company to whom any duty or power relating to the administration or interpretation of the Plan may be allocated or delegated, against all costs and expenses (including counsel fees) and liabilities (including sums paid in settlement of a claim) arising out of any act or omission to act in connection with the Plan, unless arising out of such Person's own fraud or willful misconduct; *provided, however*, that approval of the Board shall be required for the payment of any amount in settlement of a claim against any such Person. The foregoing right of indemnification shall not be exclusive of any other rights of indemnification to which such Persons may be entitled under the Company's certificate or articles of incorporation or by-laws, each as may be amended from time to time, as a matter of law, or otherwise, or any power that the Company may have to indemnify them or hold them harmless.
- (k) Payments Following Accidents or Illness. If the Committee shall find that any Person to whom any amount is payable under the Plan is unable to care for his or her affairs because of illness or accident, or is a minor, or has died, then any payment due to such Person or his or her estate (unless a prior claim therefor has been made by a duly appointed legal representative) may, if the Committee so directs the Company, be paid to his or her spouse, child, relative, an institution maintaining or having custody of such Person, or any other Person deemed by the Committee to be a proper recipient on behalf of such Person

otherwise entitled to payment. Any such payment shall be a complete discharge of the liability of the Committee and the Company therefor.

- (l) <u>Governing Law.</u> The Plan shall be governed by and construed in accordance with the laws of the State of Delaware without reference to the principles of conflicts of laws thereof.
- (m) Jurisdiction; Waiver of Jury Trial. Any suit, action or proceeding with respect to the Plan or any Award Agreement or Participant Agreement, or any judgment entered by any court of competent jurisdiction in respect of any thereof, shall be resolved only in the courts of the State of Delaware or the United States District Court for the District of Delaware and the appellate courts having jurisdiction of appeals in such courts. In that context, and without limiting the generality of the foregoing, the Company and each Participant shall irrevocably and unconditionally: (i) submit in any proceeding relating to the Plan or any Award Agreement or Participant Agreement, or for the recognition and enforcement of any judgment in respect thereof (a "Proceeding"), to the exclusive jurisdiction of the courts of the State of Delaware, the court of the United States of America for the District of Delaware, and appellate courts having jurisdiction of appeals from any of the foregoing, and agree that all claims in respect of any such Proceeding shall be heard and determined in such Delaware State court or, to the extent permitted by law, in such federal court; (ii) consent that any such Proceeding may and shall be brought in such courts and waives any objection that the Company and each Participant may now or thereafter have to the venue or jurisdiction of any such Proceeding in any such court or that such Proceeding was brought in an inconvenient court and agree not to plead or claim the same; (iii) waive all right to trial by jury in any Proceeding (whether based on contract, tort or otherwise) arising out of or relating to the Plan or any Award Agreement or Participant Agreement; (iv) agree that service of process in any such Proceeding may be effected by mailing a copy of such process by registered or certified mail (or any substantially similar form of mail), postage prepaid, to such party, in the case of a Participant, at the Participant's address shown in the books and records of the Company or, in the case of the Company, at the Company's principal offices, attention General Counsel, and (v) agree that nothing in the Plan shall affect the right to effect service of process in any other manner permitted by the laws of the State of Delaware.
- (n) <u>Electronic Delivery</u>. Any reference herein to a "written" agreement or document or "writing" will include any agreement or document delivered electronically or posted on the Company's intranet (or other shared electronic medium controlled or authorized by the Company to which the Participant has access) to the extent permitted by applicable law.
- (o) <u>Statute of Limitations</u>. A Participant or any other person filing a claim for benefits under the Plan must file the claim within one (1) year of the date the Participant or other person knew or should have known of the facts giving rise to the claim. This one-year statute of limitations will apply in any forum where a Participant or any other person may file a claim and, unless the Company waives the time limits set forth above in its sole discretion, any claim not brought within the time periods specified shall be waived and forever barred.
- (p) <u>Funding</u>. No provision of the Plan shall require the Company, for the purpose of satisfying any obligations under the Plan, to purchase assets or place any assets in a trust or other entity to which contributions are made or otherwise to segregate any assets, nor shall the Company be required to maintain separate bank accounts, books, records, or other evidence of the existence of a segregated or separately maintained or administered fund for such purposes. Participants shall have no rights under the Plan other than as unsecured general creditors of the Company, except that insofar as they may have become entitled to payment of additional compensation by performance of services, they shall have the same rights as other employees and service providers under general law.
- (q) Reliance on Reports. Each member of the Committee and each member of the Board shall be fully justified in relying, acting, or failing to act, and shall not be liable for having so relied, acted, or failed to act in good faith, upon any report made by the independent public accountant of the Company and its Affiliates and upon any other information furnished in connection with the Plan by any Person or Persons other than such member.
- (r) <u>Titles and Headings</u>. The titles and headings of the sections in the Plan are for convenience of reference only, and in the event of any conflict, the text of the Plan, rather than such titles or headings, shall control.

* * *

CERTIFICATE OF AMENDMENT TO THE

SECOND AMENDED AND RESTATED CERTIFICATE OF INCORPORATION OF

EXELA TECHNOLOGIES, INC.

EXELA TECHNOLOGIES, INC., a corporation organized and existing under the laws of the State of Delaware (the "Corporation"), hereby certifies that:

- 1. The name of the Corporation is EXELA TECHNOLOGIES, INC. The date of filing of the Corporation's original Certificate of Incorporation with the Secretary of State of the State of Delaware was July 15, 2014, under the name QUINIPARIO ACQUISITION CORP. 2.
- 2. This Certificate of Amendment to the Second Amended and Restated Certificate of Incorporation was duly authorized and adopted by the Corporation's Board of Directors and stockholders in accordance with Section 242 of the General Corporation Law of the State of Delaware and amends the provisions of the Corporation's Second Amended and Restated Certificate of Incorporation.
- 3. The amendment to the existing Second Amended and Restated Certificate of Incorporation being effected hereby is as follows:
 - a. Delete the first paragraph in Article FOURTH in its entirety and replace with the following:

"FOURTH: The total number of shares of all classes of capital stock with the Corporation shall have authority to issue is 1,640,000,000 of which 1,600,000,000 shares shall be Common Stock of the par value of \$.0001 per share and 40,000,000 shares shall be Preferred Stock of the par value of \$.0001 per share."

- b. Add the following paragraph at the end of Article FOURTH as a new paragraph D.:
- "D. 2022 Reverse Stock Split. Upon this Amendment to the Second Amended and Restated Certificate becoming effective pursuant to the GCL (the "2022 Effective Time"), each two (2) to twenty (20) shares of Common Stock issued and outstanding immediately prior to the Effective Time shall automatically be reclassified and combined into one (1) validly issued, fully paid and non-assessable share of Common Stock, the exact ratio within the foregoing range to be determined by the Board and publicly announced by the Corporation prior to the Effective Time, without any further action by the Corporation or the holder thereof (the "2022 Reverse Stock Split"). No fractional shares shall be issued in connection with the Reverse Stock Split. Stockholders who otherwise would be entitled to receive fractional shares of Common Stock shall be entitled to receive cash (without interest or deduction) from the Corporation's transfer agent in lieu of such fractional share interests upon the submission of a transmission letter by a stockholder and, where shares are held in certificated form, the surrender of the applicable certificate, in an amount equal to the product obtained by multiplying (a) the closing price per share of the Common Stock as reported on the Nasdaq Capital Market as of the date of the Effective Time (after giving effect to the 2022 Reverse Stock Split) by (b) the fraction of one share owned by the stockholder."
- 4. This Certificate of Amendment to the Second Amended and Restated Certificate of Incorporation shall be effective upon filing with the Secretary of State of the State of Delaware.

2021 ANNUAL REPORT ON FORM 10-K AND 10-K/A

UNITED STATES SECURITIES AND EXCHANGE COMMISSION

WASHINGTON, D.C. 20549

		FORM 10-K	
(Mark One)			_
	ANNUAL REPORT PURSUAN OF 1934	T TO SECTION 13 OR 15(d)	OF THE SECURITIES EXCHANGE ACT
	1	For the fiscal year ended December 31, 2	021
		or	
	TRANSITION REPORT PURS ACT OF 1934	UANT TO SECTION 13 OR	15(d) OF THE SECURITIES EXCHANGE
	For tl	ne transition period from to	
		Commission File Number: 001-36788	i e
	FXFI	A TECHNOLOGIE	'S INC
		act Name of Registrant as Specified in its O	,
	Delaware	act Name of Registrant as Specified in its	47-1347291
	(State of or other Jurisdiction		(I.R.S. Employer
	Incorporation or Organization)		Identification No.)
	2701 E. Grauwyler Rd.		
	Irving, TX		75061
	(Address of Principal Executive Offices)		(Zip Code)
	Registrant's	Telephone Number, Including Area Code:	(844) 935-2832
Se	curities Registered Pursuant to Section 12(b) of th	e Act:	
	Title of Each Class	Trading Symbol	Name of Each Exchange On Which Registered
Co	mmon Stock, Par Value \$0.0001 per share	XELA	The Nasdaq Stock Market LLC
In	dicate by check mark if the Registrant is a well-kn	own seesanad issuer as defined in Pule 40	5 of the Sequenties Act. □ Ves ☑ No.
	,	, , , , , , , , , , , , , , , , , , ,	
In	dicate by check mark if the Registrant is not requir	ed to file reports pursuant to Section 13 or	Section 13(a) of the Act. \square Yes \boxtimes No

Indicate by check mark whether the Registrant (1) has filed all reports required by Section 13 or 15(d) of the Securities Exchange Act of 1934 during the preceding 12 months (or for such shorter period that the Registrant was required to file such reports), and (2) has been subject to such filing requirements for the past 90 days. \boxtimes Yes \square No

Indicate by check mark whether the Registrant has submitted electronically every Interactive Data File required to be submitted pursuant to Rule 405 of Regulation S-T (§ 232.405 of this chapter) during the preceding 12 months (or for such shorter period that the Registrant was required to submit such files). ⊠ Yes □ No

Indicate by check mark whether the Registrant is a large accelerated filer, an accelerated filer, a non-accelerated filer, or a smaller reporting company. See definitions of "large accelerated filer", "accelerated filer", "smaller reporting company" and "emerging growth company" in Rule 12b-2 of the Exchange Act.

Large accelerated filer ☐ Accelerated filer ☒ Non-accelerated filer ☐ Smaller reporting company ☒ Emerging growth company ☐

Indicate by check mark whether the Registrant is a shell company (as defined in Rule 12b-2 of the Act). ☐ Yes ☒ No

Indicate by check mark whether the registrant has filed a report on and attestation to its management's assessment of the effectiveness of its internal control over financial reporting under Section 404(b) of the Sarbanes-Oxley Act (15 U.S.C. 7262(b)) by the registered public accounting firm that prepared or issued its audit report.

The aggregate market value of the Registrant's voting common equity held by non-affiliates of the Registrant, computed by reference to the price at which such voting common equity was last sold as of June 30, 2021, was approximately \$111,882,262 (based on a closing price of \$2.39).

As of March 15, 2022, the Registrant had 380,139,589 shares of common stock outstanding.

DOCUMENTS INCORPORATED BY REFERENCE

The information required by Part III of this Report, to the extent not set forth herein, is incorporated herein by reference from the registrant's definitive proxy statement relating to the Annual Meeting of Shareholders to be held in 2021, which definitive proxy statement shall be filed with the Securities and Exchange Commission no later than 120 days after the close of the fiscal year ended December 31, 2021.

TABLE OF CONTENTS

Part I	5
Item 1. Business	5
Item 1A. Risk Factors	25
Item 1B. Unresolved Staff Comments	39
Item 2. Properties	40
Item 3. Legal Proceedings	40
Item 4. Mine Safety Disclosures	41
Part II	42
Item 5. Market for Registrant's Common Equity, Related Stockholder Matters and Issuer Purchases of Equity Securities	42
Item 6. [Reserved]	43
Item 7. Management's Discussion and Analysis of Financial Condition and Results of Operations	43
Item 7A. Quantitative and Qualitative Disclosure About Market Risk	63
Item 8. Financial Statements and Supplementary Data	64
Item 9. Changes in and Disagreements with Accountants on Accounting and Financial Disclosure	127
Item 9A. Controls and Procedures	127
Item 9B. Other Information	129
Item 9C. Disclosure Regarding Foreign Jurisdictions that Prevent Inspection	129
Part III	129
Item 10. Directors, Executive Officers, and Corporate Governance	129
Item 11. Executive Compensation	130
Item 12. Security Ownership of Certain Beneficial Owners and Management and Related Stockholder Matters	130
Item 13. Certain Relationships and Related Transactions, and Director Independence	130
Item 14. Principal Accountant Fees and Services	130
Item 15. Exhibit and Financial Statement Schedules	131

SPECIAL NOTE REGARDING FORWARD-LOOKING STATEMENTS

Certain statements included in this Annual Report on Form 10-K ("Annual Report") are not historical facts but are forward-looking statements for purposes of the safe harbor provisions under The Private Securities Litigation Reform Act of 1995. Forward-looking statements generally are accompanied by words such as "may", "should", "would", "plan", "intend", "anticipate", "believe", "estimate", "predict", "potential", "seem", "seek", "continue", "future", "will", "expect", "outlook" or other similar words, phrases or expressions. These forward-looking statements include statements regarding our industry, future events, the estimated or anticipated future results and benefits of the Novitex Business Combination, future opportunities for the combined company, and other statements that are not historical facts. These statements are based on the current expectations of Exela management and are not predictions of actual performance. These statements are subject to a number of risks and uncertainties regarding Exela's businesses, and actual results may differ materially. The factors that may affect our results include, among others: the impact of political and economic conditions on the demand for our services; the impact of the COVID-19 pandemic; continuing impact from the Appraisal Action, the impact of a data or security breach; the impact of competition or alternatives to our services on our business pricing and other actions by competitors; our ability to address technological development and change in order to keep pace with our industry and the industries of our customers; the impact of terrorism, natural disasters or similar events on our business; the effect of legislative and regulatory actions in the United States and internationally; the impact of operational failure due to the unavailability or failure of third-party services on which we rely; the effect of intellectual property infringement; and other factors discussed in this report under the headings "Risk Factors", "Legal Proceedings", "Management's Discussion and Analysis of Financial Condition and Results of Operations" and otherwise identified or discussed in this Annual Report. You should consider these factors carefully in evaluating forward-looking statements and are cautioned not to place undue reliance on such statements, which speak only as of the date of this report. It is impossible for us to predict new events or circumstances that may arise in the future or how they may affect us. We undertake no obligation to update forward-looking statements to reflect events or circumstances occurring after the date of this report. We are not including the information provided on the websites referenced herein as part of, or incorporating such information by reference into, this Annual Report. In addition, forward-looking statements provide Exela's expectations, plans or forecasts of future events and views as of the date of this report. Exela anticipates that subsequent events and developments will cause Exela's assessments to change. These forward-looking statements should not be relied upon as representing Exela's assessments as of any date subsequent to the date of this report.

DEFINED TERMS

In this Annual Report, we use the terms "Company", "we", "us", or "our" to refer to Exela Technologies, Inc. and its consolidated subsidiaries, and where applicable, our predecessors SourceHOV and Novitex prior to the closing of the Novitex Business Combination. "Following is a glossary of other abbreviations and acronyms that are found in this Annual Report."

- "Appraisal Action" means the petition for appraisal pursuant to 8 Del. C. § 262 in the Delaware Court of Chancery, captioned Manichaean Capital, LLC, et al. v. SourceHOV Holdings, Inc., C.A. No. 2017 0673 JRS.
- "BPA" means business process automation.
- "BPO" means business process outsourcing
- "Common Stock" means the common stock of Exela Technologies, Inc., par value \$0.0001.
- "EIM" means enterprise information management.
- "ERP" means enterprise resource planning system.
- "Exchange Act" means the Securities Exchange Act of 1934, as amended.
- "Ex-Sigma 2" means Ex-Sigma 2 LLC, our principal stockholder at the Closing of the Novitex Business Combination.
- "Ex-Sigma" means Ex-Sigma LLC, the sole equity holder of Ex-Sigma 2.

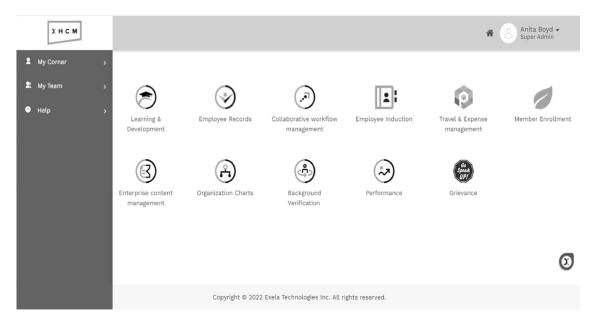
- "GAAP" means generally accepted accounting principles in the United States.
- "HGM Group" means, collectively, HandsOn Global Management LLC, HOVS LLC and HandsOn Fund 4 I, LLC and certain of their respective affiliates.
- "HIPAA" means the Health Insurance Portability and Accountability Act of 1996.
- "IT" mean information technology.
- "JOBS Act" means the Jumpstart our Business Startups Act.
- "Nasdaq" means The Nasdaq Capital Market.
- "Novitex" means Novitex Holdings, Inc., a Delaware corporation.
- "Novitex Business Combination" means the transactions contemplated by the Novitex Business Combination Agreement, which closed on July 12, 2017 and resulted in SourceHOV and Novitex becoming our wholly-owned subsidiaries and the financing transactions entered into in connection therewith.
- "Novitex Business Combination Agreement" means the Business Combination Agreement, dated February 21, 2017, among the Company, Quinpario Merger Sub I, Inc., Quinpario Merger Sub II, Inc., SourceHOV, Novitex, HOVS LLC, HandsOn Fund 4 I, LLC and Novitex Parent, L.P., as amended.
- "PCIDSS" means the Payment Card Industry Data Security Standard.
- "Quinpario" means Quinpario Acquisition Corp. 2, a Delaware corporation, the former name of Exela Technologies, Inc.
- "SEC" means the United States Securities and Exchange Commission.
- "Securities Act" means the Securities Act of 1933, as amended.
- "SourceHOV" means SourceHOV Holdings, Inc., a Delaware corporation.
- "TCJA" means the Tax Cut and Jobs Act.
- "TPS" means transaction processing solutions.

PART I

ITEM 1. BUSINESS

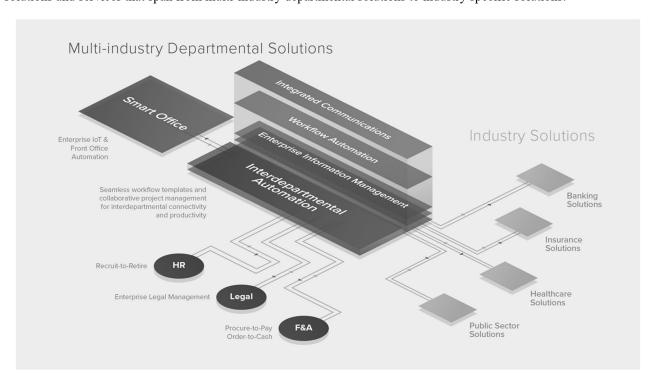
Exela is a business process automation leader, leveraging a global footprint and proprietary technology to streamline complex, disconnected transactions and processes. By connecting data through user friendly software platforms and solutions, we enable our employees and our customers with business process management and help accelerate their digital transformation journey. We have decades of expertise earned from serving many of the world's largest enterprises, including over 60% of the Fortune® 100 and in many mission critical environments across multiple industries, including banking, healthcare, insurance and manufacturing. For the fiscal year ended December 31, 2021, we generated \$1.17 billion of revenue from over 4,000 customers throughout the world.

Our solutions and services touch multiple elements within a customer's organization. We use a global delivery model and primarily host solutions in our data centers, on the cloud or directly from our customers' premises. As of December 31, 2021, approximately half of our 17,000 employees in 23 countries operate remotely, and the remainder operate from our business facilities or are co-located at our customers' facilities. Our solutions are location agnostic, and we believe the combination of our hybrid hosted solutions and global work force in the Americas, EMEA and Asia offers a meaningful differentiation to the industries we serve and services we provide.



Exela's portals provide on-demand multi-industry and departmental solutions and services alongside industry specific solutions to enable our customers, employees, vendors and Exela to deliver BPM services.

We will continue to further expand our solutions and services for the industries we serve, with a focus on connecting the front, middle and the back office. We believe this positions us as one of the few companies that can offer solutions and services that span from multi-industry departmental solutions to industry specific solutions.



Our Solutions and Services

We are a leading, global provider in the Business Process Management ("BPM") industry. Our digital foundation has been shaped to deliver fully outsourced solutions for current and evolving customer needs. Specifically, our fully operational seven-layer technology stack enables easier integration to build digital bridges over broken processes. We derive all our revenue from BPM, including approximately \$97 million (8.3% of total revenues) in 2021 from the sale of licenses by our digital assets group ("DAG").

We host our digital foundation across a hybrid environment, both on-premise and/or hosted on the cloud and our customers are able to choose one based on their needs and preferences. Our customers also take advantage of hybrid deployments leveraging either our or their own environment. We sell to our customers recurring licenses and maintenance charges, along with professional service fees for configuration and system integration services. We offer multiple options in relation to licensing. Similar to our BPM model, customers can purchase a license for a number of transactions, however they usually acquire multi-year term licenses with flexible recurring options. As part of our DAG offering, we also offer per user per month subscriptions. We plan for an ever growing portion of our digital foundation to be made available along these pricing and licensing models to our existing and potential customers and to that effect we expanded our plans in late 2020 to include small and medium businesses as well. Our solutions are evolving to contain more self-service features, are easy to deploy, and integrate with existing solutions.

Our BPM solutions have expanded to include a suite of Work from Anywhere ("WFA") applications to support a remote workforce with enterprise software for connectivity and productivity. Our current BPM solutions including our digital assets are grouped as follows:

- Liquidity Solutions including Procure-to-Pay, Order-to-Cash and Expense Management
- Payment Technologies and Services
- Human Capital Management

- Healthcare Payers and Revenue Cycle Management (RCM)
- WFA solutions
- Information Management and Communications

Our multi-industry and departmental BPM suite of offerings combines platform modules for finance and accounting services, enterprise information management, robotic process automation, digital mailroom, business process management and workflow automation, visualization and analytics, contract management and legal management solutions, and integrated communication services which contribute to revenues across our organization and accounting segments and also complement our core industry solutions for banking, insurance, healthcare and the public sector.

Finance and Accounting Solutions (F&A)

Exela offers a suite of finance and accounting ("F&A") solutions across its network of customers, providing digital roads to connect broken processes of global commerce. By structuring and linking digital data across disparate customer systems, processes and standards, our exchange for bills and payments ("XBP") enables digital transformation savings and modernization to be rapidly implemented utilizing existing customer infrastructure and in-country settlement processes. As an enabler of digital roads carrying enriched biller, payer and transaction data, we provide process automation and enhanced services addressing the payments lifecycle from procure to pay ("P2P") to order to cash ("O2C"). We use our own technology and our global operations to deliver these solutions.

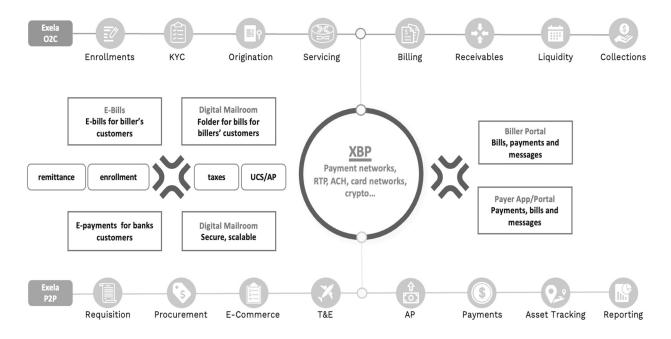
Our XBP solution provides a platform with a secure messaging service, allowing billers, consumers and businesses to communicate and transact utilizing a modern technology stack that can be rapidly connected to any system without a material investment by the prospective customers. Billers are able to send bills to payers, whether businesses or consumers, electronically, offering transparency and simpler reconciliations. Payers are able to receive their bills in one place, with analytics, alerts and several payment options. With XBP making the bill component of P2P and O2C electronic, downstream processes can be integrated with richer and more actionable data, available for adjacent value-added services.

Our O2C solutions enable consolidation of inbound payment channels and data continuity to drive digital adoption and enhance treasury management, including integrated receivables dashboards, multi-channel bill presentment and payment, reconciliation, exception and dispute management, aging analytics, collections management and targeted engagements. The full process includes fulfillment of a customer order, raising an invoice in accordance with customer contracts, accounts receivable management and collections.

Our P2P services can be integrated with our digital mail room technology, which expands our ability to support existing data types and formats. In effect, both digital and analog items can enter this information stream. The process kicks off by opening a requisition, and once approved it moves to procurement to solicit bids from an approved supplier network. We believe that supporting our customers by making available our supplier network can be a key differentiator in enabling a complete P2P solution. Our P2P platform also records receipt of goods and invoices and performs three way matching digitally. Exceptions are processed by our employees, and once approved, we record the purchase in a customer's ERP system, so it can be paid. We then use our system to generate and deliver a payment file in the format the bank needs so that a payment can be processed. Some of our customers also authorize us to process the payment on their behalf.

Our Record-to-Report (R2R) services include spend analytics and data mining tools for financial planning and analysis to support reporting and audit functions, interchanges and robotics providing automation of ERP entries and regulatory reporting and fixed asset management.

Our mission is to build roads over broken processes, connecting bills, payments and many related processes across many industries by utilizing XBP:



Plug and play solutions across the Procure-to-Pay (P2P) and Order-to-Cash (O2C) cycle to simplify and personalize user experience, optimize treasury management, and facilitate compliance while reducing administrative cost

Enterprise Information Management (EIM)

Exela's enterprise information management ("EIM") solutions ingest and organize large amounts of data across many data types and formats and store the information in cloud enabled proprietary platforms. We also gather transactional data from enterprise systems for similar hosting. The collected, extracted data is used to complete a process, and is then made available to our customers and their end-consumers for an agreed upon period. We derive revenue for such services, hosting and access.

Our EIM systems host billions of often mission critical records for our customers and the total number continues to rise. As an example of a large deployment of our EIM platform, we helped enable online records access to over 63 million end-customers of a group of European savings banks for deposits, statements, and car and personal loans and mortgages. Another example of EIM deployment is in the hosting of images of healthcare records, checks and payroll taxes for many years for retrieval, compliance and internal information purposes.

Our platforms provide a data fabric to simplify integration with customers' existing EIM systems, and our customers can benefit from being able to conduct federated searches across connected datasets, manage records in accordance with their needs and regulatory requirements, build live customer and employee profiles, and facilitate release of information and routing with control over security and permissions. We also provide business intelligence add-ons, offering summarization of data sets, dashboards and trend monitoring, relationship visualization, macro and micro drill-downs, escalation triggers and notifications.

Exela Robotic Process Automation

Exela has been at the forefront of using robotic process automation since 2009. Our deployment model is to use desktop automation first, and if the usage is very high, we usually migrate to server level automation. We have built up a

large library of rules by industry and by customer. While we have been using robotic solutions as part of our internal processes for years, only recently have we made them available to our customers. Our domain experts and analysts can either use an existing bot, modify one or create new ones using our design studio. Our robotic solutions are available as programmable robots with a rules library for a specific industry or feature, or as an enterprise license or on a per user per month basis.

Digital Mailroom Solutions

Exela is one of the leading global providers of digital mailroom solutions. Our digital mailroom ("DMR") solutions rely on proprietary technology, use our own or a customer's facilities and process a significant number of transactions daily. We use proprietary high-speed scanners as well as support most other major scanners. Our end-to-end DMR solution features ingestion from many sources – paper, fax, electronic, emails and other digital data. We also offer recorded voice, image and video ingestion channels. This solution can be complemented with our shipping and receiving services with digital receipt, delivery and routing to our intelligent lockers. Our DMR SMB offering is experiencing rapid adoption, across geographies, and is serving as a catalyst for us to expand the features of DMR and complement it with additional proprietary platforms. One such platform is Exela Remote Notarization, which was launched in late 2021.

We own several classification engines that we deploy for information processing, including unattended digital repositories, for example unattended email boxes to identify content and route it to the appropriate member of an organization. Exela offers DMR for enterprise wide deployment to captive mailrooms of our customers, mailrooms outsourced to both Exela and others, and for business locations where there is no dedicated mail room, such as a front desk. Our customers can see their information across the enterprise from a single platform. Our DMR solutions are available as SaaS, BpaaS or enterprise licenses and we often handle the entire mail operation for a customer.

Business process management and intelligent workflow automation

Exela has built extensive proprietary workflow automation platforms for business process management across several industries and regions. Our platforms are designed to have intuitive user interfaces with drag & drop configuration enabling analysts a certain amount of customization. Our platforms use our EIM engines by default, are designed to integrate with popular database and enterprise systems and are offered across three user categories:

- Enterprise class, hosted on premises. Suitable for 10,000 or more users and 10,000 or more tasks or process automations. Over 10,000 of our employees use this every day to perform mission critical work for our customers in the Americas, EMEA and Asia.
- Interdepartmental class workflow automation is ideal to bring structure and collaboration across departments. Over 2,500 of our employees globally use this platform to collaborate with each other and their individual work management. The platform is designed to integrate with other industry leading platforms to create a comprehensive collaborative experience.
- Case-management workflow automation platform available as a shrink wrap version for building custom workflows. One can use our library of workflows, customize them or build one from scratch for purposes of case management only. Customers can buy enterprise licenses of this platform, or on a SaaS basis and build their own workflows.

Exela provides visualization and analytics capabilities within its platforms to provide actionable intelligence tied to collaboration and task management. Configurable dashboards enable users to quickly consolidate and organize disparate data sources through intuitive interfaces. Users can also build their own dashboards with dynamic drilldown options and alerts, link data to managers, and launch action items in pursuit of optimization and issue resolution. By providing analytics tied to actionable tasks, we can help drive optimization to enhance profitability and connectivity. For example, users can create visualization of volume trends and set triggers upon statistical thresholds, sending SMS alerts to managers to adjust their downstream capacity planning, if trends are not in line with set thresholds.

While we offer reporting and analytics on the scope of work processed through operations, we also provide our customers the capability to consolidate various data streams into comprehensive dashboards to enhance the business intelligence functions of an organization, including providing real-time visibility to revenue, cost, profitability and cash flow as well as process monitoring, KPI tracking, and actionable alerts.

We believe providing analytics modules complement our services and solutions, creating a superior user experience, and reducing the need for other third-party tools by centralizing business management within Exela's platforms. By enabling users to share dashboards across their organization, we believe additional users will adopt Exela platforms and increase our penetration into the front-end applications across an enterprise.

Enterprise Legal Management

Exela provides a contract management system to streamline execution, organization, and data management of large volumes of contracts. We utilize natural language processing and machine learning to extract key terms within unstructured formats and complex content, providing variance analysis, summary tables, and automated organization. Users can easily find important data points in contracts, and quickly analyze large volumes of language variations across format types. The extracted data can then be used to connect to existing systems and ERPs and serve as inputs to business operations, such as accounting and billing processes, financial planning and analysis, and regulatory reporting, enabling real-time audit and automated alerts for deviations from contract parameters. By automating key term extraction, our contract management system enables large volumes of contracts to be analyzed quickly and enables processes such as billing or automatic reminders for significant dates. We believe that Exela's ability to cost effectively provide high accuracy transactional operations with automated validations creates a competitive advantage against those relying on manual processes and discrete sampling.

Exela can also provide a digital signature system to streamline collaboration, approvals and execution of contracts. We deploy a secure, hosted environment to request and execute signatures and exchange contracts and documents across individuals or groups. Our platform, Drysign, enables multiple signature execution with routing through approval hierarchies, while providing transparency to the status and tracking of comments and edits. Upon execution, documents are stored electronically for secure archiving and retrieval. As part of our expanded focus on WFA, we launched Drysign to the SMB and individual user market in 2020, initially in Americas, but since then also expanding into the UK, India and Philippines, with further geographic expansions scheduled for 2022. Drysign is offered through a dynamic pricing model, including freemium for low volume users, various SMB plans and also on a per user per month for enterprises. Adoption rate for Drysign since launch reached its highest single quarter growth in Q4, 2021.

Furthermore, Exela offers a suite of enterprise legal management solutions and services that streamline and automate legal department processes to rationalize costs and drive productivity. Solutions and services range from preventative remediation, identifying risks such as overcharges, discrimination, and data breaches and proactively providing restitution, eDiscovery, word processing and contract management using automated summarization and metadata extraction along with cognitive search enabled by natural language processing; and records management.

Integrated Communications

Exela's comprehensive multi-channel integrated communications solutions help customers communicate with other businesses or customers. This suite of solutions links through many channels, for example, email, print and mail, SMS, web, voice, and chat. Exela solutions and services can also include design and marketing and selection of optimal engagement and least cost routing for mission critical communications for example, bills, statements, enrollments, customer support, targeted marketing, mass notifications, reprographics, and regulatory notices.

We also work with our customers as a digital migration partner to improve user experience while helping to reduce and even eliminate inefficient, wasteful communications. We use proprietary discovery techniques and analytics in addition to service specific technology to propose optimal channel and content. Our employees can also generate personalized messages, customized promotions, incentives, escalations, and resolutions.

Exela Smart Office

In the second half of 2019, we launched a group of solutions that complement our existing offerings, labeled Exela Smart OfficesM ("Smart Office"). Smart Office seeks to improve employee and visitor experiences while optimizing facility management efficiency thereby contributing towards corporate sustainability standards. Smart Office is our enterprise IoT, which helps transform the front-office, energy and facilities management, logistics and fulfillment for our customers, and provides on-demand services with connected devices to facilitate green initiatives, reduce waste, and ultimately enhance the employee and visitor experience. For example, our space management software uses sensors to detect facility utilization, which enables optimized space and energy usage and provides mobile workers directions to available work spaces, while our Contactless Entry and Exit ("CEE") and lobby kiosk can be deployed to regulate facility access and track employee activities with automated time sheets. Our FYI platform connects our customers' employees with AI assisted digital help desk channels across departments and a federated search forum to quickly explore related topics and discussions. Our Intelligent Lockers are available for visitor day storage of luggage and to provide a secure chain of custody for parcels and mail for employees using our hosted shipping and receiving tools. During 2021, we also launched the table-top high-speed and high-fidelity scanner, the Intelliscan Raptor. The Intelliscan Raptor expands our Intelliscan suite of scanners, most of which cater to enterprise and government agency needs. The Intelliscan Raptor combines the capabilities of those larger scanners but at a much lower cost basis, thereby appealing to both a more price sensitive and space constrained market segment.

Human Capital Management ("HCM")

We have onboarded all of our employees to our proprietary human capital management platform, HCM. This platform integrates with our existing offerings and is designed to help an enterprise and its employees manage the data and processes relevant to the entire employment lifecycle from recruitment to retirement. By providing digital management and data tracking for human capital, we enable reduction in administrative overhead and enhanced management of human capital productivity while improving the overall experience. Our human capital management platform is available for sale. HCM has been supplemented by our human resource outsourcing solution, Exela HRS, launched in 2021. Exela HRS includes services such as recruitment, payroll and benefits administration, offered to SMBs and enterprises. Exela's learning management platform, LYNX, is expected to launch as a SaaS offering in Q2 of 2022.

Industry Specific Services and Solutions

While the above-described solutions and services can be leveraged across industries, over the years we have also developed services and solutions for specific industries which help our customers around the world better manage their liquidity. The most significant are summarized below.

Banking and Financial Industry Solutions and Services

Our banking and financial solutions consist of payment, mortgage, enrollment, lending and loan management, governance and information management solutions and accounted for approximately 27% of 2021 revenue. Exela's payment operations and treasury management solutions are designed to improve digital engagement and transaction speed and compliance. We also provide mobile and remote deposit technologies to our banking and financial services customers.

We are one of the largest non-bank processors of payments. We handle many payment channels in addition to checks and credit cards including, automated clearing house (ACH), Faster Payments in UK and Ireland, Single European Payment Area (SEPA), Bank Giro in the Nordics and other payment networks. We perform these services on behalf of banks or their customers. We believe the regulatory environment in many geographies is beginning to allow non-bank payment processors to connect to the payment networks directly such that one can verify funds, confirm payee and settlement of payments and are pursuing a PSP license in the European Union to further expand our payment offerings.

We have extensive experience and technology that we have built over decades and that are in use to serve many banks and companies to process the payments related to both business to business ("B2B") and business to consumer ("B2C") transactions. We develop, use, and sell proprietary integrated receivables processing technology, providing our customers with a solution that consolidates B2B and B2C transactions across many payment channels into a single platform, connected to our XBP network of global buyers and suppliers. We plan to offer this as a branded or as a private label solution to our banking customers giving them the ability to offer advanced treasury solutions with insights from accounts receivable, customer credit worthiness, payment habits, soft collections and delinquent collections.

We add value by automating manual, repetitive processes to improve speed and provide cost efficiencies within a compliant mortgage and lending completion process. Our proprietary mortgage and loan management solutions enable lenders to originate loans and service them with greater efficiency. Our platforms also enable invoice discounting, factoring, payables financing and leverage automation and integration such that traditional lenders and alternate lenders, including peer to peer lenders can provide liquidity to underserved borrowers.

Our key focus is connecting broken billing and payment processes through XBP using secure messaging and established settlement infrastructure. By providing a digital transformation path without heavy integration requirements, we believe we can rapidly improve user experience, reduce postage, print and mail costs, enable faster decisions, and facilitate optimal allocation of capital and risk management for our customers. By using our solutions and services, we believe our banking and financial services customers can better manage their lending book and at a lower cost of ownership.

Our banking solutions help organizations transform compliance, know your customer, anti-money laundering and confirmation of payee checks into a competitive advantage, including accelerated digital on-boarding, complex process automation, screening and monitoring and predictive analytics. Exela can provide these services as an end-to-end solution or as an augmentation of existing banking processes, as a technology license or through our employees to manage a component or an entire process.

Healthcare Industry Solutions and Services for Insurance Companies and Healthcare Providers

Exela's healthcare industry customers include commercial and government sponsored healthcare plans, hospital networks and university hospital systems and large medical distribution systems and pharmacy networks, and accounted for approximately 23% of total revenues in 2021. We serve our customers using our proprietary technology and for some customers combined with their systems.

We bundle our core solutions and services with a suite of healthcare payer specific services such as end-to-end processing of complex transactions, enrollments and credentialing, claims processing, adjudication and payment operations. We specialize in transactions that require multiple layers of validation, supporting documentation processing, reconciliation, and management of exceptions.

We host a proprietary platform that connects providers and payers for claims submissions, acknowledgements or denials of payments and many other interactions covering the complete lifecycle of a claim, which enables a more satisfactory engagement between payers and providers and contributes to improved access to health care and lower administrative costs. Our payer customers often encourage their contracted providers to adopt our digital platforms for overall reduction of claim processing time and cost. We also provide our healthcare provider customers with many services including computer assisted coding, audit and recovery of underpayments, denial and grievances, release of information, and electronic health records. We plan to offer our mobile and web enrollment solutions, appointment scheduling and locating providers with ratings, also include insurance verification, cost of visit estimates and visit pre-approval. We provide some of these services and features on a stand-alone basis and on a more integrated basis.

Insurance Industry Solutions and Services

Exela offers a suite of insurance industry solutions aimed at providing digital engagements and rapid integration of disparate systems and silos. Our insurance industry solutions accounted for approximately 9% of total revenues in 2021. We provide applications and services to facilitate automation and digital transformation for underwriting and

enrollments, premium payments, claims submission, first notification of loss, fraud, waste & abuse monitoring and integrated communications. Our solutions are aimed at improving the customer experience by providing digital pathways and transparency with web portals and integrated communications, while helping to improve quality and risk management.

Public Sector

We provide technology and solutions to public sector customers. Our public sector solutions accounted for approximately 11% of total revenues in 2021. Our mission is to help our public sector customers with their digital journey and meet their objectives of better serving the public. Exela solutions are primarily deployed across pension benefits and administration, tax return processing, payment operations, inter-agency information management and communications with citizens and employees of government institutions.

Our solutions have evolved over time to include digital capabilities and are designed to reduce taxpayer refund waiting time, decrease the potential for tax fraud, and provide reports and data to the relevant stakeholders. Exela also has the infrastructure in place to process payments, perform collection services, handle overflow taxpayer calls, provide e-filing for individual income tax, generate outbound taxpayer notification (traditional and/or electronic notifications), and host other developed solutions.

Commercial, Tech, Manufacturing, and Legal Industries Solutions and Services

For the commercial, technology, manufacturing and legal industries, we primarily provide multi-industry solutions described earlier. For 2021, our commercial industry revenue accounted for approximately 20% of total revenues, our revenues from the technology and manufacturing industry accounted for approximately 6%, while our revenue from the legal industry accounted for approximately 4%.

Historically, the majority of revenue for the above-mentioned industries was generated in the Americas, though we believe there is significant expansion opportunity throughout EMEA and the Asian markets. As we have made investments in our global scale, technology platforms, and business strategy, some of our multi-national customers have expanded our services to other geographies to leverage our international footprint. We believe our value proposition as a single source provider with global platforms and location agnostic operations, positions us as a differentiated partner to our multi-national customers.

With the launch of Smart Office, we have been targeting technology companies in our initial go-to-market approach. We believe technology companies have a heavy focus on employee experience to attract top tier talent, and they often serve as early adopters for new offerings setting trends across other industries, and we believe they will serve as strong references as we expand our Smart Office growth strategy.

Overview of Revenues

Our business consists of three reportable segments:

- *Information and Transaction Processing Solutions ("ITPS")*. The ITPS segment is our largest segment, with \$874.1 million of revenues for the fiscal year ended December 31, 2021, representing 74.9% of our revenues. We generate ITPS revenues primarily from a transaction-based pricing model for the various types of volumes processed, licensing and maintenance fees for technology sales, and a mix of fixed management fee and transactional revenue for document logistics and location services.
- *Healthcare Solutions ("HS")*. The HS segment generated \$217.8 million of revenues for the fiscal year ended December 31, 2021, representing 18.7% of our revenues. We generate HS revenues primarily from a transaction-based pricing model for the various types of volumes processed for healthcare payers and providers.

• Legal & Loss Prevention Services ("LLPS"). The LLPS segment generated \$74.6 million of revenues for the fiscal year ended December 31, 2021, representing 6.4% of our revenues. We generate LLPS revenues primarily based on time and materials pricing as well as through transactional services priced on a per item basis.

Additional financial information for our three business segments is included in Note 19 within our consolidated financial statements.

We provide services to our customers on a global basis. In 2021, our revenues by geography were as follows: \$942.0 million in the United States (80.7% of total revenues), \$205.8 million in EMEA (17.6% of total revenues), and \$18.8 million from the rest of the world (1.6% of total revenues). We present additional geographical financial information in Note 19 within our consolidated financial statements.

Our revenues can be affected by various factors such as our customers' demand pattern for our services. These factors have historically resulted in lower revenues in the third quarter and higher revenues in the fourth quarter. Backlog is not a metric that we use to measure our business.

History and Development of Our Company

Exela is a Delaware corporation that was formed through the strategic combination of SourceHOV Holdings, Inc. ("SourceHOV") a leading global transaction processing company, and Novitex Holding, Inc. ("Novitex"), a cloud-based document outsourcing company, pursuant to a business combination agreement dated February 21, 2017. Formerly known as Quinpario Acquisition Corp. 2 ("Quinpario"), Exela was originally formed as a special purpose acquisition company on July 15, 2014 and completed its initial public offering on January 22, 2015. In conjunction with the completion of the Novitex Business Combination in July 2017, Quinpario was renamed "Exela Technologies, Inc." Exela began trading under the ticker "XELA" on the Nasdaq on July 13, 2017.

The Novitex Business Combination was accounted for as a reverse merger for which SourceHOV was determined to be the accounting acquirer. The acquisition of Novitex was accounted for using the acquisition method. As a result, the financial information for 2017 presented in this Annual Report is not pro forma (unless labeled as such); it includes the financial information and activities for SourceHOV for the entire year ending December 31, 2017, but only reflects the financial information and activities of Novitex for the period following the Novitex Business Combination from July 13, 2017 to December 31, 2017.

On April 10, 2018, Exela completed the acquisition of Asterion International Group, a well-established provider of technology driven business process outsourcing, document management and business process automation across Europe. The acquisition was strategic to expanding Exela's European business.

On November 12, 2019 we announced that our Board of Directors had adopted a debt reduction and liquidity improvement initiative ("Initiative"), the main goals of which was to increase the Company's liquidity by \$125 to \$150 million and to reduce debt by \$150 to \$200 million in the subsequent two years. The Initiative was part of the Company's strategic priority to position the Company for long-term success and increased stockholder value. As part of the Initiative, certain subsidiaries of the Company entered into accounts receivable securitization facilities during 2020 and we consummated the sale of our tax benefits consulting group in March 2020 and our physical records storage and logistics business in July, 2020. The Company will continue to pursue the sale of non-core assets that are not central to the Company's long-term strategic vision.

As of December 31, 2021, the Company had largely met the initial goals of the Initiative by:

- Raising \$407 million of gross equity capital in 2021;
- Reducing total long-term debt by \$454 million in 2021;
- Settling the Appraisal Action; and

• Being on-track to exceed the incremental free cash flow improvement of \$50 million per annum in 2022.

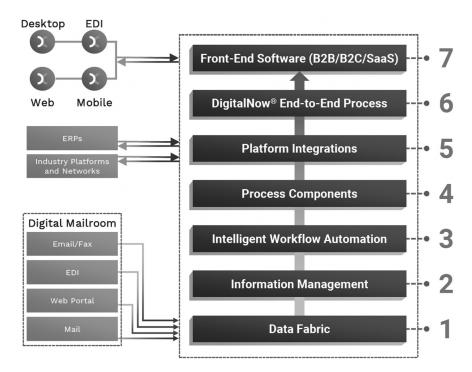
The Company remains focused on realizing the strategic priorities of the Initiative.

Key Business Strategies

Exela business strategy is to use its Digital NowSM model, which aims to accelerate our customers' digital transformation through deployment of our software automation techniques, hosted within a single, cloud hosted platform. Our overarching goal is to provide highest value and lowest cost of ownership. We accomplish this by building scalable systems that are used by our employees to deliver business process automation services globally. The key elements of our growth strategy are described below:

- Expand Penetration of Solution Stack Across Customer Base. We seek to move up what we call "the seven layers of technology enabled solutions and services stack," climbing the value chain from discrete services to end-to-end processes through use of front-end enterprise software. We believe continued deployment of our single sign on portals with on-demand applications will drive expansion of our front-end software (B2B/B2C/SaaS) and integrated offerings.
 - Layer 1 Data Fabric Host, gather, extract all types of structured and unstructured data, digital and analog
 - Layer 2 Information Management Digital classifications, data enhancement and normalization driving downstream processes improvement
 - Layer 3 Intelligent Workflow Automation Digital connectivity and automated decisioning driving productivity and quality
 - Layer 4 Process Components Operations partner for component(s) of larger process, handing off output file for downstream execution
 - Layer 5 Platform Integrations Exela platforms directly connected to customers' core systems, accessed through SSO and common interfaces
 - Layer 6 Digital Now End-to-End Process Full cycle operations and technology for multi-channel process through execution of business outcomes
 - o Layer 7 Front-End Software (B2B/B2C/SaaS) Exela front end applications (branded or private label) directly interfacing with end user experience

See diagram of 7 layers of solutions below:



- Expand relationships with existing customers. We intend to continue aggressively pursuing cross-selling and up-selling opportunities within our existing customer base. With an existing base of over 4,000 customers, we believe we have meaningful opportunities to offer a bundled suite of services and be a "one-stop-shop" for our customers' information and transaction processing needs. Our sales force is organized on an industry basis and utilizes solutions and relationships to better serve our customers across all levels of their organizations. As an example, we now offer a full suite of healthcare-focused solutions by bundling enrollments, policy and plan management, claims processing, audit and recovery services, payment solutions, integrated accounts payable and receivable, medical records management, and unified communication services for payers and providers.
- Expand XBP network of buyers and suppliers. The hundreds of millions of transactions we process globally present a significant opportunity to seamlessly connect all stakeholders with improved experience, lower cost, and value-added services. We intend to expand the scope and scale of services we offer to our customers by leveraging the integration value our existing network provides as we endeavor to further connect buyers and suppliers to communicate and transact digitally.
- Leverage BPA suite across on-site services. Approximately 3,200 of our employees currently work at customers in an on-site capacity. We believe this on-site presence is a competitive differentiator and a valuable asset as we pursue future growth opportunities. We have been deploying our BPA software across these customer locations, and we believe that by offering our customers enhanced productivity and quality through our onsite employees, we will continue to create additional opportunities to expand our footprint and wallet share across their organization. For example, in customers where we provide underwriting support and claims processing, we can enable our onsite employees to accelerate the aggregation and analysis of datasets while also increasing accuracy and automatically flagging deficiencies using our software. By enhancing the productivity and quality of our onsite employees, we believe we will increase the demand from our customers to replicate our processes across their organization, bolstering our cross-sell/up-sell initiatives. By having our BPA suite already approved and deployed within existing onsite engagements, we believe our ability to expand into new lines of business will be streamlined and accelerated.

- Work-from-Anywhere (WFA) enablement We believe the modern workforce will become more globalized, dynamic and distributed, demanding applications that support digital workflows, remote connectivity, productivity optimization and flexible facilities. We plan to continue expanding our WFA suite of enterprise and SMB software such as DMR, Drysign, Exela Remote Notarization and LYNX to meet the evolving needs of our customers and their employees.
- **Pursue new customer opportunities.** We plan to continue to develop new long-term, strategic customer relationships, especially where we have an opportunity to deliver a wide range of our capabilities and can have a meaningful impact on our customers' business outcomes. For example, we plan to dedicate resources within the legal industry in order to pursue opportunities in e-discovery and contract management services.
- Develop additional process capabilities and industry expertise. We will focus on developing additional process capabilities and market expertise for our core industries. We will continue to invest in technology and innovation that will accelerate the build-out of our portfolio of next-generation solutions, such as platform-based descriptive and predictive analytics services for processing flows of "Big Data" to help customers gain better insight into their processes and businesses. As an example, on behalf of our customers, we are deploying Big Data automation platforms to analyze individual consumer behavior and interaction patterns to identify opportunities for revenue enhancement and loss prevention, and configure optimal outreach campaigns to drive sales, loyalty, and profitability.
- Pursue meaningful cost synergy opportunities and accelerate long-term profitability. Due to similar operating infrastructures between SourceHOV and Novitex, we continue to deliver and believe we have additional opportunities across information technology, operations, facilities, and corporate functions to achieve cost savings executable as we approach three years from the closing of the Novitex Business Combination.
- Capitalize on our enhanced scale and operating capacity. We intend to utilize our increased global scale and brand recognition to strengthen our ability to bid on new opportunities. We plan to dedicate more resources to pursue whitespace coverage to expand our range of service offerings and pursue additional cross-selling opportunities. We will also look to use our increased scale and operations expertise to improve utilization of our assets.

Customers

We serve over 4,000 customers across a variety of industries, including over 60% of the Fortune® 100. Our customers are among the leading companies in their respective industries, and many of them are recurring customers that have maintained long-term relationships with us and our predecessor companies.

We have successfully leveraged our relationships with customers to offer extended value chain services, creating stickier customer relationships and increasing overall margins. Customers are increasingly turning to us due to a demonstrated ability to work on large-scale projects, past performance and record of delivery, and deep domain expertise accumulated from years of experience in key verticals. We believe, our stable base of customers and sticky, long-term relationships lead to predictable revenues.

EIM	Healthcare	Banking	Legal	Commercial	Public Sector
100B Multi-Media Transactions Stored Online	700,000 Complex Claims Processed Daily	\$1T+ Deposits Processed Annually	\$20B Funds Distributed	\$600B Invoices Processed Annually	\$500M+ Electronic Medical Records Processed Annually

We maintain a strong mix of diversified customers with low customer concentration. No customer accounts for more than 10% of 2021 revenue. The diversity of our customer base has contributed to the stability and predictability of our revenue streams and cash flows. We have been able to effectively balance our customer mix and reduce dependency on any single customer or vertical by penetrating a diverse set of end markets.

Research and Development

Our ability to continue to compete successfully depends heavily upon our ability to ensure a timely flow of competitive products, services and technologies to the marketplace while also leveraging our domain expertise to demonstrate our understanding in implementing solutions across the industries we serve. Through regular and sustained investment, licensing of intellectual property and acquisition of third-party businesses and technology, we continue to develop new knowledge platforms, applications and supporting service bundles that enhance and expand our existing suite of services.

Our seven-layer technology model requires us to continue to harness our capabilities in each layer and the ultimate measure of success will be how many customers are in each layer. We believe that a greater customer concentration in the top layers will reflect the success of our R&D strategy. Additional financial information regarding our R&D expense is included in Note 2 within our consolidated financial statements.

Intellectual Property

We deploy a combination of internally developed proprietary knowledge platforms, applications and generally available third-party licensed software as part of our scalable and flexible solutions and services. We believe our intellectual property is our competitive strength.

Our platforms aim to enhance information management and workflow processes through automation and process optimization to minimize labor requirements or to improve labor performance. Our decisioning engines have been built with years of deep domain expertise, incorporating hundreds of thousands of customer and industry specific rules which enable efficiency and lowers cost preparation and decisioning of transactions. Our business processes and implementation methodologies are confidential and proprietary and include trade secrets that are important to our business. We own a variety of trademarks and patents, which are registered or pending.

We regularly enter into nondisclosure agreements with customers, business partners, employees, and contractors that require confidential treatment of our information to establish, maintain and enforce our intellectual property rights. Our licensed intellectual properties are generally governed by written agreements of varying durations, including some with fixed terms that are subject to renewal based on mutual agreement. Generally, each agreement may be further extended, and we have historically been able to renew most existing agreements before they expire. We expect these and other similar agreements to be extended so long as it is mutually advantageous to both parties at the time of renewal.

Competition

We believe that the principal competitive factors in providing our solutions include proprietary platforms, industry specific knowledge, quality, reliability and security of service, and price. We are differentiated competitively given our scale of operations, reputation as a trusted partner with deep domain expertise, innovative solutions, and highly integrated technology platforms that provide customers with end-to-end services addressing many aspects of their mission-critical operational processes. We continue to integrate best practice delivery processes into our service-delivery capabilities to improve its quality and service levels and to increase operational efficiencies. The markets in which we serve are competitive with both large and small businesses, as well as global companies:

- Multi-national companies that provide data aggregation, information management and workflow automation services, such as IBM, EMC, OpenText, Hyland, Iron Mountain, Canon, and Ricoh;
- Consulting, discrete process and platform integration service providers such as Fisery, Jack Henry, FIS, Black Knight Financial, Optum, Broadridge Financial Solutions, Computershare, Cognizant, and Accenture;
- Platform and front-end software providers, such as Workday, Salesforce, Blackline and Pega;
- Multi-shore BPO companies, such as Genpact, Cognizant, Exl service, Conduent, Wipro, and WNS; and
- Smaller, niche service providers in specific verticals or geographic markets.

Regulation and Compliance

We handle, directly or indirectly through customer contracts and business associate agreements, a significant amount of information, including personal and health-related information, which results in our being subject to federal, state and local privacy laws, including the Gramm-Leach-Bliley Act, HIPAA and the HITECH Act of 2009. Further, we are subject to the local rules and regulations, including those relating to the handling of information, in the other countries in which we operate. In addition, services in our LLPS segment, though not directly regulated, must be provided in a manner consistent with the relevant legal framework. For example, our bankruptcy claims administration services must be provided in accordance with the requirements and deadlines of the United States Bankruptcy Code and Federal Rules of Civil Procedure. In addition, some of our customers are subject to regulatory oversight, which may result in our being reviewed from time to time by such oversight bodies. Further, as a government contractor, we are subject to associated regulations and requirements.

Changes to existing laws, introduction of new laws, or failure to comply with existing laws that are applicable to us may subject us to, among other things, additional costs or changes to our business practices, liability for monetary damages, fines and/or criminal prosecution, unfavorable publicity, restrictions on our ability to obtain and process information and allegations by our customers and customers that we have not performed our contractual obligations, any of which may have a material adverse effect on profitability and cash flow.

Privacy and Information Security Regulations

Data privacy laws and regulations in the U.S. and foreign countries apply to the access, collection, transfer, use, storage, and destruction of personal information in connection with our services. In the U.S., our financial institution customers are required to comply with privacy regulations imposed under the Gramm-Leach-Bliley Act, in addition to other regulations. As a processor of personal information in our role as a provider of services to financial institutions, we are bound by similar limitations on disclosure of the information received from our customers as apply to the financial institutions themselves. We also perform services for healthcare companies and are, therefore, subject to compliance with laws and regulations regarding healthcare information, including HIPAA in the U.S. We also perform credit-related services and agree to comply with payment card standards, including the PCIDSS. In addition, federal and state privacy

and information security laws, and consumer protection laws, which apply to businesses that collect or process personal information, also apply to our businesses.

Privacy laws and regulations may require notification to affected individuals, federal and state regulators, and consumer reporting agencies in the event of a security breach that results in unauthorized access to, or disclosure of, certain personal information. Privacy laws outside the U.S. may be more restrictive and may require different compliance requirements than U.S. laws and regulations and may impose additional duties on us in the performance of our services.

There has been increased public attention regarding the use of personal information and data transfer, accompanied by legislation and regulations intended to strengthen data protection, information security and consumer and personal privacy. The law in these areas continues to develop and the changing nature of privacy laws in the U.S., the European Union ("E.U") and elsewhere could impact our processing of personal information of our employees and on behalf of our customers. In the E.U. the comprehensive General Data Privacy Regulation (the "GDPR") went into effect in May 2018. The GDPR has introduced significant privacy-related changes for companies operating both in and outside the EU. In the U.S., California has adopted the California Consumer Privacy Act, which went into effect on January 1, 2020, and several states are considering adopting similar laws imposing obligations regarding the handling of personal information. While we believe that we are compliant with our regulatory responsibilities, information security threats continue to evolve resulting in increased risk and exposure. In addition, legislation, regulation, litigation, court rulings, or other events could expose us to increased costs, liability, and possible damage to our reputation.

Human Capital

The continued success of our business is driven by our people. Our senior leadership team has extensive experience within the larger BPO as well as the BPA industries. As we were formed through a series of acquisitions, we have retained an experienced and cohesive leadership team. The combination of our employees with our technology is the backbone of our ability to provide holistic solutions designed to meet the rapidly evolving needs of our customers.

As of December 31, 2021, we had approximately 17,000 total employees, of which approximately 371 are part-time employees. We have a global workforce with a majority of our employees located in Americas and EMEA, and the remainder located in India, the Philippines and China. Our employee count fluctuates from time to time based upon the timing and duration of our engagements. We consider our employees to be the foundation for our growth and success. As such, our future success as an organization depends in part on our ability to attract, train, retain, and motivate qualified personnel. We are also fully committed to developing and fostering a culture of diversity and inclusion, and understand that our ability to identify and hire talented individuals from all backgrounds and perspectives is key to our continued success.

- **Diversity and inclusion**. We believe that a diverse workforce is critical to our success, and we continue to focus on the hiring, retention, and advancement of women and underrepresented populations. Our recent efforts have been focused in three areas: giving back and supporting the social issues impacting our communities and people, expanding our efforts to recruit and hire world-class diverse talent, and identifying strategic partners to accelerate our inclusion and diversity programs.
- Compensation and benefits. We offer a complete set of benefits for our employees, including competitive base salaries and annual cash bonuses, as well as comprehensive health benefits, retirement plans, and a generous time off policy. In addition, we have used targeted equity-based grants with vesting conditions to facilitate retention of personnel, particularly those with critical leadership skills and experience.
- Health, safety, and wellness. Health, safety, and wellness. The success of our business is fundamentally connected to the well-being of our people. Accordingly, we are committed to the health, safety and wellness of our employees. We provide our employees and their families with access to a variety of innovative, flexible, and convenient health and wellness programs. These include benefits that provide protection and security so our people can have peace of mind concerning events that may require time away from work or that impact their financial well-being, benefits that support our people's physical and

mental health by providing tools and resources to help them improve or maintain their health status and encourage engagement in healthy behaviors, and benefits that offer choice, where possible, so our people can customize benefits to meet their needs and the needs of their families. In response to the COVID-19 pandemic, we implemented significant changes that we determined were in the best interest of our employees and their families, as well as the communities in which we operate, and which comply with government regulations. This includes having the vast majority of our employees work from home, while implementing additional safety measures for employees continuing critical on-site work.

- Talent development. We invest significant resources to develop the talent needed to continue to be a leader in our industry. We deliver numerous training opportunities, provide rotational assignment opportunities, have expanded our focus on continuous learning and development, and implemented industry leading methodologies to manage performance, provide feedback and develop talent. Our talent development programs provide employees with the resources they need to help achieve their career goals, build management skills and lead their organizations. We provide a series of employee workshops around the globe that support professional growth and development. Additionally, our manager and employee forum programs provide an ongoing opportunity for employees to practice and apply learning around conversations aligned with our annual review process. We leverage our proprietary learning management system LYNX to provide employees and leaders with quick access to learning resources that are personalized to the individual's development needs.
- Building connections with each other and our communities. We believe that building connections between our employees, their families, and our communities creates a more meaningful, fulfilling and enjoyable workplace. Our employees are passionate about many causes, so our corporate giving and volunteering programs support and encourage employees by engaging with those causes. We are active and involved members in the communities in which our employees live and work, and we promote a culture of volunteering and giving back. Through our #ExelaCares program, in 2021 Exela launched several significant initiatives. We launched exelashop.com, an online portal where anyone can purchase eco-friendly and recycled Exela gear. All net proceeds from exelashop.com are donated back to the #ExelaCares program. In coordination with exelashop.com, we also partnered with the Orthopedic Institute for Children (OIC), in alliance with UCLA Health, to help fund diagnosis, treatment, and rehabilitation of kids all over the world with pediatric musculoskeletal conditions who may otherwise not have access to the necessary care. Our Executive Chairman, Par Chadha and his wife, Sharon, donated \$0.1 million and Exela matched for a total of \$0.3 million. All net proceeds from OIC/Exela branded sales go toward helping OIC accomplish its mission.

We locate our operation centers in areas where the value proposition it offers is attractive relative to other local opportunities, resulting in an engaged educated multi-lingual workforce that is able to make a meaningful global contribution from their local marketplace. We offer our employees a focused set of training programs to increase their skills and leadership capabilities with the goal of creating a long-term funnel of talent to support the Company's continued growth. Additionally, our proprietary platforms enable rapid learning and facilitate knowledge transfer among employees, reducing training time.

Executive Officers

The following table sets forth information concerning our executive officers as of March 16, 2022:

Name	Age	Position
Par Chadha	67	Executive Chairman
Ronald Cogburn	66	Chief Executive Officer
Shrikant Sortur	49	Chief Financial Officer
Suresh Yannamani	56	President
Mark Fairchild	62	President, Exela Smart Office
Srini Murali	49	President, Americas and APAC
Vitalie Robu	50	President, EMEA

Par Chadha is our Executive Chairman and is the founder, Chief Executive Officer and Chief Investment Officer of HGM, a family office, formed in 2001. Mr. Chadha brings over 40 years of experience in building businesses in the Americas, Europe and Asia, including execution of mergers and acquisitions, integration of businesses and public offerings. Mr. Chadha served as our Chairman from the Closing of the Business Combination and most recently became Executive Chairman in September 2021. He also served as Chairman of SourceHOV Holdings, Inc. from 2011 to July 2017 when it was acquired by Exela, and was Chairman of Lason Inc. from 2007 to 2011 until its merger with SourceCorp, a predecessor company of SourceHOV. Mr. Chadha is a Director of HOV Services Limited (NSE:HOVS), a company listed on the National Stock exchange of India, since 2005, and served as its Chairman from 2009 to 2011. Mr. Chadha is co-founder of Rule 14, LLC, an artificial intelligence led automation company formed in 2011. During his career, Mr. Chadha has been a cofounder of technology companies in the fields of metro optical networks, systems-on-silicon, and communications. Mr. Chadha previously participated in director and executive roles in portfolio companies of HGM, and currently holds and manages investments in evolving financial technology, health technology and AI industries. Mr. Chadha holds a B.S. degree in Electrical Engineering from the Punjab Engineering College, India.

Ronald Cogburn is our Chief Executive Officer and served as Chief Executive Officer of SourceHOV from 2013 until the closing of the Novitex Business Combination. Mr. Cogburn has been part of companies that were predecessors to SourceHOV since 1993, bringing over 30 years of diversified experience in executive management, construction claims consulting, litigation support, program management project management, cost estimating, damages assessment and general building construction. Mr. Cogburn has also been a principal of HGM since 2003. Prior to his role as Chief Executive Officer of SourceHOV, Mr. Cogburn was SourceHOV's President, KPO from March 2011 to July 2013. Prior to this role, Mr. Cogburn was the President of HOV Services, LLC from January 2005 to September 2007, providing executive leadership during the company's growth to its IPO on the India Stock Exchange in September 2006.

Mr. Cogburn has a BSCE in Structural Design/Construction Management from Texas A&M University and is a registered Professional Engineer.

Shrikant Sortur is our Chief Financial Officer and served as Executive Vice President, Global Finance from the Novitex Business Combination in 2017 until May 15, 2020. Mr. Sortur served as Senior Vice President, Global Finance of SourceHOV from 2016 until the closing of the Novitex Business Combination. He was responsible for SourceHOV's finance and accounting groups and led financial operations, activities, plans and budgets. Mr. Sortur's career spans more than 19 years of varied experience in financial management, accounting, reporting, and lean operations. Mr. Sortur served in other management roles in predecessor companies to SourceHOV from 2002 until the closing of the Novitex Business Combination. Mr. Sortur also acted as Vice President of Finance of SourceHOV from June 2015 to May 2016. Mr. Sortur acted as Director of Financial Planning and Analysis, TPS from January 2014 to June 2015. Prior to this role, Mr. Sortur was the Director of Financial Planning and Analysis, North America Operations from January 2012 to December 2013. Mr. Sortur acted as Controller for HOV Global from January 2009 to December 2011. Mr. Sortur was a Senior Accounting Manager for HOV Services, LLC / Lason, Inc. from May 2004 to December 2008 and worked for the SourceHOV group as a Manager, Finance & Accounts for Lason India Ltd. from December 2002 to May 2014. From March 1999 to December 2002, Mr. Sortur served as General Manager, Finance at SRM Technologies, a business solutions and technology provider specializing in software design and development, systems integration, web services, enterprise mobilization, and embedded solutions development. From June 1997 to February 1999, Mr. Sortur served as

Junior Manager, Finance and Accounting for Steel Authority of India, a large state-owned steel making company based in New Delhi, India. Mr. Sortur graduated from Osmania University with a bachelor's degree in accounting and is a Certified Public Accountant (CPA), Chartered Accountant (CA), and Certified Management Accountant (CMA).

Suresh Yannamani is our President and served as President, Americas of SourceHOV from 2011 until the closing of the Novitex Business Combination, and has been a part of companies that were predecessors to SourceHOV from 1997 until the closing of the Novitex Business Combination. Mr. Yannamani oversees the sales and operations and plays a large part in scaling the transaction processing solutions practice and enterprise solution strategy for healthcare, financial services and commercial industries. Mr. Yannamani was also President of HOV Services, LLC from 2007 to 2011, serving customers in the healthcare, financial services, insurance and commercial industries. Mr. Yannamani was the Executive Vice President of BPO services for Lason from 1997 to 2007 prior to its acquisition by HOV Services, LLC. Mr. Yannamani also served in management roles at IBM from 1995 to 1997, managing the design, development, and implementation of financial management information systems for the public sector and worked for Coopers & Lybrand as a consultant in public audits from 1992 to 1994. Mr. Yannamani has a bachelor's degree in Chemistry from the University of London and holds an MBA from Eastern Michigan University.

Mark D. Fairchild is our President, Exela SmartOffice and served as President of Exela Enterprise Solutions from the Novitex Business Combination until January 2019 and prior to that served as President, Europe, of SourceHOV from the merger of BancTec and SourceHOV in 2014, having served in management roles at BancTec since 1985. With more than 30 years of executive experience in the financial services industry, Mr. Fairchild specializes in global account management, transaction processing services, software solutions and hardware technology products. In 2005, Mr. Fairchild was appointed Chief Technology Officer of BancTec and was responsible for the company's software and hardware products, manufacturing and internal IT services until 2014. Prior to this role, Mr. Fairchild acted as Vice President for International Operations of BancTec from 2001 to 2005 and VP of European Operations from 1998 to 2001. In his role as International Systems Director from 1991 to 1998, Mr. Fairchild led the European software teams, implementing payment platforms throughout the region. As Director of Engineering of BancTec from 1989 to 1991, Mr. Fairchild led the research and development team that introduced a new high-speed digital image processing system that formed the base of BancTec's ImageFIRST product portfolio. Mr. Fairchild joined BancTec as a Project Manager, a position he held from 1985 to 1986. He began his career as a software developer at British Aerospace, where he worked from 1981 to 1985. Mr. Fairchild graduated with honors from Manchester University with a bachelor's degree in aeronautical engineering and holds an MBA from London Business School.

Srini Murali is our President, Americas and APAC and served as Chief Operating Officer Americas and APAC from the Novitex Business Combination until January 2019. He is responsible for all sales, operations and business strategy functions across the Americas and Asia Pacific. Prior to the Novitex Business Combination, Mr. Murali served as Senior Vice President, Operations for the Americas and APAC regions for SourceHOV, creating global operating strategies, developing client relationships, and overseeing compliance. Mr. Murali has been a part of predecessor companies to SourceHOV since 1993. During his tenure, Mr. Murali has held analysis, product development, IT, and operational roles. In 2010, Mr. Murali took on a broader scope of responsibility as SourceHOV's Senior Vice President of Global Operations and IT. Mr. Murali has served in executive-level leadership roles at companies that preceded SourceHOV since 2007, when he was appointed Vice President of IT and Technology. Prior to these management roles, Mr. Murali served as Director of Information Technology for Lason from 2002 to 2007, and as an Application Development Manager for Lason from 1998 to 2002. Before joining Lason, Mr. Murali worked as a Systems Engineer for Vetri Systems from 1996 to 1998. Mr. Murali graduated with a bachelor's degree in mathematics and statistics from Loyola College, Chennai, and earned an MBA from Davenport University, Michigan.

Vitalie Robu is our President, EMEA and served as Chief Operating Officer, EMEA from the Novitex Business Combination until January 2019. Mr. Robu is responsible for all sales, operations and business strategy functions across Europe, the Middle East and Africa. Mr. Robu specializes in transaction processing services, technology products, and software solutions, and has over 20 years of international management experience in the private and public sectors. Prior to the Novitex Business Combination, he served as Senior Vice President, Operations for the European region of SourceHOV from 2014. From 2010 to 2014, Mr. Robu held the position of President and Executive Director of

DataForce UK, a business process outsourcing and software provider that was part of SourceHOV. Prior to joining the SourceHOV group, Mr. Robu served as Manager of Investment and Insurance Products for Citibank EMEA in London from 2007 to 2010. Mr. Robu has degrees in International Relations from the National School for Political Studies, Bucharest and Physics from the State University of Moloves, and earned an MBA from IMD — International Institute for Management Development, Lausanne.

Reverse Stock Split

At the 2020 Annual Meeting, our stockholders authorized our Board of Directors, in its discretion, to amend our Second Amended and Restated Certificate of Incorporation (the "COI") to effect a reverse split of our outstanding Common Stock at a ratio between one-for-three and one-for-ten, with such final ratio to be determined by the Board of Directors following the special meeting (the "Reverse Stock Split"). On January 22, 2021, the Board of Directors determined to set the Reverse Stock Split ratio at one-for-three and approved the final form of the certificate of amendment to our COI to effectuate the Reverse Stock Split, which was filed with the Secretary of State of the State of Delaware on January 25, 2021. The Reverse Stock Split became effective in accordance with the terms of the certificate of amendment at 5:00 p.m. Eastern Time on that date, at which time every three (3) shares of Common Stock issued and outstanding automatically combined into one (1) share of issued and outstanding Common Stock, without any change in the par value per share. Fractional shares were not issued as a result of the Reverse Stock Split. Stockholders who would otherwise have been entitled to a fractional share of Common Stock instead received cash in lieu of fractional shares based on the closing sales price of the Company's Common Stock as quoted on the Nasdaq on January 25, 2021.

The Reverse Stock Split resulted in a proportionate adjustment to the per share exercise price and the number of shares of Common Stock issuable upon the exercise of our outstanding stock options and warrants, as well as the number of shares of Common Stock eligible for issuance under the Company's 2018 Stock Incentive Plan. In addition, the conversion rate of our preferred stock was equitably adjusted following the Reverse Stock Split, such that the conversion rate is now 0.3030 (previously 0.9090) and the Conversion Price is \$26.40 (previously \$8.80), with the effect that immediately following the Reverse Stock Split, each share of Preferred Stock converts into 1/3rd of the number of shares of Common Stock into which it was convertible immediately prior to Reverse Stock Split. Similarly, as a result of the Reverse Stock Split, the number of shares of Common Stock issuable on exercise of each of our warrants has been decreased in proportion to such decrease in outstanding shares of Common Stock. As a result, each warrant previously exercisable for one-half a share at \$5.75 per half share (\$11.50 per share), is now exercisable for one-sixth of a share at \$5.75 per one-sixth of a share (\$34.50 per share).

Except as otherwise indicated, all share and per share information herein gives pro forma effect to the Reverse Stock Split.

Available Information

Our website address is www.exelatech.com. We are not including the information provided on our website as a part of, or incorporating it by reference into, this Annual Report. We make available free of charge (other than an investor's own internet access charges) through our website our annual reports on Form 10-K, quarterly reports on Form 10-Q, current reports on Form 8-K, and amendments to these reports, as soon as reasonably practicable after we electronically file such material with, or furnish such material to, the Securities and Exchange Commission (the "SEC"). In addition, we make available our code of ethics entitled "Global Code of Ethics and Business Conduct" free of charge through our website. We intend to post on our website all disclosures that are required by law or Nasdaq listing standards concerning any amendments to, or waivers from, any provision of our code of ethics.

The SEC maintains an internet site that contains reports, proxy and information statements and other information regarding issuers that file electronically with the SEC at www.sec.gov. The information contained on the websites referenced in this Annual Report is not incorporated by reference into this filing.

ITEM 1A. RISK FACTORS

In addition to the other information contained in this Annual Report, the following risks impact our business and operations. These risk factors are not exhaustive and all investors are encouraged to perform their own investigation with respect to our business, financial condition and prospects.

Risks Related to our Business

We have substantial indebtedness and other obligations and any failure to meet our debt service obligations or restrictive covenants would have a material adverse effect on our business, financial condition, cash flows and results of operation and could cause the market value of our Common Stock to decline.

As of December 31, 2021, we had approximately \$1.1 billion of long-term debt, excluding current maturities. While the Company seeks to repay and/or refinance a material portion of its indebtedness, there can be no assurance that such plan will be successful in whole or in part and, even if the plan is successful, we will still have a substantial amount of indebtedness outstanding.

Our indebtedness and other obligations could: require a substantial portion of cash flow from operations to be dedicated to servicing our indebtedness, thereby reducing our ability to use cash flow from operations to fund operations, capital expenditures, and future business opportunities; increase the risks of adverse consequences resulting from a breach of any indebtedness agreement, including, for example, a failure to make required payments of principal or interest due to failure of our business to perform as expected; decrease our ability to obtain additional financing for working capital, capital expenditures, general corporate or other purposes; limit our flexibility to make acquisitions; require non-strategic divestitures; increase our cash requirements to support the payment of interest; limit our flexibility in planning for, or reacting to, changes in our business and our industry; and increase our vulnerability to adverse changes in general economic and industry conditions.

Our ability to make payments of principal and interest on our indebtedness and our ability to comply with financial covenants in our various debt agreements depends upon our future performance, which will be subject to general economic conditions and financial, business and other factors affecting our consolidated operations, many of which are beyond our control. If we are unable to generate sufficient cash flow from operations in the future to service our debt and meet our other cash requirements, we may be required, among other things: to seek additional financing in the debt or equity markets; to refinance or restructure all or a portion of our indebtedness; to sell certain of our assets, to the extent permitted under our indebtedness agreements; or to reduce or delay planned capital or operating expenditures. Our ability to restructure or refinance our debt will depend on the capital markets and our financial condition at such time. Any refinancing of our debt could be at higher interest rates and may require us to comply with more onerous covenants, which could further restrict our business operations. In addition, any such financing, refinancing or sale of assets might not be available at all or on economically favorable terms. Our inability to generate sufficient cash flow to satisfy our debt service obligations or to refinance our obligations on commercially reasonable terms could have a material adverse effect on our business, financial condition, cash flows and results of operations and could cause the market value of our Common Stock to decline.

Our future profitability and ability to sustain positive cash flow is uncertain.

Our future profitability depends on, among other things, our ability to generate revenue in excess of our expenses. However, we have significant and continuing fixed costs relating to the maintenance of our assets and business, including debt service requirements, which we may not be able to reduce adequately to sustain such profitability if our revenue decreases. Our future profitability also may be impacted by non-cash charges such as stock-based compensation charges and potential impairment of goodwill, which will negatively affect our reported financial results. Even if we achieve profitability on an annual basis, we may not be able to achieve profitability on a quarterly basis. You should not consider prior revenue growth as indicative of our future performance. In fact, in future quarters, we may not have any revenue growth or our revenue could decline. We may incur significant losses in the future for a number of reasons and risks described elsewhere herein and we may encounter unforeseen expenses, difficulties, complications, delays and other unknown events.

Our ability to generate positive cash flow depends on our ability to generate collections from sales in excess of our cash expenditures. Our ability to generate and collect on sales can be negatively affected by many factors, including but not limited to our inability to convince new customers to use our services or existing customers to renew their contracts or use additional services; the lengthening of our sales cycles and implementation periods; changes in our customer mix; a decision by any of our existing customers to cease or reduce using our services; failure of customers to pay our invoices on a timely basis or at all; a failure in the performance of our solutions or internal controls that adversely affects our reputation or results in loss of business; the loss of market share to existing or new competitors; the failure to enter or succeed in new markets; regional or global economic conditions or regulations affecting perceived need for or value of our services; or our inability to develop new offerings, expand our offerings or drive adoption of our new offerings on a timely basis and thus potentially not meeting evolving market needs.

We anticipate that we will incur increased sales and marketing and general and administrative expenses as we continue to diversify our business into new industries and geographic markets. Our business will also require significant amounts of working capital to support our growth. We may not achieve collections from sales to offset these anticipated expenditures sufficient to maintain positive future cash flow. In addition, we may encounter unforeseen expenses, difficulties, complications, delays and other unknown events that cause our costs to exceed our expectations. An inability to generate positive cash flow may decrease our long-term viability.

In 2020, we restated certain of our previously issued consolidated financial statements, which resulted in unanticipated costs and may affect investor and customer confidence and raise reputational issues.

In 2020, we restated our consolidated financial statements and related disclosures for the years ended December 31, 2018 and December 31, 2017 and restated each of the quarterly periods for the nine months ended September 30, 2019 and for the year ended December 31, 2018. As a result, we incurred unanticipated costs for accounting and legal fees in connection with or related to the restatement, and have become subject to a number of additional risks, costs and uncertainties, including the risk of related litigation. On March 23, 2020, a class action litigation relating to, among other things, the restatement was filed, and on January 21, 2022, our motion to dismiss the litigation was denied. The restatement also increased the risk of adverse actions by governmental agencies and regulatory bodies. We could face monetary judgments, penalties or other sanctions. If any such actions occur, they may, regardless of the outcome, consume a significant amount of management's time and attention and may result in additional legal, accounting, insurance and other costs. If we do not prevail in any such proceedings, we could be required to pay damages or settlement costs. Each of these occurrences may affect investor and customer confidence in the accuracy of our financial disclosures and raise reputational issues for our business, and could have a material adverse effect on our business, results of operations, financial condition and stock price.

We have recorded significant goodwill impairment charges and may be required to record additional charges to future earnings if our goodwill or intangible assets become impaired.

As of December 31, 2021, our goodwill balance was \$358.3 million which represented 34.6% of total consolidated assets. We are required under GAAP to review our intangible assets for impairment when events or changes in circumstances indicate the carrying value may not be recoverable. Goodwill is required to be tested for impairment at least annually. Factors that may be considered a change in circumstances indicating that the carrying value of our intangible assets and/or goodwill may not be recoverable include a decline in stock price and market capitalization, slower growth rates in our industry or our own operations, and/or other materially adverse events that have implications on the profitability of our business or business segments. We may be required to record additional charges to earnings during the period in which any impairment of our goodwill or other intangible assets is determined which could have a material adverse impact on our results of operations. Even though these charges may be non-cash items and may not have an immediate impact on our liquidity, the fact that we report charges of this nature could contribute to negative market perceptions about us or our securities, including our Common Stock.

The HGM Group has significant influence over us and our corporate governance.

Our Executive Chairman, Par Chadha, our director, Ms. Sharon Chadha, and several of our other executives have affiliations with the HGM Group, which may be deemed to be the largest beneficial owner of our Common Stock.

So long as the HGM Group owns or controls a significant percentage of outstanding voting power, it will have the ability to strongly influence all corporate actions requiring stockholder approval, including the election and removal of directors and the size of our board of directors, any amendment of our certificate of incorporation or bylaws, or the approval of any merger or other significant corporate transaction, including a sale of substantially all of our assets. In addition, pursuant to the terms of the Director Nomination Agreement, the HGM Group has certain nomination rights with respect to our board of directors and consent rights over certain of our corporate actions.

Additionally, the HGM Group's interests may not align with the interests of our other stakeholders. The HGM Group is in the business of making investments in companies and may acquire and hold interests in businesses that compete directly or indirectly with us. The HGM Group may also pursue acquisition opportunities that may be complementary to our business, and, as a result, those acquisition opportunities may not be available to us. In addition, our certificate of incorporation provides that we renounce any interest or expectancy in the business opportunities of the HGM Group and that it shall not have any obligation to offer to us those opportunities unless presented to one of our directors or officers in his or her capacity as a director or officer of Exela.

Certain of our contracts are subject to termination rights, audits and/or investigations, which, if exercised, could negatively impact our reputation and reduce our ability to compete for new contracts and have an adverse effect on our business, results of operations and financial condition.

Many of our customer contracts may be terminated by our customers without cause and without any fee or penalty, with only limited notice. Any failure to meet a customer's expectations, as well as factors beyond our control, including a customer's financial condition, strategic priorities, or mergers and acquisitions, could result in a cancellation or non-renewal of such a contract or a decrease in business provided to us and cause our actual results to differ from our forecasts. We may not be able to replace a customer that elects to terminate or not renew its contract with us, which would reduce our revenues.

In addition, a portion of our revenues is derived from contracts with the U.S. federal and state governments and their agencies and from contracts with foreign governments and their agencies. Government entities typically finance projects through appropriated funds. While these projects are often planned and executed as multi-year projects, government entities usually reserve the right to change the scope of, or terminate, these projects for lack of approved funding and/or at their convenience. Changes in government or political developments, including budget deficits, shortfalls or uncertainties, government spending reductions (e.g., during a government shutdown) or other debt or funding constraints could result in lower governmental sales and in our projects being reduced in price or scope or terminated altogether, which also could limit our recovery of incurred costs, reimbursable expenses and profits on work completed prior to the termination. The public procurement environment is unpredictable and this could adversely affect our ability to perform work under new and existing contracts. Also, our government business is subject to the risk that one or more of our potential contracts or contract extensions may be diverted by the contracting agency to a small or disadvantaged or minority-owned business pursuant to set-aside programs may be bundled into large multiple award contracts for very large businesses. These risks can potentially have an adverse effect on our revenue growth and profit margins.

Moreover, government contracts are generally subject to audits and investigations by government agencies. If the government finds that it was inappropriately charged any costs to a contract, the costs are not reimbursable or, if already reimbursed, the cost must be refunded to the government. Additionally, if the government discovers improper or illegal activities or contractual non-compliance (including improper billing), we may be subject to various civil and criminal penalties and administrative sanctions, which may include termination of contracts, forfeiture of profits, suspension of payments, fines and suspensions or debarment from doing business with the government. Any resulting penalties or sanctions could be substantial. Further, the negative publicity that could arise from any such penalties, sanctions or findings in such audits or investigations could have an adverse effect on our reputation in the industry and reduce our ability to compete for new contracts and could materially adversely affect our results of operations and financial condition.

Our Common Stock may be delisted from Nasdaq.

Our Common Stock is currently listed for trading on the Nasdaq, and the continued listing of our Common Stock on the Nasdaq is subject to our compliance with a number of listing standards, including the \$1.00 minimum bid price requirement for continued listing on the Nasdaq under Rule 5550(a)(2) of the Nasdaq Listing Rules and Nasdaq Listing Rule 5250(c)(1), which requires timely filing of periodic reports with the SEC. During 2022, we failed to meet the requirement that our minimum bid price exceed \$1.00 for at least 30 consecutive business days and received a letter from Nasdaq regarding the infraction. There can be no assurance that we will remedy and continue to satisfy this and other continuing listing requirements and remain listed on the Nasdaq, and in order to do so we may have to effect one or more additional reverse stock splits. If our Common Stock were no longer listed on the Nasdaq, investors might only be able to trade on one of the over-the-counter markets. This would impair the liquidity of our Common Stock not only in the number of shares that could be bought and sold at a given price, which might be depressed by the relative illiquidity, but also through delays in the timing of transactions and reduction in media coverage. In addition, we could face significant material adverse consequences, including: a limited availability of market quotations for our securities; a limited amount of news and analyst coverage for us; and a decreased ability to issue additional securities or obtain additional financing.

Downgrades in our credit ratings could impact our ability to access capital and materially adversely affect our business, financial condition and results of operations.

Credit rating agencies continually review their ratings for the companies that they follow, including us. Credit rating agencies also evaluate the industries in which we and our affiliates operate as a whole and may change their credit rating for us based on their overall view of such industries. There can be no assurance that any rating assigned to our currently outstanding public debt securities will remain in effect for any given period of time or that any such ratings will not be further lowered, suspended or withdrawn entirely by a rating agency if, in that rating agency's judgment, circumstances so warrant.

A further downgrade of our credit ratings could, among other things:

- limit our ability to access capital or otherwise adversely affect the availability of other new financing on favorable terms, if at all;
- result in more restrictive covenants governing the terms of any future indebtedness that we may incur;
- cause us to refinance indebtedness with less favorable terms and conditions, which debt may require collateral and restrict, among other things, our ability to pay distributions or repurchase shares;
- increase our cost of borrowing;
- adversely affect the market price of our outstanding debt securities; and
- impair our business, financial condition and results of operation.

We may not always offset increased costs with increased fees under long-term contracts.

The pricing and other terms of our customer contracts, particularly our long-term contact center agreements, are based on estimates and assumptions we make at the time we enter into these contracts. These estimates reflect our best judgments regarding the nature of the engagement and our expected costs to provide the contracted services and could differ from actual results. Not all our larger long-term contracts allow for escalation of fees as our cost of operations increase and those that allow for such escalations do not always allow increases at rates comparable to increases that we experience. If and where we cannot negotiate long-term contract terms that provide for fee adjustments to reflect increases in our cost of service delivery, our business, financial conditions, and results of operation would be materially impacted.

Our business process automation solutions often require long selling cycles and long implementation periods that may result in significant upfront expenses that may not be recovered.

We often face long selling cycles to secure new contracts for our business process automation solutions. If we are successful in obtaining an engagement, the selling cycle can be followed by a long implementation period during which we plan our services in detail and demonstrate to the customer our ability to successfully integrate our solutions

with the customer's internal operations. Our customers may experience delays in obtaining internal approvals or delays associated with technology or system implementations which can further lengthen the selling cycle or implementation period, and certain engagements may also require a ramping up period after implementation before we can commence providing our services. Even if we succeed in developing a relationship with a potential customer and begin to discuss the services in detail, the potential customer may choose a competitor or decide to retain the work in-house prior to the time a contract is signed. In addition, once a contract is signed, we sometimes do not begin to receive revenue until completion of the implementation period and our solution is fully operational. The extended lengths of our selling cycles and implementation periods can result in the incurrence of significant upfront expenses that may never result in profits or may result in profits only after a significant period of time has elapsed, which may negatively impact our financial performance. For example, we generally hire new employees to provide services in connection with certain large engagements once a new contract is signed. Accordingly, we may incur significant costs associated with these hires before we collect corresponding revenues. Our inability to obtain contractual commitments after a selling cycle, maintain contractual commitments after the implementation period or limit expenses prior to the receipt of corresponding revenue may have a material adverse effect on our business, results of operations and financial condition.

We face significant competition from U.S.-based and non-U.S.-based companies and from our customers who may elect to perform their business processes in-house.

Our industry is highly competitive, fragmented and subject to rapid change. We compete primarily against large multi-national information technology companies, focused BPO companies based in offshore locations, BPO divisions of information technology companies located in India, other BPO and BPA and consulting providers that focus on the legal sector and the in-house capabilities of our customers and potential customers. These competitors may include entrants from adjacent industries or entrants in geographic locations with lower costs than those in which we operate.

Some of our competitors have greater financial, marketing, technological or other resources, larger customer bases and more established reputations or brand awareness than we do. In addition, some of our competitors who do not have, or have limited, global delivery capabilities may expand their delivery centers to the countries in which we operate or increase their capacity in lower cost geographies, which could result in increased competition. Some of our competitors may also enter into strategic or commercial relationships among themselves or with larger, more established companies in order to benefit from increased scale and enhanced scope capabilities or enter into similar arrangements with potential customers. Further, we expect competition to intensify in the future as more companies enter our markets and customers consolidate the services they require among fewer vendors. Increased competition, our inability to compete successfully against competitors, pricing pressures or loss of market share could result in reduced operating margins, which could adversely affect our business, results of operations and financial condition.

Our industry is characterized by rapid technological change and failure to compete successfully within the industry and address rapid technological change could adversely affect our results of operations and financial condition.

The process of developing new services and solutions is inherently complex and uncertain. It requires accurate anticipation of customers' changing needs and emerging technological trends. We must make long-term investments and commit significant resources before knowing whether these investments will eventually result in services that achieve customer acceptance and generate the revenues required to provide desired returns. If we fail to accurately anticipate and meet our customers' needs through the development of new technologies and service offerings or if our new services are not widely accepted, we could lose market share and customers to our competitors and that could materially adversely affect our results of operations and financial condition.

More specifically, the business process solutions industry is characterized by rapid technological change, evolving industry standards and changing customer preferences. The success of our business depends, in part, upon our ability to develop technology and solutions that keep pace with changes in our industry and the industries of our customers. Although we have made, and will continue to make, significant investments in the research, design and development of new technology and platforms-driven solutions, we may not be successful in addressing these changes on a timely basis or in marketing the changes we implement. In addition, products or technologies developed by others may render our services uncompetitive or obsolete. Failure to address these developments could have a material adverse effect on our business, results of operations and financial condition.

In addition, existing and potential customers are actively shifting their businesses away from paper-based environments to electronic environments with reduced needs for physical document management and processing. This shift may result in decreased demand for the physical document management services we provide such that our business and revenues may become more reliant on technology-based services in electronic environments, which are typically provided at lower prices compared to physical document management services. Though we have solutions for customers seeking to make these types of transitions, a significant shift by our customers away from physical documents to non-paper based technologies, whether now existing or developed in the future, could adversely affect our business, results of operation and financial condition.

Also, some of the large international companies in the industry have significant financial resources and compete with us to provide document processing services and/or business process services. We compete primarily on the basis of technology, performance, price, quality, reliability, brand, distribution and customer service and support. Our success in future performance is largely dependent upon our ability to compete successfully, to promptly and effectively react to changing technologies and customer expectations and to expand into additional market segments. To remain competitive, we must develop services and applications; periodically enhance our existing offerings; remain cost efficient; and attract and retain key personnel and management. If we are unable to compete successfully, we could lose market share and important customers to our competitors and that could materially adversely affect our results of operations and financial condition.

We rely, in some cases, on third-party hardware and software, which could cause errors or failures of our services and could also result in adverse effects for our business and reputation if these third-party services fail to perform properly or are no longer available.

Although we developed our platform-driven solutions internally, we rely, in some cases, on third-party hardware and software in connection with our service offerings which we either purchase or lease from third-party vendors. We are generally able to select from a number of competing hardware and software applications, but the complexity and unique specifications of the hardware or software makes design defects and software errors difficult to detect. Any errors or defects in third-party hardware or software incorporated into our service offerings, may result in a delay or loss of revenue, diversion of resources, damage to our reputation, the loss of the affected customer, loss of future business, increased service costs or potential litigation claims against us.

Further, this hardware and software may not continue to be available on commercially reasonable terms or at all. Any loss of the right to use any of this hardware or software could result in delays in the provisioning of our services, which could negatively affect our business until equivalent technology is either developed by us or, if available, is identified, obtained and integrated. In addition, it is possible that our hardware vendors or the licensors of third-party software could increase the prices they charge, which could have a material adverse impact on our results of operations. Further, changing hardware vendors or software licensors could detract from management's ability to focus on the ongoing operations of our business or could cause delays in the operations of our business.

Some of the work we do involves greater risks than other types of claims processing or document management engagements.

We provide certain business process solutions for customers that, for financial, legal or other reasons, may present higher risks compared to other types of claims processing or document management engagements. Examples of higher risk engagements include, but are not limited to:

- class action and other legal distributions involving significant sums of money;
- economic analysis and expert testimony in high stakes legal matters; and
- engagements where we receive or process sensitive data, including personal consumer or private health information.

While we attempt to identify higher risk engagements and customers and mitigate our exposure by taking certain preventive measures and, where necessary, turning down certain engagements, these efforts may be ineffective and an actual or alleged error or omission on our part, the part of our customer or other third parties or possible fraudulent activity in one or more of these higher-risk engagements could result in the diversion of management

resources, damage to our reputation, increased service costs or impaired market acceptance of our services, any of which could negatively impact our business and our financial condition.

Our business could be materially and adversely affected if we do not protect our intellectual property or if our services are found to infringe on the intellectual property of others.

Our success depends in part on certain methodologies and practices we utilize in developing and implementing applications and other proprietary intellectual property rights. In order to protect such rights, we rely upon a combination of nondisclosure and other contractual arrangements, as well as trade secret, copyright, trademark and patent laws. We also generally enter into confidentiality agreements with our employees, customers and potential customers and limit access to and distribution of our proprietary information. There can be no assurance that the laws, rules, regulations and treaties in effect in the U.S., India and the other jurisdictions in which we operate and the contractual and other protective measures we take are adequate to protect us from misappropriation or unauthorized use of our intellectual property, or that such laws will not change. There can be no assurance that the resources invested by us to protect our intellectual property will be sufficient or that our intellectual property portfolio will adequately deter misappropriation or improper use of our technology, and our intellectual property rights may not prevent competitors from independently developing or selling products and services similar to or duplicative of ours. We may not be able to detect unauthorized use and take appropriate steps to enforce our rights, and any such steps may be costly and unsuccessful. Infringement by others of our intellectual property, including the costs of enforcing our intellectual property rights, may have a material adverse effect on our business, results of operations and financial condition. We could also face competition in some countries where we have not invested in an intellectual property portfolio. If we are not able to protect our intellectual property, the value of our brand and other intangible assets may be diminished, and our business may be adversely affected. Further, although we believe that we are not infringing on the intellectual property rights of others, claims may nonetheless be successfully asserted against us in the future, and we may be the target of enforcement of patents or other intellectual property by third parties, including aggressive and opportunistic enforcement claims by non-practicing entities. Regardless of the merit of such claims, responding to infringement claims can be expensive and timeconsuming. If we are found to infringe any third-party rights, we could be required to pay substantial damages or we could be enjoined from offering some of our products and services. The costs of defending any such claims could be significant, and any successful claim may require us to modify our services. The value of, or our ability to use, our intellectual property may also be negatively impacted by dependencies on third parties, such as our ability to obtain or renew on reasonable terms licenses that we need in the future, or our ability to secure or retain ownership or rights to use data in certain software analytics or services offerings. Any such circumstances may have a material adverse effect on our business, results of operations and financial condition.

We generate a significant portion of our revenues from a small number of customers, and any loss of business from these customers could materially reduce our revenues.

We have derived, and believe that in the foreseeable future we will continue to derive, a significant portion of our revenues from a small number of customers. While we have no one customer that accounts for more than 10% of our revenue, for each of the years ended December 31, 2021 and 2020, our ten largest customers accounted for approximately 26% of our revenues. Our ability to maintain close relationships with these and other major customers is essential to the growth and profitability of our business. However, the volume of work performed for a specific customer is likely to vary from year to year. A major customer in one year may not provide the same level of revenues for us in any subsequent year and there can be no assurance that any customer will extend or renew its contract with us. The business process solutions we provide to our customers, and the revenues and net income from those services, may decline or vary as the type and quantity of services we provide change over time. Furthermore, our reliance on any individual customer for a significant portion of our revenues may give that customer a certain degree of pricing leverage against us when negotiating contracts and terms of service.

In addition, a number of factors other than our performance could cause the loss of or reduction in business or revenues from a customer, and these factors are not predictable. For example, a customer may decide to reduce spending on business process solutions from us due to a challenging economic environment or other factors, both internal and external, relating to our business. These factors may include corporate restructuring, pricing pressure, changes to our outsourcing strategy, switching to another BPO provider or returning work in-house or other changes in a customer's

prospects or profitability. The risk of customer loss may be heightened as a result of recent economic volatility due to the COVID-19 pandemic. The loss of any of our major customers, or a significant decrease in the volume of work they give to us or the price at which we are able to provide our services to them, could materially adversely affect our revenues and thus our results of operations.

Our revenues are highly dependent on a limited number of industries, and any decrease in demand for business process solutions in these industries could reduce our revenues and adversely affect the results of operations.

A substantial portion of our revenues are derived from three specific industry based segments: ITPS, HS, and LLPS. Customers in ITPS accounted for 74.9% and 77.8% of our revenues in 2021 and 2020, respectively. Customers in HS accounted for 18.7% and 16.9% of our revenues in 2021 and 2021, respectively. Customers in LLPS accounted for 6.4% and 5.3% of our revenues in 2021 and 2020, respectively. Our success largely depends on continued demand for our services from customers in these segments, and a downturn or reversal of the demand for business process solutions in any of these segments, or the introduction of regulations that restrict or discourage companies from engaging our services, could materially adversely affect our business, financial condition and results of operations. For example, consolidation in any of these industries or combinations or mergers, particularly involving our customers, may decrease the potential number of customers for our services. We have been affected by the worsening of economic conditions and significant consolidation in the financial services industry and continuation of this trend may negatively affect our revenues and profitability. The COVID-19 pandemic, may lead to further increased consolidation in the financial services industry as larger, better capitalized competitors will be in a stronger position to withstand prolonged periods of economic downturn and sustain their business through the financial volatility.

We derive significant revenue and profit from commercial and government contracts awarded through competitive bidding processes, including renewals, which can impose substantial costs on us, and we will not achieve revenue and profit objectives if we fail to accurately and effectively bid on such projects.

Many of these contracts are extremely complex and require the investment of significant resources in order to prepare accurate bids and proposals. Competitive bidding imposes substantial costs and presents a number of risks, including: (i) the substantial cost and managerial time and effort that we spend to prepare bids and proposals for contracts that may or may not be awarded to us; (ii) the need to estimate accurately the resources and costs that will be required to implement and service any contracts we are awarded, sometimes in advance of the final determination of their full scope and design; (iii) the expense and delay that may arise if our competitors protest or challenge awards made to us pursuant to competitive bidding and the risk that such protests or challenges could result in the requirement to resubmit bids and in the termination, reduction or modification of the awarded contracts; and (iv) the opportunity cost of not bidding on and winning other contracts we might otherwise pursue. If our competitors protest or challenge an award made to us on a government contract, the costs to defend such an award may be significant and could involve subsequent litigation that could take years to resolve.

Our profitability is dependent upon our ability to obtain adequate pricing for our services and to improve our cost structure.

Our success depends on our ability to obtain adequate pricing for our services. Depending on competitive market factors, future prices we obtain for our services may decline from previous levels. If we are unable to obtain adequate pricing for our services, it could materially adversely affect our results of operations and financial condition. In addition, our contracts are increasingly requiring tighter timelines for implementation as well as more stringent service level metrics. This makes the bidding process for new contracts much more difficult and requires us to adequately consider these requirements in the pricing of our services.

We regularly review our operations with a view towards reducing our cost structure, including, without limitation, reducing our employee base, exiting certain businesses, improving process and system efficiencies and outsourcing some internal functions. We, from time to time, engage in restructuring actions to reduce our cost structure. If we are unable to continue to maintain our cost base at or below the current level and maintain process and systems changes resulting from prior restructuring actions or to realize the expected cost reductions in the ongoing strategic transformation program, it could materially adversely affect our results of operations and financial condition. In addition,

in order to meet the service requirements of our customers, which often includes 24/7 service, and to optimize our employee cost base, including our back-office support, we often locate our delivery service and back-office support centers in lower-cost locations, including several developing countries. Concentrating our centers in these locations presents a number of operational risks, many of which are beyond our control, including the risks of political instability, natural disasters, safety and security risks, labor disruptions, excessive employee turnover and rising labor rates. Additionally, a change in the political environment in the U.S. or the adoption and enforcement of legislation and regulations curbing the use of such centers outside of the U.S. could materially adversely affect our results of operations and financial condition. These risks could impair our ability to effectively provide services to our customers and keep our costs aligned to our associated revenues and market requirements.

Our ability to sustain and improve profit margins is dependent on a number of factors, including our ability to continue to improve the cost efficiency of our operations through such programs as robotic process automation, to absorb the level of pricing pressures on our services through cost improvements and to successfully complete information technology initiatives. If any of these factors adversely materialize or if we are unable to achieve and maintain productivity improvements through restructuring actions or information technology initiatives, our ability to offset labor cost inflation and competitive price pressures would be impaired, each of which could materially adversely affect our results of operations and financial condition.

We are subject to regular customer and third-party security reviews and failure to pass these may have an adverse impact on our operations.

Many of our customer contracts require that we maintain certain physical and/or information security standards, and, in certain cases, we permit a customer to audit our compliance with these contractual standards. Any failure to meet such standards or pass such audits may have a material adverse impact on our business. Further, customers from time to time may require stricter physical and/or information security than they negotiated in their contracts, and may condition continued volumes and business on the satisfaction of such additional requirements. Some of these requirements may be expensive to implement or maintain, and may not be factored into our contract pricing. Further, on an annual basis we obtain third-party audits of certain of our locations in accordance with Statement on Standards for Attestation Engagements No. 16 (SSAE 16) put forth by the Auditing Standards Board (ASB) of the American Institute of Certified Public Accountants (AICPA). SSAE 16 is the current standard for reporting on controls at service organizations, and many of our customers expect that we will perform an annual SSAE 16 audit, and report to them the results. Negative findings in such an audit and/or the failure to adequately remediate in a timely fashion such negative findings may cause customers to terminate their contracts or otherwise have a material adverse effect on our reputation, results of operation and financial condition.

Currency fluctuations among the Euro, British Pound, Swedish Krona, Indian rupee, the Philippine Peso, the Mexican Peso, the Canadian Dollar, the Chinese Yuan and the U.S. Dollar could have a material adverse effect on our results of operations.

The functional currencies of our businesses outside of the U.S. are the local currencies. Changes in exchange rates between these foreign currencies and the U.S. Dollar will affect the recorded levels of our assets, liabilities, net sales, cost of goods sold and operating margins and could result in exchange gains or losses. The primary foreign currencies to which we have exposure are the European Union Euro, Swedish Krona, British Pound Sterling, Canadian Dollar and Indian rupees. Exchange rates between these currencies and the U.S. Dollar in recent years have fluctuated significantly and may do so in the future. Our operating results and profitability may be affected by any volatility in currency exchange rates and our ability to manage effectively currency transaction and translation risks. To the extent the U.S. Dollar strengthens against foreign currencies, our foreign revenues and profits will be reduced when translated into U.S. Dollars.

Although the vast majority of our revenues are denominated in U.S. dollars, a significant portion of our expenses are incurred and paid in Euros, British Pound Sterling, Swedish Krona, Indian rupees, and to a lesser extent in other currencies, including the Philippine Peso, the Mexican Peso, the Canadian dollar and the Chinese Yuan. We report our financial results in U.S. Dollars. The exchange rate between the Indian rupee and the U.S. Dollar has changed substantially in recent years and may fluctuate substantially in the future. Our results of operations may be adversely

affected if such fluctuations continue, or increase, or other currencies fluctuate significantly against the U.S. Dollar. Further, although we do not currently take steps to hedge our foreign currency exposures, should we choose in the future to implement a hedging strategy, there can be no assurance that our hedging strategy will be successful.

Fluctuations in the costs of paper, ink, energy, by-products and other raw materials may adversely impact the results of our operations.

Purchases of paper, ink, energy and other raw materials represent a large portion of our costs. Increases in the costs of these inputs may increase our costs and we may not be able to pass these costs on to customers through higher prices. In addition, we may not be able to resell waste paper and other print-related by-products or may be adversely impacted by decreases in the prices for these by-products. Increases in the cost of materials may adversely impact customers' demand for our printing and printing-related services.

Sales tax laws in the U.S. may change resulting in service providers having to collect sales taxes in states where the current laws do not require us to do so. This could result in substantial tax liabilities.

Our U.S. subsidiaries collect and remit sales tax in states in which the subsidiaries have physical presence or in which we believe sufficient nexus exists which obligates us to collect sales tax. Other states may, from time to time, claim that we have state-related activities constituting physical nexus to require such collection. Additionally, many other states seek to impose sales tax collection or reporting obligations on companies that sell goods to customers in their state, or directly to the state and its political subdivisions, regardless of physical presence. Such efforts by states have increased recently, as states seek to raise revenues without increasing the income tax burden on residents. We cannot predict whether the nature or level of contacts we have with a particular state will be deemed enough to require us to collect sales tax in that state nor can we be assured that Congress or individual states will not approve legislation authorizing states to impose tax collection or reporting obligations on our activities. A successful assertion by one or more states that we should collect sales tax could result in substantial tax liabilities related to past sales and would result in considerable administrative burdens and costs for us.

We are subject to laws of the United States and foreign jurisdictions relating to processing certain financial transactions, including payment card transactions and debit or credit card transactions, and failure to comply with those laws could subject us to legal actions and materially adversely affect our results of operations and financial condition.

We process, support and execute financial transactions, and disburse funds, on behalf of both government and commercial customers, often in partnership with financial institutions. This activity includes receiving debit and credit card information, processing payments for and due to our customers and disbursing funds on payment or debit cards to payees of our customers. As a result, the transactions we process may be subject to numerous United States (both federal and state) and foreign jurisdiction laws and regulations, including the Electronic Fund Transfer Act, as amended, the Currency and Foreign Transactions Reporting Act of 1970 (commonly known as the Bank Secrecy Act), as amended, the Dodd-Frank Wall Street Reform and Consumer Protection Act of 2010, as amended, the Gramm-Leach-Bliley Act, as amended, and the USA PATRIOT ACT of 2001, as amended. Other United States (both federal and state) and foreign jurisdiction laws apply to our processing of certain financial transactions and related support services. These laws are subject to frequent changes, and new statutes and regulations in this area may be enacted at any time. Changes to existing laws, the introduction of new laws in this area or failure to comply with existing laws that are applicable to us may subject us to, among other things, additional costs or changes to our business practices, liability for monetary damages, fines and/or criminal prosecution, unfavorable publicity, restrictions on our ability to process and support financial transactions and allegations by our customers, partners and clients that we have not performed our contractual obligations. Any of these could materially adversely affect our results of operations and financial condition.

We substantially increased the outstanding number of shares during 2021, substantially diluting existing shareholders' interests in Exela, and we may engage in dilutive transactions in the future.

In 2021, we increased the outstanding shares of Common Stock from 49,242,225 at January 1, 2021 (adjusted to give effect for the 1:3 stock split on January 25, 2021) to 265,194,961 at December 31, 2021. The

increase in outstanding shares was due principally to the sale of additional shares for cash, and resulted in each share outstanding on January 1, 2021 representing less than 19% of its interest in the Company as of December 31, 2021. In addition, as of March 15, 2022, we had issued an additional 131,798,802 shares of common stock. Due to the need to repay existing indebtedness and fund operations, we may issue a material number of additional shares of Common Stock in the future, which would have the effect of further diluting existing shareholders. Such issuances, or market perception of the possibility of substantial future dilution, could make our stock less attractive to investors, including institutional investors, and could have a material adverse effect on the prices at which our stock trades.

General Risk Factors

Our results of operations could in the future be materially adversely impacted by the coronavirus pandemic (COVID-19) or similar public health events.

Our results of operations could in the future be materially adversely impacted by the coronavirus pandemic (COVID-19) or similar public heath events. While we remain hopeful that the effects of the coronavirus pandemic on our world and our business will subside with increasing immunity and the continuing roll out of vaccines and new treatments, we continue to have two priorities: the safety and wellbeing of our employees and their families, and maintaining our ability to provide services to our customers in these unprecedented times. The global spread of the coronavirus (COVID-19) has created significant volatility and uncertainty and economic disruption. The extent to which the coronavirus pandemic will continue to impact our business, operations and financial results will depend on numerous evolving factors that we may not be able to accurately predict, including: the duration and scope of the pandemic; governmental, business and individuals' actions that have been and continue to be taken in response to the pandemic; the impact of the pandemic on economic activity and actions taken in response; the effect on our customers and customer demand for our services and solutions; our ability to sell and provide our services and solutions, including as a result of travel restrictions and people working from home; the ability of our customers to pay for our services and solutions; and any closures of our and our customers' offices and facilities. The spread of the coronavirus has caused us to modify our business practices (including employee travel, employee work locations, and cancellation of physical participation in meetings, events and conferences), and we may take further actions as may be required by government authorities or that we determine are in the best interests of our employees, customers and business partners.

Our results of operations could be adversely affected by economic and political conditions, creating complex risks, many of which are beyond our control.

Our business depends on the continued demand for our services, and if current global economic conditions worsen, our business could be adversely affected by our customers' financial condition and level of business activity. Along with our customers we are subject to global political, economic and market conditions, including inflation, interest rates, energy costs, the impact of natural disasters, disease, military action and the threat of terrorism. In particular, we currently derive, and are likely to continue to derive, a significant portion of revenues from customers located in North America and EMEA. Any future decreases in the general level of economic activity in these markets, such as decreases in business and consumer spending and increases in unemployment rates as we experienced as a result of the COVID-19 pandemic, could result in a decrease in demand for our services, thus reducing our revenue. For example, certain customers may decide to reduce or postpone their spending on the services we provide, and we may be forced to lower our prices. Other developments in response to economic events, such as consolidations, restructurings or reorganizations, particularly involving our customers, could also cause the demand for our services to decline, negatively affecting the amount of business that we are able to obtain or retain. We may not be able to predict the impact such conditions will have on the industries we serve and may be unable to plan effectively for or respond to such impact. In response to economic and market conditions, from time to time we have undertaken or may undertake initiatives to reduce our cost structure where appropriate, such as consolidation of resources to provide functional region-wide support to our international subsidiaries in a centralized fashion. These initiatives, as well as any future workforce and facilities reductions we may implement, may not be sufficient to meet current and future changes in economic and market conditions and allow us to continue to achieve the growth rates expected. In addition, costs actually incurred in connection with certain restructuring actions may be higher than our estimates of such costs and/or may not lead to the anticipated cost savings.

In addition, any future disruptions or turbulence in the global credit markets may adversely affect our liquidity and financial condition, and the liquidity and financial condition of our customers. Such disruptions may limit our ability to access financing, increase the cost of financing needed to meet liquidity needs and affect the ability of our customers to use credit to purchase our services or to make timely payments to us, adversely affecting our financial condition and results of operations.

Cybersecurity issues, vulnerabilities, and criminal activity resulting in a data or security breach could result in risks to our systems, networks, products, solutions and services resulting in liability or reputational damage.

We collect and retain large volumes of internal and customer data, including personally identifiable information and other sensitive data both physically and electronically, for business purposes, and our various information technology systems enter, process, summarize and report such data. We also maintain personally identifiable information about our employees. Safeguarding customer, employee and our own data is a key priority for us, and our customers and employees have come to rely on us for the protection of their personal information. Augmented vulnerabilities, threats and more sophisticated and targeted cyber-related attacks pose a risk to our security and the security of our customers. partners, suppliers and third-party service providers, and to the confidentiality, availability and integrity of data owned by us or our customers. Despite our efforts to protect sensitive, confidential or personal data or information, we may be vulnerable to material security breaches, theft, misplaced or lost data, programming errors, employee errors and/or malfeasance that could potentially lead to the compromise of sensitive, confidential or personal data or information, improper use of our systems, software solutions or networks, unauthorized access, use, disclosure, modification or destruction of information, defective products, production downtimes and operational disruptions. Despite protective measures, we may not be successful in preventing security breaches which compromise the confidentiality and integrity of this data. While an attempt is made to mitigate these risks by employing a number of measures, including employee training, monitoring and testing, and maintenance of protective systems and contingency plans, we remain vulnerable to such threats. The risk of such threats may be heightened as a result of the extended period of remote work arrangements occasioned by the COVID-19 pandemic.

The sensitive, confidential or personal data or information that we have access to is also subject to privacy and security laws, regulations or customer-imposed controls. The regulatory environment, as well as the requirements imposed on us by the industries we serve governing information, security and privacy laws is increasingly demanding. Maintaining compliance with applicable security and privacy regulations may increase our operating costs and/or adversely impact our ability to provide services to our customers. Furthermore, a compromised data system or the intentional, inadvertent or negligent release or disclosure of data could result in theft, loss, fraudulent or unlawful use of customer, employee or our data which could harm our reputation or result in remedial and other costs, fines or lawsuits. In addition, a cyber-related attack could result in other negative consequences, including damage to our reputation or competitiveness, remediation or increased protection costs, litigation or regulatory action. Fraud, employee negligence, and unauthorized access, including, malfunctions, viruses and other events beyond our control, may lead to the misappropriation or unauthorized disclosure of sensitive or confidential information we process, store and transmit, including personal information, for our customers, failure to prevent or mitigate data loss or other security breaches, including breaches of our vendors' technology and systems, could expose us or our customers to a risk of loss or misuse of such information, adversely affect our operating results, result in litigation or potential liability for us and otherwise harm our business. As a result, we may be subject to monetary damages, regulatory enforcement actions or fines under federal legislation, such as, the Gramm-Leach-Bliley Act and HIPAA, as well as various states' laws, such as the California Consumer Privacy Act ("CCPA"), which became effective on January 1, 2020 or under the GDPR in Europe. Similarly, regulations such as the Health Information Technology for Economic and Clinical Health Act provisions of the American Recovery and Reinvestment Act of 2009 expand the obligations of "covered entities" and their business associates, including certain mandatory breach notification requirements. In addition to any legal liability, data or security breaches may lead to negative publicity, reputational damage and otherwise adversely affect the results of our operations.

Our industry may be adversely impacted by a negative public reaction in the U.S. and elsewhere to providing certain of our services from outside the U.S. and related legislation.

We have based our strategy of future growth on certain assumptions regarding our industry and future demand in the market for the provision of business process solutions in part using offshore resources. However, providing services from offshore locations is a politically sensitive topic in the U.S. and elsewhere, and many organizations and public figures have publicly expressed concern about a perceived association between offshore service providers and the loss of jobs in their home countries. In addition, there has been some publicity about the negative experience of certain companies that provide their services offshore, particularly in India. The trend of providing business process solutions offshore may not continue and could reverse if companies elect to develop and perform their business processes internally or are discouraged from transferring these services to offshore service providers. Any slowdown or reversal of existing industry trends could negatively affect the amount of business that we are able to obtain or retain and could have a material and adverse effect on our business, results of operations, financial condition and cash flows.

If we fail to maintain an effective system of disclosure controls and internal control over financial reporting, our ability to produce timely and accurate financial statements or comply with applicable regulations could be impaired.

As a public company, we are subject to the reporting requirements of the Exchange Act, the Sarbanes-Oxley Act of 2002, as amended (the "Sarbanes-Oxley Act"), and the listing standards of the Nasdaq. We expect that the requirements of these rules and regulations will continue to increase our legal, accounting and financial compliance costs, make some activities more difficult, time consuming and costly, and place significant strain on our personnel, systems and resources. The Sarbanes-Oxley Act requires, among other things, that we maintain effective disclosure controls and procedures and internal control over financial reporting. We are continuing to develop and refine our disclosure controls and other procedures that are designed to ensure that information required to be disclosed by us in the reports that we will file with the SEC is recorded, processed, summarized and reported within the time periods specified in SEC rules and forms, and that information required to be disclosed in reports under the Exchange Act is accumulated and communicated to our principal executive and financial officers. We are also continuing to improve our internal control over financial reporting. In order to maintain and improve the effectiveness of our disclosure controls and procedures and internal control over financial reporting, we have expended, and anticipate that we will continue to expend, significant resources, including accounting-related costs and significant management oversight.

Our current controls and any new controls that we develop may become inadequate because of changes in conditions in our business. Further, weaknesses in our disclosure controls or our internal control over financial reporting may be discovered in the future. Any failure to develop or maintain effective controls, or any difficulties encountered in their implementation or improvement, could harm our operating results or cause us to fail to meet our reporting obligations and may result in a restatement of our financial statements for prior periods. Any failure to implement and maintain effective internal control over financial reporting also could adversely affect the results of management evaluations of our internal control over financial reporting that we are required to include in our periodic reports that we file with the SEC. Ineffective disclosure controls and procedures and internal control over financial reporting could also cause investors to lose confidence in our reported financial and other information, which would likely have a negative effect on the trading price of our Common Stock. In addition, if we are unable to meet these requirements, we may not be able to remain listed on the Nasdaq.

Management assessed the effectiveness of our internal control over financial reporting as of December 31, 2021 and based on its assessment, our management, including our CEO and CFO, has concluded that our internal control over financial reporting was not effective as of December 31, 2021 due to material weaknesses in our internal control over financial reporting. Any failure to maintain effective disclosure controls and internal control over financial reporting could have a material and adverse effect on our business and operating results and cause a decline in the price of our Common Stock.

Internal control matters are more fully discussed in Part II—Item 9A—Controls and Procedures of this Annual Report.

If we are unable to attract, train and retain skilled professionals, including highly skilled technical personnel to satisfy customer demand and senior management to lead our business globally, our business and results of operations may be materially adversely affected.

Our success is dependent, in large part, on our ability to keep our supply of skilled professionals, including project managers, IT engineers and senior technical personnel, in balance with customer demand around the world and on our ability to attract and retain senior management with the knowledge and skills to lead our business globally. Each year, we must hire several hundred new professionals and retrain, retain, and motivate our workforce across the globe. Competition for skilled labor is intense and, in some jurisdictions in which we operate, there are more jobs for certain professionals than qualified persons to fill these jobs. Costs associated with recruiting and training professionals can be significant. If we are unable to hire or deploy employees with the needed skillsets or if we are unable to adequately equip our employees with the skills needed, this could materially adversely affect our business. Additionally, if we are unable to maintain an employee environment that is competitive and contemporary, it could have an adverse effect on engagement and retention, which may materially adversely affect our business. If more stringent labor laws become applicable to us or if a significant number of our employees unionize, our profitability may be adversely affected.

Increased labor costs due to competition, increased minimum wage or employee benefits costs (including various federal, state and local actions to increase minimum wages), unionization activity or other factors would adversely impact our cost of sales and operating expenses. For example, as minimum wage rates increase, we may need to increase not only the wages of our minimum wage employees but also the wages paid to employees at wage rates that are above minimum wage. As a result, we anticipate that our labor costs will continue to increase.

We are also subject to applicable rules and regulations relating to our relationship with our employees, including minimum wage and break requirements, health benefits, unemployment and sales taxes, overtime, and working conditions and immigration status. Legislated increases in the minimum wage and increases in additional labor cost components, such as employee benefit costs, workers' compensation insurance rates, compliance costs and fines, as well as the cost of litigation in connection with these regulations, would increase our labor costs. Should our employees become represented by unions, we would be obligated to bargain with those unions with respect to wages, hours, and other terms and conditions of employment, which could increase our labor costs. Moreover, as part of the process of union organizing and collective bargaining, strikes and other work stoppages may occur, which could cause disruption to our business. In addition, many employers have been subject to actions brought by governmental agencies and private individuals under wage-hour laws on a variety of claims, such as improper classification of workers as exempt from overtime pay requirements and failure to pay overtime wages or record breaks properly, with such actions sometimes brought as class actions or under "private attorney general" statutes. These actions can result in material liabilities and expenses. Should we be subject to employment litigation, such as actions involving wage-hour, overtime, break, and working time, we may distract our management from business matters and result in increased labor costs. If costs of labor increase significantly, our business, results of operations, and financial condition may be adversely affected.

New, more stringent privacy and data security regulations may have a negative impact on our business.

Any inability to adequately address privacy and security concerns could result in expenses and liability, and adverse impact on us. Moreover, international privacy and data security regulations may become more complex and have greater consequences. The EU's General Data Protection Regulation, or GDPR, governs the collection and use of personal data of data subjects in the EU and extra territorially as well, and imposes several stringent requirements for controllers and processors of personal data, including, for example, higher standards for obtaining consent from individuals to process their personal data, more robust disclosures to individuals and a strengthened individual data rights regime, shortened timelines for data breach notifications, limitations on retention of information, increased requirements pertaining to health data, other special categories of personal data and pseudonymized (i.e., key-coded) data and additional obligations when we contract third-party processors in connection with the processing of the personal data. The GDPR provides that EU member states may make their own further laws and regulations limiting the processing of personal data, including genetic, biometric or health data, which could limit our ability to use and share personal data or could cause our costs could increase, and harm our business and financial condition. Failure to comply with the requirements of GDPR and the applicable national data protection laws of the EU Member States may result in

fines of up to €20,000,000 or up to 4% of the total worldwide annual turnover of the preceding financial year, whichever is higher, and other administrative penalties.

Similar to the GDPR, the CCPA, grants California residents with several rights relating to their personal information. The CCPA applies to businesses that conduct business in California and satisfies one of three financial conditions, including a business that has a gross revenue greater than \$25 million. The CCPA sets forth several data protection obligations for applicable businesses, including, but not limited to the obligations to inform a consumer, at or before collection, of the purpose and intended use of the collection; and to delete a consumer's personal information upon request. As for penalties and fines, the CCPA establishes a private right of action for serious data breaches, which allows consumers the right to seek damages. The CCPA also allows the California Attorney General to bring actions against non-compliant businesses with fines of \$2,500 per violation or, if intentional, up to \$7,500 per violation.

Any future failure by us to comply with the GDPR and/or CCPA could have a material adverse effect on our business, results of operations or financial condition. Further, as the GDPR and CCPA have recently come into effect, enforcement priorities and interpretation of certain provisions are still unclear. Industry groups also impose self-regulatory standards that bind us by their incorporation into the contracts we execute. For example, should we fail to be compliant with the PCIDSS we may be subject to fines and other penalties.

Failure to comply with the U.S. Foreign Corrupt Practices Act, or the FCPA, economic and trade sanctions, regulations, and similar laws could subject us to penalties and other adverse consequences.

We operate internationally, and we are subject to anti-corruption laws and regulations, including the FCPA, the U.K. Bribery Act and other laws that prohibit the making or offering of improper payments to foreign government officials and political figures, including anti-bribery provisions enforced by the Department of Justice and accounting provisions enforced by the SEC. These laws prohibit improper payments or offers of payments to foreign governments and their officials and political parties by the U.S. and other business entities for the purpose of obtaining or retaining business. We have implemented policies to identify and address potentially impermissible transactions under such laws and regulations; however, there can be no assurance that all of our and our subsidiaries' employees, consultants, and agents, including those that may be based in or from countries where practices that violate U.S. or other laws may be customary, will not take actions in violation of our policies, for which we may be ultimately responsible. We are also subject to certain economic and trade sanctions programs that are administered by the Department of Treasury's Office of Foreign Assets Control, or OFAC, which prohibit or restrict transactions to or from or dealings with specified countries, their governments, and in certain circumstances, their nationals, and with individuals and entities that are specially-designated nationals of those countries, narcotics traffickers, and terrorists or terrorist organizations. Our subsidiaries may be subject to additional foreign or local sanctions requirements in other relevant jurisdictions.

Changes in laws or regulations, or a failure to comply with any laws and regulations, may adversely affect our business, investments and results of operations.

We are subject to laws, regulations and rules enacted by national, regional and local governments and Nasdaq. In particular, we are required to comply with certain SEC, Nasdaq and other legal or regulatory requirements. Compliance with, and monitoring of, applicable laws, regulations and rules may be difficult, time consuming and costly. Those laws, regulations and rules and their interpretation and application may also change from time to time and those changes could have a material adverse effect on our business, investments and results of operations. In addition, a failure to comply with applicable laws, regulations and rules, as interpreted and applied, could have a material adverse effect on our business and results of operations.

ITEM 1B. UNRESOLVED STAFF COMMENTS

None.

ITEM 2. PROPERTIES

We lease and own numerous facilities worldwide with larger concentrations of space in Texas, Michigan, Connecticut, California, India, Mexico, the Philippines, and China. The size of our active property portfolio as of December 31, 2021 was approximately 3 million square feet (sq. ft.) and comprised of 122 leased properties and 8 owned properties including offices, sales offices, service locations, and production facilities. Many of our operating facilities are equipped with fiber connectivity and have access to other power sources. Substantially all of our operations facilities are leased under long term leases with varying expiration dates, except for the following owned locations: (i) two operations facilities in India with a combined building area of approximately 78,000 sq. ft., respectively, (ii) an operating facility in Georgiana, Alabama with an approximate building area of 20,000 sq. ft., (iii) an operating facility in Tallahassee, Florida consisting of four buildings with a combined building area of approximately 21,000 sq. ft., (iv) an operating facility in Troy, Michigan that will serve as the Company's primary data center with an approximate building area of 66,000 sq. ft. (v) an operating facility in Egham, England with an approximate building area of 11,000 sq. ft., and (vi) an innovation center in New York, NY with an approximate building area of 2,200 sq. ft. We also maintain an operating presence at approximately 800 customer sites.

Our properties are suitable to deliver services to our customers for each of our business segments. Our management believes that all of our properties and facilities are well maintained.

ITEM 3. LEGAL PROCEEDINGS

Appraisal Action

On September 21, 2017, former stockholders of SourceHOV, who owned 10,304 shares of SourceHOV common stock, filed an Appraisal Action. The Appraisal Action arose out of a preliminary transaction in connection with the Novitex Business Combination, and the petitioners sought, among other things, a determination of the fair value of their shares at the time of the Novitex Business Combination; an order that SourceHOV pay that value to the petitioners, together with interest at the statutory rate; and an award of costs, attorneys' fees, and other expenses. During the trial the parties and their experts offered competing valuations of the SourceHOV shares as of the date of the Novitex Business Combination. SourceHOV argued the value was no more than \$1,633.85 per share and the petitioners argued the value was at least \$5,079.28 per share. On January 30, 2020, the Court issued its post-trial Memorandum Opinion in the Appraisal Action, in which it found that the fair value of SourceHOV as of the date of the Novitex Business Combination was \$4,591 per share, and on March 26, 2020, the Court issued its final order awarding the petitioners \$57,698,426 inclusive of costs and interest. Per the Court's opinion, the legal rate of interest, compounded quarterly, accrues on the per share value from the July 2017 closing date of the Novitex Business Combination until the date of payment to petitioners.

SourceHOV appealed the judgment in the Appraisal Action on September 30, 2020. On January 22, 2021, the Delaware Supreme Court affirmed the judgment of the Delaware Court of Chancery in favor of the petitioners.

The petitioners filed several additional actions to recognize the judgment against SourceHOV, including an action alleging unjust enrichment and seeking restitution and to pierce the corporate veil and seek alter ego liability against Exela Technologies, Inc. and over 50 alleged subsidiaries and/or affiliates in an attempt to collect the award in the Appraisal Action from entities other than SourceHOV, and an action against SourceHOV and certain of its directors and officers alleging creditor derivative claims relating to the Company's securitization facilities..

On December 31 2021, SourceHOV agreed to settle the Appraisal Action along with a separate case brought by the same plaintiffs for \$63.4 million. Accordingly, as of December 31, 2021, the Company accrued a liability of \$63.4 million for these matters, all of which is expected to be paid during the first half of 2022 (\$40 million having already been paid as of March 16, 2022).

Class Action

On March 23, 2020, the Plaintiff, Bo Shen, filed a putative class action against the Company, Ronald Cogburn, the Company's Chief Executive Officer, and James Reynolds, the Company's former Chief Financial Officer. Plaintiff claims to be a current holder of 1,333 shares of Company stock, purchased on October 4, 2019 at \$4.02/share. Plaintiff asserts two claims covering the purported class period of March 16, 2018 to March 16, 2020: (1) a violation of Section 10(b) and Rule 10b-5 of the Exchange Act against all defendants; and (2) a violation of Section 20(a) of the Exchange Act against Mr. Cogburn and Mr. Reynolds. The allegations stem from the Company's press release, dated March 16, 2020 (announcing the postponement of the earnings call and delay in filing of its annual report on Form 10-K for the fiscal year ended December 31, 2019), and press release and related SEC filings, dated March 17, 2020 (announcing its intent to restate its financial statements for 2017, 2018 and interim periods through September 30, 2019). The Company moved to dismiss the case and the Company's motion was granted in its entirety on June 24, 2021. Plaintiffs filed an amended complaint by the Court's deadline on August 5, 2021, and the Company moved to dismiss this amended complaint on September 3, 2021, which dismissal was denied on January 21, 2022, permitting the case to move forward. At this time, it is not practicable to render an opinion about whether an unfavorable outcome is probable or remote with respect to this matter; however, the Company believes it has meritorious defenses and will continue to vigorously assert them.

Derivative Action

On July 8, 2020 Plaintiff Gregory McKenna filed a shareholder derivative action asserting the following claims against current and former directors and officers of Exela: (1) Violations of Section 14(a) of the Exchange Act; (2) Violations of Section 10(b) and Rule 10b-5 of the Exchange Act; (3) Violations of Section 20(a) of the Exchange Act; (4) breach of fiduciary duty; (5) unjust enrichment; and (6) waste of corporate assets. On December 21, 2020, Plaintiffs Richard W. Moser and Jonathan Gonzalez filed a substantially similar shareholder derivative action, which has been consolidated with the McKenna action. The claims stem from substantially the same factual allegations set forth in the Shen securities class action lawsuit, described above. At this time, it is not practicable to render an opinion about whether an unfavorable outcome is probable or remote with respect to this matter; however, the Company believes it has meritorious defenses and will vigorously assert them.

Other

We are, from time to time, involved in other legal proceedings, inquiries, claims and disputes, which arise in the ordinary course of business. Although our management cannot predict the outcomes of these matters, our management believes these actions will not have a material, adverse effect on our financial position, results of operations or cash flows.

On March 3, 2022, a plaintiff filed a shareholder derivative action alleging that the amendment of the Company's 2018 Stock Incentive Plan (reported elsewhere in this Annual Report) was not properly approved in accordance with Exela's bylaws. At this time, it is not practicable to render an opinion about whether an unfavorable outcome is probable or remote with respect to this matter; however, the Company believes the relief sought would have minimal impact on the financial statements, and in any event, that it has meritorious defenses to the claims alleged.

ITEM 4. MINE SAFETY DISCLOSURES

Not applicable

PART II

ITEM 5. MARKET FOR REGISTRANT'S COMMON EQUITY, RELATED STOCKHOLDER MATTERS AND ISSUER PURCHASES OF EQUITY SECURITIES

Market Information

Our Common Stock is traded on the Nasdaq under the symbol "XELA".

Stockholders

As of March 15, 2022 we had 77 record holders of our Common Stock. We estimate there approximately 90,000 beneficial owners of Common Stock.

Dividends

We have not paid any cash dividends on shares of our Common Stock. The payment of cash dividends in the future will be dependent upon our revenues and earnings, capital requirements, general financial condition, and is within the discretion of our board of directors.

Equity Compensation Plan Information

The following table provides information as of December 31, 2021, with respect to the shares of our Common Stock that may be issued under our existing equity compensation plans.

Plan Category	Number of Securities to be Issued Upon Exercise of Outstanding Options, RSUs and Market Performance Units	Weighted Average Exercise Price of Outstanding Options	Number of Securities Remaining Available for Future Issuance Under Equity Compensation Plans(1)
Equity compensation plans approved by stockholders	11,314,307	11.78	6,216,221
Equity compensation plans not approved by stockholders	<u> </u>	_	_
Total	11,314,307	11.78	6,216,221

(1) The Company currently maintains the 2018 Stock Incentive Plan, which was approved by our board of directors on December 19, 2017 and subsequently approved by a majority of our stockholders by written consent on December 20, 2017. The 2018 Stock Incentive Plan became effective on January 17, 2018 and there were originally 2,774,589 shares of our Common Stock reserved for issuance under our 2018 Stock Incentive Plan. On December 31, 2021, the shareholders of the Company approved our Amended and Restated 2018 Stock Incentive Plan increasing the number of shares of Common Stock reserved for issuance from an original 2,774,589 shares to 17,848,076.

Sale of Unregistered Securities

There were no unregistered sales of equity securities in 2021 that have not been previously reported in a Quarterly Report on Form 10-Q or Current Report on Form 8-K.

Issuer Purchases of Equity Securities During the Year Ended December 31, 2021

There was no share repurchase activity during the year ended December 31, 2021.

ITEM 7. MANAGEMENT'S DISCUSSION AND ANALYSIS OF FINANCIAL CONDITION AND RESULTS OF OPERATIONS

Forward Looking Statements

The following Management's Discussion and Analysis of Financial Condition and Results of Operations should be read in conjunction with a review of the other Items included in this Annual Report and our December 31, 2021 Consolidated Financial Statements included elsewhere in this report. Certain statements contained in this "Management's Discussion and Analysis of Financial Condition and Results of Operations" may be deemed to be forward-looking statements. See "Special Note Regarding Forward-Looking Statements."

Overview

We are a global provider of transaction processing solutions, enterprise information management, document management and digital business process services. Our technology-enabled solutions allow global organizations to address critical challenges resulting from the massive amounts of data obtained and created through their daily operations. Our solutions address the life cycle of transaction processing and enterprise information management, from enabling payment gateways and data exchanges across multiple systems, to matching inputs against contracts and handling exceptions, to ultimately depositing payments and distributing communications. We believe our process expertise, information technology capabilities and operational insights enable our customers' organizations to more efficiently and effectively execute transactions, make decisions, drive revenue and profitability, and communicate critical information to their employees, customers, partners, and vendors.

History

We are a former special purpose acquisition company that completed our initial public offering on January 22, 2015. In July 2017, Exela Technologies, Inc. ("Exela"), formerly known as Quinpario Acquisition Corp. 2 ("Quinpario"), completed its acquisition of SourceHOV Holdings, Inc. ("SourceHOV") and Novitex Holdings, Inc. ("Novitex") pursuant to the business combination agreement dated February 21, 2017 ("Novitex Business Combination"). In conjunction with the completion of the Novitex Business Combination, Quinpario was renamed Exela Technologies, Inc.

The Novitex Business Combination was accounted for as a reverse merger for which SourceHOV was determined to be the accounting acquirer. Outstanding shares of SourceHOV were converted into our Common Stock, presented as a recapitalization, and the net assets of Quinpario were acquired at historical cost, with no goodwill or other intangible assets recorded. The acquisition of Novitex was treated as a business combination under ASC 805 and was accounted for using the acquisition method. The strategic combination of SourceHOV and Novitex formed Exela, which is one of the largest global providers of information processing solutions based on revenues.

Sale of Non-core Assets

On March 16, 2020, the Company and its indirect wholly owned subsidiaries, Merco Holdings, LLC and SourceHOV Tax, LLC entered into a Membership Interest Purchase Agreement with Gainline Source Intermediate Holdings LLC at which time Gainline Source Intermediate Holdings LLC acquired all of the outstanding membership interests of SourceHov Tax, LLC for \$40.0 million subject to adjustment as set forth in the purchase agreement. On July 22, 2020, the Company completed the sale of its physical records storage and logistics business for a purchase price of \$12.3 million.

Reverse Stock Split

On January 25, 2021, we effected a one-for-three reverse split of our issued and outstanding shares of our Common Stock. At the effective time of the reverse split, every three (3) shares of Common Stock issued and outstanding were automatically combined into one (1) share of issued and outstanding Common Stock, without any change in the par value per share. Our Common Stock began trading on the Nasdaq on a Reverse Stock Split-adjusted basis on January 26, 2021. There was no change in our ticker symbol as a result of the Reverse Stock Split.

Our Segments

Our three reportable segments are Information & Transaction Processing Solutions ("ITPS"), Healthcare Solutions ("HS"), and Legal & Loss Prevention Services ("LLPS"). These segments are comprised of significant strategic business units that align our TPS and EIM products and services with how we manage our business, approach our key markets and interact with our customers based on their respective industries.

ITPS: Our largest segment, ITPS, provides a wide range of solutions and services designed to aid businesses in information capture, processing, decisioning and distribution to customers primarily in the financial services, commercial, public sector and legal industries. Our major customers include many leading banks, insurance companies, and utilities, as well as hundreds of federal, state and government entities. Our ITPS offerings enable companies to increase availability of working capital, reduce turnaround times for application processes, increase regulatory compliance and enhance consumer engagement.

HS: HS operates and maintains a consulting and outsourcing business specializing in both the healthcare provider and payer markets. We serve the top healthcare insurance payers and hundreds of healthcare providers.

LLPS: Our LLPS segment provides a broad and active array of support services in connection with class action, bankruptcy labor, claims adjudication and employment and other legal matters. Our customer base consists of corporate counsel, government attorneys, and law firms.

Revenues

ITPS revenues are primarily generated from a transaction-based pricing model for the various types of volumes processed, licensing and maintenance fees for technology sales, and a mix of fixed management fee and transactional revenue for document logistics and location services. HS revenues are primarily generated from a transaction-based pricing model for the various types of volumes processed for healthcare payers and providers. LLPS revenues are primarily based on time and materials pricing as well as through transactional services priced on a per item basis.

People

We draw on the business and technical expertise of our talented and diverse global workforce to provide our customers with high-quality services. Our business leaders bring a strong diversity of experience in our industry and a track record of successful performance and execution.

As of December 31, 2021, we had approximately 17,000 employees globally, with 54% located in Americas and EMEA, and the remainder located primarily in India, the Philippines and China.

Costs associated with our employees represent the most significant expense for our business. We incurred personnel costs of \$542.6 million, \$632.4 million and \$721.9 million for the years ended December 31, 2021, 2020 and 2019, respectively. The majority of our personnel costs are variable and are incurred only while we are providing our services.

Facilities

We lease and own numerous facilities worldwide with larger concentrations of space in Texas, Michigan, Connecticut, California, India, Mexico, the Philippines, and China. Our owned and leased facilities house general offices, sales offices, service locations, and production facilities.

The size of our active property portfolio as of December 31, 2021 was approximately 3 million square feet, down by approximately 0.9 million square feet compared to December 31, 2020. As of December 31, 2021, our active property portfolio comprised of 122 leased properties and 8 owned properties. We reduced our active portfolio of leased properties by 21 properties during 2021 with the adoption of our work from anywhere program.

We believe that our current facilities are suitable and adequate for our current businesses. Because of the interrelation of our business segments, each of the segments uses substantially all of these properties at least in part.

Key Performance Indicators

We use a variety of operational and financial measures to assess our performance. Among the measures considered by our management are the following:

- Revenue by segment;
- EBITDA; and
- Adjusted EBITDA.

Revenue

We analyze our revenue by comparing actual monthly revenue to internal projections and prior periods across our operating segments in order to assess performance, identify potential areas for improvement, and determine whether segments are meeting management's expectations.

EBITDA and Adjusted EBITDA

We view EBITDA and Adjusted EBITDA as important indicators of performance of our consolidated operations. We define EBITDA as net income, plus taxes, interest expense, and depreciation and amortization. We define Adjusted EBITDA as EBITDA plus optimization and restructuring charges, including severance and retention expenses; transaction and integration costs; other non-cash charges, including non-cash compensation, (gain) or loss from sale or disposal of assets, and impairment charges; and management fees and expenses. See "—Other Financial Information (Non-GAAP Financial Measures)" for more information and a reconciliation of EBITDA and Adjusted EBITDA to net loss, the most directly comparable financial measure calculated and presented in accordance with GAAP.

Results of Operations

Year Ended December 31, 2021, Compared to Year Ended December 31, 2020

	Year Ended December 31,			
	2021			2020
Revenue:				
ITPS	\$	874,126	\$	1,005,043
HS		217,839		219,047
LLPS		74,641		68,472
Total revenue		1,166,606		1,292,562
Cost of revenue (exclusive of depreciation and amortization):				
ITPS		672,191		815,013
HS		163,445		159,917
LLPS		53,459		48,614
Total cost of revenues		889,095		1,023,544
Selling, general and administrative expenses (exclusive of depreciation and				
amortization)		169,781		186,104
Depreciation and amortization		77,150		93,953
Related party expense		9,191		5,381
Operating profit (loss)		21,389		(16,420)
Interest expense, net		168,048		173,878
Debt modification and extinguishment costs (gain), net		(16,689)		9,589
Sundry expense (income), net		363		(153)
Other expense (income), net		401		(34,788)
Net loss before income taxes		(130,734)		(164,946)
Income tax expense		(11,656)		(13,584)
Net loss	\$	(142,390)	\$	(178,530)

Revenue

For the year ended December 31, 2021, our revenue on a consolidated basis decreased by \$126.0 million, or 9.7%, to \$1,166.6 million from \$1,292.6 million for the year ended December 31, 2020. We experienced revenue decline in our ITPS segment and HS segment of \$130.9 million and \$1.2 million, respectively while revenue increased in our LLPS segment by \$6.2 million. Our ITPS, HS, and LLPS segments constituted 74.9%, 18.7%, and 6.4% of total revenue, respectively, for the year ended December 31, 2021, compared to 77.8%, 16.9%, and 5.3%, respectively, for the year ended December 31, 2020. The revenue changes by reporting segment were as follows:

ITPS—Revenue attributable to our ITPS segment was \$874.1 million for the year ended December 31, 2021 compared to \$1,005.0 million for the year ended December 31, 2020. The revenue decline of \$130.9 million, or 13.0%, is primarily attributable to lower volumes and underutilization of resources as a result of COVID-19 in addition to the impact of exiting contracts and statements of work with certain customers that we believe was unpredictable, non-recurring and were not a strategic fit to Company's long-term success or unlikely to achieve the Company's long-term target margins ("transition revenue").

HS—For the year ended December 31, 2021, revenue attributable to our HS segment decreased by \$1.2 million, or 0.6%, to \$217.8 million from \$219.0 million for the year ended December 31, 2020. The decrease in revenue was primarily driven by lower transaction volumes from the impact of COVID-19 on our healthcare customers.

LLPS—Revenue attributable to our LLPS segment was \$74.6 million for the year ended December 31, 2021 compared to \$68.5 million for the year ended December 31, 2020. The increase in revenue by \$6.2 million, or 9.0%, is primarily due to an increase in legal claims administration services.

Cost of Revenue

For the year ended December 31, 2021, our cost of revenue decreased by \$134.4 million, or 13.1%, compared to the year ended December 31, 2020. In our ITPS and HS segments, the decrease was primarily attributable to the corresponding decline in revenues and operational efficiencies. Costs to our ITPS segment decreased by \$142.8 million, or 17.5% while costs related to our HS and LLPS segments increased by \$3.5 million, or 2.2% and \$4.8 million, or 10.0%, respectively.

The decrease in cost of revenues on a consolidated basis was primarily due to a decrease in employee-related costs of \$77.7 million, lower travel costs of \$1.2 million, lower infrastructure and maintenance costs of \$26.0 million and lower pass through and other operating costs of \$29.6 million which primarily include supplies, cost of products, service expenses, postage and delivery. The lower costs were attributable to cost and capacity management as a result of COVID-19 and transition revenue impact during the year ended December 31, 2021.

Cost of revenue for the year ended December 31, 2021 was 76.2% of revenue compared to the 79.2% of revenue for the comparable same period in the prior year. The decrease in cost of revenues, as a percentage of revenues by 3.0% was primarily due to the impact of lower costs related to transition revenue that continues to be gradually removed to further improve the gross margin profile of the business.

Selling, General and Administrative Expenses

SG&A expenses decreased \$16.3 million, or 8.8%, to \$169.8 million for the year ended December 31, 2021, compared to \$186.1 million for the year ended December 31, 2020. The decrease was primarily attributable to lower employee related costs by \$15.5 million, lower travel costs of \$0.5 million, lower legal and professional fees of \$2.0 million, lower infrastructure, maintenance and operating costs of \$6.3 million, offset by higher other costs of \$7.9 million that included a charge of \$3.8 million for a settlement loss on our LLPS segment. SG&A expenses increased as a percentage of revenues to 14.6% for the year ended December 31, 2021 as compared to 14.4% for the year ended December 31, 2020.

Depreciation & Amortization

Total depreciation and amortization expense was \$77.1 million and \$94.0 million for the years ended December 31, 2021 and 2020, respectively. The decrease in total depreciation and amortization expense by \$16.8 million was primarily due to a reduction in depreciation expense as a result of the expiration of the lives of assets acquired in prior periods and decrease in intangibles amortization expense due to end of useful lives for certain intangible assets during the year ended December 31, 2021 compared to the year ended December 31, 2020.

Related Party Expenses

Related party expense was \$9.2 million for the year ended December 31, 2021 compared to \$5.4 million for the year ended December 31, 2020. The increase in expense is due to higher amount of fees payable to Rule 14, LLC under the master service agreement for higher usage of services.

Interest Expense

Interest expense was \$168.0 million for the year ended December 31, 2021 compared to \$173.9 million for the year ended December 31, 2020. The decrease in interest costs was partially attributable to lower interest on senior secured term loan facility and other interest accruals incurred during the year ended December 31, 2020.

Debt Modification and Extinguishment Costs (Gain), net

A net gain of \$16.7 million for the year ended December 31, 2021 compared to a net loss of \$9.6 million for the year ended December 31, 2020.

For the year ended December 31, 2021, the Company recorded a gain on early extinguishment of debt of \$30.6 million in connection with the repurchases of senior secured term loans and secured 2023 notes. This gain was offset by \$12.9 million in modification of debt under ASC 470-50 for the cost of exchange of notes under the Public Exchange in December of 2021.

The Company recognized \$1.3 million and \$8.3 million in debt extinguishment costs during 2020, for the partial debt extinguishment resulting from amendment to the senior secured term loan in 2020 and the extinguishment of A/R Facility, respectively.

Sundry Expense (Income), net

The increase in income by \$0.5 million over the prior year period was primarily attributable to exchange rate fluctuations on foreign currency transactions.

Other Expense (Income), net

Other expense, net was \$0.4 million for the year ended December 31, 2021 compared to other income of \$34.8 million for the year ended December 31, 2020. Other income for the year ended December 31, 2020 was primarily due to the Company's divestment in SourceHOV Tax, LLC as part of our strategic plan to sell non-core business assets as well as gains on the sale of physical records storage and logistics business.

Income Tax Expense

We had an income tax expense of \$11.7 million for the year ended December 31, 2021 compared to income tax expense of \$13.6 million for the year ended December 31, 2020. The decrease in tax expense from the prior year was attributable to the impact of the change in our judgment in 2021 related to the realizability of deferred tax assets in certain state and foreign jurisdictions.

Results of Operations

Year Ended December 31, 2020, Compared to Year Ended December 31, 2019

		Year Ended December 31,				
		2020		2019		
Revenue:						
ITPS	\$	1,005,043	\$	1,234,284		
HS		219,047		256,721		
LLPS		68,472		71,332		
Total revenue		1,292,562		1,562,337		
Cost of revenue (exclusive of depreciation and amortization):						
ITPS		815,013		1,001,655		
HS		159,917		180,045		
LLPS		48,614		43,035		
Total cost of revenues		1,023,544		1,224,735		
Selling, general and administrative expenses (exclusive of depreciation and	d					
amortization)		186,104		198,864		
Depreciation and amortization		93,953		100,903		
Impairment of goodwill and other intangible assets		_		349,557		
Related party expense		5,381		9,501		
Operating profit (loss)		(16,420)		(321,223)		
Interest expense, net		173,878		163,449		
Debt modification and extinguishment costs (gain), net		9,589		1,404		
Sundry expense (income), net		(153)		969		
Other expense (income), net		(34,788)		14,429		
Net loss before income taxes		(164,946)		(501,474)		
Income tax expense		(13,584)		(7,642)		
Net loss	\$	(178,530)	\$	(509,116)		

Revenue

For the year ended December 31, 2020, our revenue decreased by \$269.8 million, or 17.3%, to \$1,292.6 million from \$1,562.3 million for the year ended December 31, 2019. We experienced revenue declines in all of our segments primarily due to lower transaction volumes since mid-March as a result of COVID-19. Our ITPS, HS, and LLPS segments constituted 77.8%, 16.9%, and 5.3% of total revenue, respectively, for the year ended December 31, 2020, compared to 79.0%, 16.4%, and 4.6%, respectively, for the year ended December 31, 2019. The revenue changes by reporting segment were as follows:

ITPS—For the year ended December 31, 2020, revenue attributable to our ITPS segment decreased by \$229.2 million, or 18.6% compared to the same period in the prior year. The majority of this revenue decline is attributable to exiting contracts and statements of work in late 2019 from certain customers with revenue that we believe was unpredictable, non-recurring and were not a strategic fit to Company's long-term success or unlikely to achieve the Company's long-term target margins ("transition revenue") in addition to lower transaction volumes since mid-March as a result of COVID-19.

HS— For the year ended December 31, 2020, revenue attributable to our HS segment decreased by \$37.7 million, or 14.7% compared to the same period in the prior year primarily due to impact of COVID-19 on our healthcare customers.

LLPS— For the year ended December 31, 2020, revenue attributable to our LLPS segment decreased by \$2.9 million, or 4.0% compared to the same period in the prior year primarily due to a decline in legal claims administration services.

Cost of Revenue

For the year ended December 31, 2020, our direct costs decreased by \$201.2 million, or 16.4%, compared to the year ended December 31, 2019. In our ITPS and HS segments, the decrease was primarily attributable to the corresponding decline in revenues. Costs on ITPS segment decreased by \$186.6 million, or 18.6%, and HS segment decreased by \$20.1 million, or 11.2%. Costs on LLPS segment increased by \$5.6 million, or 13.0%.

The decrease in cost of revenues was primarily due to a decrease in employee-related costs of \$103.1 million, lower travel costs of \$4.4 million, lower infrastructure and maintenance costs of \$17.6 million and other operating costs of \$29.5 million. The lower costs were attributable to cost and capacity management as a result of COVID-19 and transition revenue impact during the year ended December 31, 2020. Cost of revenue includes accelerated amortization of \$3.7 million for an operating lease right-of-use asset as the Company decided to permanently close one of its production facilities.

Cost of revenue for the year ended December 31, 2020 was 79.2% compared to 78.4% for the comparable same period in the prior year. The increase in cost of revenues, as a percentage of revenues by 0.8% was primarily due to the impact of costs related to the transition revenue that we expect to be gradually removed to further improve the gross margin profile of the business.

Selling, General and Administrative Expenses

SG&A expenses decreased \$12.7 million, or 6.4%, to \$186.1 million for the year ended December 31, 2020, compared to \$198.9 million for the year ended December 31, 2019. The decrease was primarily attributable to lower employee related costs by \$13.0 million, lower travel costs of \$4.0 million, lower infrastructure and maintenance costs of \$1.8 million and lower other costs of \$4.3 million offset by higher professional fees of \$10.4 million.

SG&A expenses increased as a percentage of revenues to 14.4% in 2020 as compared to 12.7% in 2019. The increase, as a percentage of revenues by 1.7%, was primarily due to the decline in revenues brought on by the COVID-19 pandemic and the transition revenue.

Depreciation & Amortization

Total depreciation and amortization expense was \$94.0 million and \$100.9 million for the year ended December 31, 2020 and 2019, respectively. The decrease in total depreciation and amortization expense by \$7.0 million was primarily due to a reduction in depreciation expense as a result of the expiration of the lives of assets acquired in prior periods and decrease in intangibles amortization expense due to end of useful lives for certain intangible assets during the year ended December 31, 2020 compared to the year ended December 31, 2019.

Impairment of Goodwill and Other Intangible Assets

The Company recorded no impairment of goodwill and other intangible assets during the year 2020. Impairment of goodwill and other intangible assets for the year ended December 31, 2019 was \$349.6 million.

Related Party Expenses

Related party expense was \$5.4 million and \$9.5 million for the year ended December 31, 2020 and 2019, respectively. The lower related party expense in 2020 is attributable to lower reimbursements made to Ex-Sigma and Ex-Sigma 2. In 2019 the Company paid approximately \$4.3 million in respect of legal expenses, premium payments on the \$55.8 million margin loan (obtained by Ex-Sigma 2 in 2017 to purchase additional common and preferred shares from the Company to help meet the minimum cash requirements needed to close the Novitex Business Combination) and other expenses related to secondary offerings that did not recur in 2020.

Interest Expense

Interest expense was \$173.9 million and \$163.4 million for the year ended December 31, 2020 and 2019, respectively. The increase in interest costs was partially attributable to the interest on securitization facilities and other interest accruals that was not incurred during the corresponding period in 2019.

Debt Modification and Extinguishment Costs (Gain), net

Loss on extinguishment of debt for the years ended December 31, 2020 and 2019 was \$9.6 million and \$1.4 million respectively. The Company recognized \$1.3 million and \$8.3 million in debt extinguishment costs during 2020, for the partial debt extinguishment resulting from amendment to the Term Loan in 2020 and the extinguishment of A/R Facility, respectively. The repricing and issuance of the 2019 incremental Term Loans resulted in the partial debt extinguishment, for which Exela recognized \$1.4 million in debt extinguishment costs during 2019.

Sundry Expense (Income)

The decrease of \$1.1 million over the prior year period was primarily attributable to foreign currency transaction gain / losses associated with exchange rate fluctuations.

Other Expense (Income)

Other expense (income), net was \$(34.8) million and \$14.4 million for the year ended December 31, 2020 and 2019, respectively. The change was primarily due to the \$35.5 million resulting from gain recognized on the sale of SourceHOV Tax, LLC and the \$8.7 million gain on the sale of the physical records storage and logistics business. Other expense (income) also includes an interest rate swap entered into in 2017. The interest rate swap was not designated as a hedge. As such, changes in the fair value of this derivative instrument are recorded directly in earnings. For the year ended December 31, 2020, the fair value of the interest swap liability decreased resulting in a gain of \$0.4 million.

Income Tax Expense

We had an income tax expense of \$13.6 million and \$7.6 million for the year ended December 31, 2020 and 2019, respectively. The change in the income tax expense was primarily attributable to our change in judgment related to the realizability of certain deferred tax assets. The change in the effective tax rate for the year ended December 31, 2020, resulted from permanent tax adjustments and valuation allowances, including valuation allowances against disallowed interest expense deferred tax assets that are not more-likely-than-not to be realized.

Other Financial Information (Non-GAAP Financial Measures)

We view EBITDA and Adjusted EBITDA as important indicators of performance. We define EBITDA as net income, plus taxes, interest expense, and depreciation and amortization. We define Adjusted EBITDA as EBITDA plus optimization and restructuring charges, including severance and retention expenses; transaction and integration costs; other non-cash charges, including non-cash compensation, (gain) or loss from sale or disposal of assets, and impairment charges; and management fees and expenses.

We present EBITDA and Adjusted EBITDA because we believe they provide useful information regarding the factors and trends affecting our business in addition to measures calculated under GAAP. Additionally, our credit agreement requires us to comply with certain EBITDA related metrics. Refer to—"Liquidity and Capital Resources—Indebtedness."

Note Regarding Non-GAAP Financial Measures

EBITDA and Adjusted EBITDA are not financial measures presented in accordance with GAAP. We believe that the presentation of these non-GAAP financial measures will provide useful information to investors in assessing our financial performance and results of operations as our board of directors and management use EBITDA and Adjusted

EBITDA to assess our financial performance, because it allows them to compare our operating performance on a consistent basis across periods by removing the effects of our capital structure (such as varying levels of interest expense), asset base (such as depreciation and amortization) and items outside the control of our management team. Net loss is the GAAP measure most directly comparable to EBITDA and Adjusted EBITDA. Our non-GAAP financial measures should not be considered as alternatives to the most directly comparable GAAP financial measure. Each of these non-GAAP financial measures has important limitations as analytical tools because they exclude some but not all items that affect the most directly comparable GAAP financial measures. These non-GAAP financial measures are not required to be uniformly applied, are not audited and should not be considered in isolation or as substitutes for results prepared in accordance with GAAP. Because EBITDA and Adjusted EBITDA may be defined differently by other companies in our industry, our definitions of these non-GAAP financial measures may not be comparable to similarly titled measures of other companies, thereby diminishing their utility.

The following tables present a reconciliation of EBITDA and Adjusted EBITDA to our net loss, the most directly comparable GAAP measure, for the years ended December 31, 2021, 2020, and 2019:

	Year Ended December 31,			
	2021	2020	2019	
Net Loss	\$ (142,390)	\$ (178,530)	\$ (509,116)	
Taxes	11,656	13,584	7,642	
Interest expense	168,048	173,878	163,449	
Depreciation and amortization	77,150	93,953	100,903	
EBITDA	114,464	102,885	(237,122)	
Optimization and restructuring expenses (1)	22,246	45,616	73,936	
Transaction and integration costs (2)	15,872	16,620	5,703	
Non-cash equity compensation (3)	3,940	2,846	7,827	
Other charges including non-cash (4)	32,484	26,154	21,382	
Loss/(Gain) on sale of assets (5)	(2,779)	114	301	
Loss/(Gain) on business disposals (6)	1,296	(44,595)	_	
Debt modification and extinguishment costs (gain), net	(16,689)	9,589	1,404	
Loss/(Gain) on derivative instruments (7)	(893)	375	4,337	
Contract costs (8)	4,268	4,317	17,046	
Dissenting shareholders expense (relating to the Appraisal Action)	_	_	10,431	
Litigation reserve	(925)	9,624		
Impairment of goodwill and other intangible assets			349,557	
Adjusted EBITDA	173,284	173,545	254,802	

- (1) Adjustment represents net salary and benefits associated with positions, current vendor expenses and existing lease contracts that are part of the on-going savings and productivity improvement initiatives in process transformation, customer transformation and post-merger or acquisition integration.
- (2) Represents costs incurred related to transactions for completed or contemplated transactions during the period.
- (3) Represents the non-cash charges related to restricted stock units and options that vested during the year at Ex-Sigma in the case of the SourceHOV 2013 Long Term Incentive Plan assumed by it in connection with the Novitex Business Combination and the Company under the 2018 Stock Incentive Plan.
- (4) Represents fair value adjustments to deferred revenue and deferred rent accounts established as part of purchase accounting and other non-cash charges. Other charges include severance, retention bonus, facility consolidation and other transition costs.
- (5) Represents a loss/(gain) recognized on the disposal of property, plant, and equipment and other assets.
- (6) Represents a loss/(gain) recognized on the disposal of noncore-business assets.

- (7) Represents the impact of changes in the fair value of an interest rate swap entered into during the fourth quarter of 2017.
- (8) Represents costs incurred on new projects, contract start-up costs and project ramp costs.

Liquidity and Capital Resources

Overview

At December 31, 2021, cash and cash equivalents totaled \$48.1 million and we had no unutilized availability under our senior secured revolving credit facility.

We currently expect to spend approximately \$15.0 to \$20.0 million on total capital expenditures over the next twelve months. We will continue to evaluate additional capital expenditure needs that may arise due to changes in the business model due to COVID-19 and remote working.

As of December 31, 2021 and in comparison to December 31, 2020, the Company has reduced debt by \$338.5 million under previously announced initiatives. With an objective to increase free cash flows and in order to maintain sufficient liquidity to support profitable growth, the Company is pursuing further reduction in debt and repricing of existing debt. The Company will continue to pursue the sale of certain non-core businesses that are not central to the Company's long-term strategic vision and invest in acquisition of businesses that enhance the value proposition. There can be no assurances that any of these initiatives will be consummated or will achieve its desired result.

On March 26, 2020, the Delaware Court of Chancery entered a judgment against one of our subsidiaries in the amount of \$57.7 million inclusive of costs and interest arising out of the petition for appraisal pursuant to 8 Del. C. § 262 in the Delaware Court of Chancery, captioned Manichaean Capital, LLC, et al. v. SourceHOV Holdings, Inc., C.A. No. 2017 0673 JRS (pursuant to which former stockholders of SourceHOV sought, among other things, a determination of the fair value of their 10,304 SourceHOV shares at the time of the Novitex Business Combination) (the "Appraisal Action"). On December 31, 2021, we agreed to settle the Appraisal Action along with a separate case brought by the same plaintiffs for \$63.4 million. Accordingly as of December 31, 2021, the Company accrued a liability of \$63.4 million for these matters, all of which is expected to be paid during the first half of 2022 (\$40 million having already been paid as of March 16, 2022).

On March 27, 2020, the Coronavirus Aid, Relief, and Economic Security Act ("CARES Act") was enacted in response to the COVID-19 pandemic. The CARES Act, among other things, includes provisions relating to refundable payroll tax credits, deferment of employer side social security payments, net operating loss carryback periods, alternative minimum tax credit refunds, modifications to the net interest deduction limitations and technical corrections to tax depreciation methods for qualified improvement property. The Company has implemented favorable provisions of the CARES Act, including the refundable payroll tax credits and the deferment of employer social security payments. At the end of 2021, the Company paid a portion of the deferred employer social security due as per IRS guidance. The remaining balance of deferred employer social security taxes will be paid by the end of fiscal 2022. The Company has utilized recently enacted COVID-19 relief measures in various European jurisdictions, including permitted deferrals of certain payroll, social security and value added taxes. At the end of 2021, the Company paid a portion of these deferred payroll taxes, social security and value added taxes. The remaining balance of deferred payroll taxes, social security and value added taxes appeared to the paid by the end of fiscal 2022 as per deferment timeline.

On December 17, 2020, certain subsidiaries of the Company entered into a \$145.0 million securitization facility with a five year term (the "Securitization Facility"). On December 17, 2020 the Company made the initial borrowing of approximately \$92.0 million under the Securitization Facility and used a portion of the proceeds to repay previous securitization facility, which terminated on such date. The Company used the remaining proceeds for general corporate purposes.

On March 15, 2021, the Company, entered into a securities purchase agreement with certain accredited institutional investors pursuant to which the Company issued and sold to ten accredited institutional investors in a private

placement an aggregate of 9,731,819 unregistered shares of the Company's Common Stock at a price of \$2.75 per share and an equal number of warrants, generating gross proceeds to the Company of \$26.8 million. Cantor Fitzgerald acted as underwriter in connection with such sale of unregistered securities and received a placement fee of 5.5% of gross proceeds in connection with such service. In selling the shares without registration, the Company relied on exemptions from registration available under Section 4(a)(2) of the Securities Act of 1933 and Rule 506 promulgated thereunder. Each private placement warrant entitles the holder to purchase one share of Common Stock, will be exercisable at an exercise price of \$4.00 per share beginning on September 19, 2021 and will expire on September 19, 2026.

On May 27, 2021, the Company entered into an At Market Issuance Sales Agreement ("First ATM Agreement") with B. Riley Securities, Inc. ("B. Riley") and Cantor Fitzgerald & Co. ("Cantor"), as distribution agents under which the Company may offer and sell shares of the Company's Common Stock from time to time through the Distribution Agents, acting as sales agent or principal. On September 30, 2021, the Company entered into a second At Market Issuance Sales Agreement with B. Riley, BNP Paribas Securities Corp., Cantor, Mizuho Securities USA LLC and Needham & Company, LLC, as distribution agents (together with the First ATM Agreement, the "ATM Agreement").

Sales of the shares of Common Stock under the ATM Agreement, will be in "at the market offerings" as defined in Rule 415 under the Securities Act, including, without limitation, sales made directly on or through the Nasdaq or on any other existing trading market for the Common Stock, as applicable, or to or through a market maker or any other method permitted by law, including, without limitation, negotiated transactions and block trades. Shares of Common Stock sold under the ATM Agreement are offered pursuant to the Company's Registration Statement on Form S-3 (File No. 333-255707), filed with the SEC on May 3, 2021, and declared effective on May 12, 2021 (the "2021 Registration Statement"), and the prospectus dated May 12, 2021 included in the 2021 Registration Statement and the related prospectus supplements for sales of shares of Common Stock as follows:

			Weighted		
		Number of	Average Price Per	r Gross	Net
Supplement	Period	Shares Sold	Share	Proceeds	Proceeds
Prospectus supplement dated May 27, 2021	May 28, 2021 and	49,423,706	\$2.008	\$99.3 million	\$95.7 million
with an aggregate offering price of up to	through July 1, 2021				
\$100 million ("Common ATM Program-1")					
Prospectus supplement dated June 30, 2021	June 30, 2021 and	57,580,463	\$2.603	\$149.9	\$144.4
with an aggregate offering price of up to	through September 2,			million	million
\$150 million ("Common ATM Program-2")	2021				
Prospectus supplement dated September 30,	October 6, 2021	98,594,447	\$1.327	\$130.8	\$126.4
2021 with an aggregate offering price of up	through December 31,			million	million
to \$250.0 million ("Common ATM	2021				
Program-3")					

*** 1 4 1

Cash Flows

The following table summarizes our cash flows for the periods indicated:

	Year Ended December 31,						
	2021		2020			2019	
Net cash used in operating activities	\$	(111,534)	\$	(29,781)	\$	(63,851)	
Net cash provided by (used in) investing activities		(9,261)		21,438		(25,182)	
Net cash provided by financing activities		98,651		63,362		59,139	
Subtotal		(22,144)		55,019		(29,894)	
Effect of exchange rates on cash		(105)		1,191		139	
Net increase (decrease) in cash and cash equivalents		(22,249)		56,210		(29,755)	

Analysis of Cash Flow Changes between the years ended December 31, 2021, December 31, 2020, and December 31, 2019

Operating Activities— Net cash used in operating activities was \$111.5 million for the year ended December 31, 2021, compared to cash used in operating activities of \$29.8 million for the year ended December 31, 2020. The increase of \$81.7 million in cash used in operating activities for the year ended December 31, 2021 was due to lower cash flow from accounts receivable and lower cash flows from accounts payable and accrued liabilities.

Net cash used in operating activities was \$29.8 million for the year ended December 31, 2020, compared to cash used in operating activities of \$63.8 million for the year ended December 31, 2019. The increase of \$34.0 million in cash flows from operating activities for the year ended December 31, 2020 was due to lower Gross profits in the corresponding period offset by higher cash flow from working capital primarily driven by \$46 million improvement in our accounts receivables. "Gross profit" is defined as revenue less cost of revenue (exclusive of depreciation and amortization). This decrease in cash flow was significantly offset by higher cash flows from accounts receivables.

Investing Activities— Net cash used in investing activities was \$9.2 million for the year ended December 31, 2021, compared to cash provided by investing activities of \$21.4 million for the year ended December 31, 2020. The increase of \$30.6 million in cash used in investing activities for the year ended December 31, 2021 was primarily due to \$50.1 million total cash proceeds received from asset sales in 2020, higher additions to Property, plant and equipment and development of internal software, offset by \$12.5 million used in partial settlement of the liabilities related to the healthcare acquisition announced early in the first quarter of 2019.

Net cash provided by investing activities was \$21.4 million for the year ended December 31, 2020, compared to cash used in investing activities of \$25.2 million for the year ended December 31, 2019. The increase of \$46.6 million in cash used in investing activities for the year ended December 31, 2020 was primarily due to \$50.1 million total cash proceeds received from asset sales, lower additions to Property, plant and equipment and development of internal software offset by partial settlement of the liabilities related to the healthcare acquisition announced early in the first quarter of 2019.

Financing Activities— Net cash provided by financing activities was \$98.7 million for the year ended December 31, 2021, compared to cash provided by financing activities of \$63.4 million for the year ended December 31, 2020. The increase of \$35.3 million in cash provided by financing activities for the year ended December 31, 2021 was primarily result of \$391.6 million of net proceeds from equity offerings offset by debt repurchases and repayments of our term loans and senior notes of \$380.5 million.

Net cash provided by financing activities was \$63.4 million for the year ended December 31, 2020, compared to cash provided by financing activities of \$59.1 million for the year ended December 31, 2019. The increase of \$4.3 million in cash provided by financing activities for the year ended December 31, 2020 was primarily due to the proceeds from securitization facilities and revolving credit facility offset by principal payments made on debt.

Indebtedness

In connection with the Novitex Business Combination, we acquired debt facilities and issued notes totaling \$1.4 billion. Proceeds from the indebtedness were used to pay off credit facilities existing immediately before the Novitex Business Combination.

Senior Credit Facilities

On July 12, 2017, subsidiaries of the Company entered into a First Lien Credit Agreement with Royal Bank of Canada, Credit Suisse AG, Cayman Islands Branch, Natixis, New York Branch and KKR Corporate Lending LLC (the "Credit Agreement") providing Exela Intermediate LLC, a wholly owned subsidiary of the Company, upon the terms and subject to the conditions set forth in the Credit Agreement, (i) a \$350.0 million senior secured term loan maturing July 12, 2023 with an original issue discount of \$7.0 million, and (ii) a \$100.0 million senior secured revolving facility maturing July 12, 2022 (the "Revolving Credit Facility").

On July 13, 2018, we were able to refinance the \$343.4 million of term loans then outstanding under the Credit Agreement (the "Repricing Term Loans") and borrowed an additional \$30.0 million pursuant to incremental term loans (the "2018 Incremental Term Loans"). The proceeds of the 2018 Incremental Term Loans were used by the Company for general corporate purposes and to pay related fees and expenses.

On April 16, 2019, subsidiaries of the Company borrowed a further \$30.0 million pursuant to incremental term loans (the "2019 Incremental Term Loans", and, together with the 2018 Incremental Terms Loans and Repricing Term Loans, the "Term Loans"). The proceeds of the 2019 Incremental Term Loans were used to replace cash spent for acquisitions, pay related fees, expenses and related borrowings for general corporate purposes.

The Term Loans bear interest at a rate per annum of, at the borrower's option, either (a) a LIBOR rate determined by reference to the costs of funds for Eurodollar deposits for the interest period relevant to such borrowing, adjusted for certain additional costs, subject to a 1.0% floor, or (b) a base rate determined by reference to the highest of (i) the federal funds rate plus 0.5%, (ii) the prime rate and (iii) the one-month adjusted LIBOR plus 1.0%, in each case plus an applicable margin of 6.5% for LIBOR loans and 5.5% for base rate loans. The Term Loans will mature on July 12, 2023. As of December 31, 2021, the interest rate applicable for the first lien senior secured term loan was 7.5%.

The Term Loans are jointly and severally, irrevocably and unconditionally guaranteed by the nearly all of Company's U.S. subsidiaries, as a primary obligors and not merely as a sureties.

The borrower may voluntarily repay the Term Loans at any time, without prepayment premium or penalty, subject to customary "breakage" costs with respect to LIBOR rate loans. Other than as described above, the terms, conditions and covenants applicable to the Incremental Term Loans are consistent with the terms, conditions and covenants that were applicable to the Repricing Term Loans under the Credit Agreement.

On May 18, 2020, we amended the Credit Agreement to, among other things, extend the time for delivery of its audited financial statements for the year ended December 31, 2019 and its financial statements for the quarter ended March 31, 2020. Pursuant to the amendment, we also agreed to amend the Credit Agreement to, among other things: restrict the borrower and its subsidiaries' ability to designate or invest in unrestricted subsidiaries; incur certain debt; create certain liens; make certain investments; pay certain dividends or other distributions on account of its equity interests; make certain asset sales or other dispositions (or utilize the proceeds of certain asset sales to reinvest in the business); or enter into certain affiliate transactions pursuant to the negative covenants under the Credit Agreement. In addition, pursuant to the amendment, the borrower under the Credit Agreement was required to maintain minimum Liquidity (as defined in the amendment) of \$35.0 million.

On December 9, 2021, in a separate transaction referred to as "Private Exchange" (outside of the Public Exchange as discussed below), we agreed with three (3) of its term loan lenders for partial repayment and partial exchange of their outstanding balance of senior secured term loan under Credit Agreement for the new 2026 Notes. The Company agreed with these participating lenders to repay outstanding balance of \$212.1 million of senior secured term loan under Credit Agreement payable to them in cash consideration of \$84.3 million and in new 2026 Notes of \$127.8 million. In connection with the Private Exchange transaction, the exchanging lenders provided consents to amend the Credit Agreement to (i) eliminate all affirmative covenants, (ii) eliminate all negative covenants and (iii) eliminate certain events of default (other than events of default relating to payment obligations).

As a result of the Private Exchange, repurchases (as discussed below) and periodic principal repayments, \$93.2 million aggregate principal amount of the senior secured term loan remains outstanding as of December 31, 2021.

Revolving Credit Facility; Letters of Credit

As of December 31, 2021 and December 31, 2020, our \$100 million Revolving Credit Facility was fully drawn taking into account letters of credit issued thereunder. As of December 31, 2021 and December 31, 2020, we had outstanding irrevocable letters of credit totaling approximately \$0.5 million and \$19.5 million, respectively, under the Revolving Credit Facility.

Upon the closing of the Novitex Business Combination on July 12, 2017, subsidiaries of the Company issued \$1.0 billion in aggregate principal amount of 10.0% First Priority Senior Secured Notes due 2023 (the "2023 Notes"). The 2023 Notes bear interest at a rate of 10.0% per year. We pay interest on the 2023 Notes on January 15 and July 15 of each year, commencing on January 15, 2018. The 2023 Notes are jointly and severally, irrevocably and unconditionally guaranteed by the nearly all of Company's U.S. subsidiaries, on a senior basis, as a primary obligors and not merely as a sureties. The 2023 Notes will mature on July 15, 2023.

On October 27, 2021, we launched an offer to exchange (the "Public Exchange") up to \$225.0 million in cash and new 11.500% First-Priority Senior Secured Notes due 2026 (the "2026 Notes") issued by subsidiaries of the Company's for the outstanding 2023 Notes. The Public Exchange was for \$900 in cash per \$1,000 principal amount of 2023 Notes tendered subject to proration. The maximum amount of cash to be paid was \$225.0 million and the offer was not subject to any minimum participation condition. In case of oversubscription to the cash offer, tendered 2023 Notes would be accepted for cash on a pro rata basis (as a single class). The balance of any tendered 2023 Notes not accepted for cash would be exchanged into 2026 Notes on the basis of \$1,000 principal amount of new 2026 Notes for each \$1,000 principal amount of outstanding 2023 Notes tendered.

As of the expiration time of the Public Exchange, \$912,660,000 aggregate principal amount, or approximately 91.3%, of the 2023 Notes were validly tendered pursuant to the Public Exchange. On December 9, 2021, upon the settlement of the Public Exchange, \$662,660,000 aggregate principal amount of the 2026 Notes were issued and an aggregate \$225.0 million in cash (plus accrued but unpaid interest) was paid to participating holders in respect of the validly tendered 2023 Notes.

As a result of the Public Exchange and repurchases (as discussed below), \$22.8 million aggregate principal amount of the 2023 Notes remains outstanding as of December 31, 2021.

In conjunction with the Public Exchange, we also solicited consents to amend certain provisions in the indenture governing the 2023 Notes ("Notes Amendments"). On December 1, 2021, on receipt of the requisite consents to the Notes Amendments, the Company, and Wilmington Trust, National Association, as trustee (the "2023 Notes Trustee"), entered into a third supplemental indenture (the "Third Supplemental Indenture") to the indenture, dated as of July 12, 2017 (as amended and supplemented by (i) the first supplemental indenture, dated as of July 12, 2017 and (ii) the second supplemental indenture, dated as of May 20, 2020, the "2023 Notes Indenture") governing the outstanding 2023 Notes. The Third Supplemental Indenture amends the 2023 Notes Indenture and the 2023 Notes to eliminate substantially all of the restrictive covenants, eliminate certain events of default, modify covenants regarding mergers and consolidations and modify or eliminate certain other provisions, including certain provisions relating to future guarantors and defeasance, contained in the 2023 Notes Indenture and the 2023 Notes. In addition, all of the collateral securing the 2023 Notes was released pursuant to the Third Supplemental Indenture.

Senior Secured 2026 Notes

On December 9, 2021, subsidiaries of the Company issued \$790.5 million in aggregate principal amount of 2026 Notes under the Public Exchange and Private Exchange transactions discussed above. Apart from this, during December 2021 the Company issued and sold \$4.5 million in aggregate principal amount of 2026 Notes generating net proceeds of \$3.6 million. The 2026 Notes are guaranteed by certain subsidiaries of the Company. The 2026 Notes bear interest at a rate of 11.5% per year. We will pay interest on the 2026 Notes on January 15 and July 15 of each year, commencing on July 15, 2022. The 2026 Notes will mature on July 12, 2026. As of December 31, 2021, we were in compliance with all covenants required under the 2026 Notes.

On or after December 1, 2022, we may redeem the 2026 Notes in whole or in part from time to time, at a redemption price of 100%, plus accrued and unpaid interest, if any, to, but excluding, the applicable redemption date. In addition, prior to December 1, 2022, we may redeem the 2026 Notes in whole or in part from time to time, at a redemption price equal to 100% of the principal amount of the 2026 Notes redeemed, plus the Applicable Premium as of, and accrued and unpaid interest, if any, to, but excluding, the applicable redemption date. "Applicable Premium"

means, with respect to any 2026 Note on any applicable redemption date, as determined by us, the greater of: (1) 1% of the then outstanding principal amount of the 2026 Note; and (2) the excess of: (a) the present value at such redemption date of (i) the redemption price of the 2026 Note, at December 1, 2022 plus (ii) all required interest payments due on the 2026 Note through December 1, 2022 (excluding accrued but unpaid interest), computed using a discount rate equal to the treasury rate as of such redemption date plus 50 basis points; over (b) the then outstanding principal amount of the 2026 Note.

Repurchases

In July 2021 we commenced a debt buyback program to repurchase 2023 Notes and senior secured term loans under the Credit Agreement, which is ongoing. During the year ended December 31, 2021, we repurchased \$64.5 million of the outstanding principal amount of our 2023 Notes for a net cash consideration of \$48.4 million. The gain on early extinguishment of debt for the 2023 Notes during the year ended December 31, 2021 totaled \$15.3 million and is inclusive of \$0.6 million and \$0.2 million write off of original issue discount and debt issuance costs, respectively. During the year ended December 31, 2021, we also repurchased \$40.0 million of the outstanding principal amount of our senior secured term loans under the Credit Agreement for a net cash consideration of \$22.8 million. The gain on early extinguishment of debt for the senior secured term loan during the year ended December 31, 2021 totaled \$15.3 million and is inclusive of \$0.4 million and \$1.5 million write off of original issue discount and debt issuance costs, respectively.

BRCC Facility

On November 17, 2021, GP2 XCV, LLC, a subsidiary of the Company ("GP2 XCV"), entered into a borrowing facility with B. Riley Commercial Capital, LLC pursuant to which the Company was able to borrow an original principal amount of \$75.0 million, which was later increased to \$115.0 million as of December 7, 2021 (as the same may be amended from time to time, the "BRCC Facility"). The BRCC Facility is secured by a lien on all the assets of GP2 XCV and by a pledge of the equity of GP2 XCV. GP2 XCV is a bankruptcy-remote entity and as such its assets are not available to other creditors of the Company or any of its subsidiaries other than GP2 XCV. The facility will mature on March 31, 2023. Interest under the BRCC Facility accrues at a rate of 11.5% per annum and is payable quarterly on the last business day of each March, June, September and December. The purpose of this facility was to fund certain repurchases of senior secured term loan under the Credit Agreement and to provide funding of Public Exchange transaction and Private Exchange transaction as discussed above. As of December 31, 2021, there were borrowings of \$115.0 million outstanding under the BRCC Facility.

Securitization Facilities

On December 17, 2020, certain subsidiaries of Company closed on Securitization Facility with a five year term. The Securitization Facility provided for an initial funding of approximately \$92.0 million supported by the receivables portion of the borrowing base and, subject to contribution, a further funding of approximately \$53.0 million supported by inventory and intellectual property. On December 17, 2020 we made the initial borrowing of approximately \$92.0 million under the Securitization Facility and used a portion of the proceeds to repay a previous securitization facility and used the remaining proceeds for general corporate purposes.

The initial documentation for the Securitization Facility includes (i) a Loan and Security Agreement (the "Securitization Loan Agreement"), dated as of December 10, 2020, by and among Exela Receivables 3, LLC (the "Securitization Borrower"), a wholly-owned indirect subsidiary of the Company, the lenders (each, a "Securitization Lender" and collectively the "Securitization Lenders"), Alter Domus (US), LLC, as administrative agent (the "Securitization Administrative Agent") and the Company, as initial servicer, pursuant to which the Securitization Lenders will make loans to the Securitization Borrower to be used to purchase receivables and related assets from the Securitization Parent SPE (as defined below), (ii) a First Tier Receivables Purchase and Sale Agreement (the, dated as of December 17, 2020, by and among Exela Receivables 3 Holdco, LLC (the "Securitization Parent SPE"), a whollyowned indirect subsidiary of the Company, and certain other indirect, wholly-owned subsidiaries of the Company listed therein (collectively, the "Securitization Originators"), and the Company, as initial servicer, pursuant to which each Securitization Originator has sold or contributed and will sell or contribute to the Securitization Parent SPE certain receivables and related assets in consideration for a combination of cash and equity in the Securitization Parent SPE, (iii)

a Second Tier Receivables Purchase and Sale Agreement, dated as of December 17, 2020, by and among, the Securitization Borrower, the Securitization Parent SPE and the Company, as initial servicer, pursuant to which Securitization Parent SPE has sold or contributed and will sell or contribute to the Securitization Borrower certain receivables and related assets in consideration for a combination of cash and equity in the Securitization Borrower, (iv) the Sub-Servicing Agreement, dated as of December 17, 2020, by and among the Company and each Securitization Originator, (v) the Pledge and Guaranty, dated as of the December 10, 2020, between the Securitization Parent SPE and the Administrative Agent, and (vi) the Performance Guaranty, dated as of December 17, 2020, between the Company, as performance guarantor, and the Securitization Administrative Agent (and together with all other certificates, instruments, UCC financing statements, reports, notices, agreements and documents executed or delivered in connection with the Securitization Loan Agreement, the "Securitization Agreements"). On April 11, 2021, the Company amended the Securitization Loan Agreement and agreed to, among other things, extend the option to contribute inventory and intellectual property to the borrowing base from April 10, 2021 to September 30, 2021 (which did not occur).

The Securitization Borrower, the Company, the Securitization Parent SPE and the Securitization Originators provide customary representations and covenants under the Securitization Agreements. The Securitization Loan Agreement provides for certain events of default upon the occurrence of which the Securitization Administrative Agent may declare the facility's termination date to have occurred and declare the outstanding Securitization Loan and all other obligations of the Securitization Borrower to be immediately due and payable, however the Securitization Facility does not include an ongoing liquidity covenant like the A/R Facility and aligns reporting obligations with the Company's other material indebtedness agreements.

The Securitization Borrower and Securitization Parent SPE were formed in December 2020, and are consolidated into the Company's financial statements. The Securitization Borrower and Securitization Parent SPE are bankruptcy remote entities and as such their assets are not available to creditors of the Company or any of its subsidiaries. Each loan under the Securitization Facility bears interest on the unpaid principal amount as follows: (i) if a Base Rate Loan, at a rate per annum equal to (x) the greatest of (a) the Prime Rate in effect on such day, (b) the Federal Funds Effective Rate in effect on such day plus 0.50% and (c) the Adjusted LIBOR Rate (as defined in the Securitization Loan Agreement) plus 1.00%, plus (y) 8.75%; or (ii) if a LIBOR Rate Loan, at the Adjusted LIBOR Rate plus 9.75%. As of December 31, 2021, there were borrowings of \$91.9 million outstanding under the Securitization Facility.

Selected Financial Information

The following selected consolidated financial data should be read in conjunction with Item 8, "Financial Statements and Supplementary Data" of this Annual Report in order to fully understand factors that may affect the comparability of the financial data. The following selected Consolidated Balance Sheet data as of December 31, 2021 and 2020 and selected Consolidated Statements of Operations for the years ended December 31, 2021, 2020 and 2019 are derived from our audited financial statements included in Item 8 of this Annual Report. The following selected consolidated financial data is provided here as historical trend information. The historical results do not necessarily indicate results expected for any future period.

		Year	End	led Decembe	r 31	,	
(in thousands, except share and per share data)	2021	2020		2019		2018	2017
Statements of Operations Information:							
Revenue	\$ 1,166,606	\$ 1,292,562	\$	1,562,337	\$	1,586,222	\$ 1,145,891
Cost of revenue (exclusive of depreciation and							
amortization)	889,095	1,023,544		1,224,735		1,213,403	827,544
Selling, general and administrative expenses							
(exclusive of depreciation and amortization)	169,781	186,104		198,864		184,908	220,955
Depreciation and amortization	77,150	93,953		100,903		138,077	98,890
Impairment of goodwill and other intangible assets	_	_		349,557		48,127	69,437
Related party expense	9,191	 5,381		9,501		12,403	 33,431
Operating (loss) income	21,389	(16,420)		(321,223)		(10,696)	(104,366)
Other expense (income), net:							
Interest expense, net	168,048	173,878		163,449		155,991	129,676
Debt modification and extinguishment costs (gain)	(16,689)	9,589		1,404		1,067	35,512

Sundry expense (income), net	363	(153)	969	(3,271)	2,295
Other expense (income), net	401	(34,788)	14,429	(3,030)	(1,297)
Net loss before income taxes	(130,734)	(164,946)	(501,474)	(161,453)	(270,552)
Income tax (expense) benefit	(11,656)	(13,584)	(7,642)	(8,353)	61,068
Net loss	(142,390)	(178,530)	(509,116)	(169,806)	(209,484)
Dividend equivalent on Series A Preferred Stock					
related to beneficial conversion feature	_	_	_	_	(16,375)
Cumulative dividends for Series A Preferred Stock	(1,576)	(1,309)	(3,309)	(3,655)	(2,489)
Net loss attributable to common stockholders	(143,966)	(179,839)	(512,425)	(173,461)	(228,348)
Loss per share:		-			
Basic	(1.22)	(3.66)	(10.55)	(3.52)	(6.53)
Diluted	(1.22)	(3.66)	(10.55)	(3.52)	(6.53)
Weighted average number of shares outstanding					
(1):					
Basic	118,001,162	49,144,429	48,572,979	49,257,696	34,971,461
Diluted	118,001,162	49,144,429	48,572,979	49,257,696	34,971,461

(1) Excluding in each case the 1,523,578 shares returned to the Company in the first quarter of 2020 in connection with the Appraisal Action, which were treated as outstanding until they were returned to the Company.

		Α	s of	December 31,		
(in thousands)	 2021	2020		2019	2018	2017
Balance Sheet Data:						
Cash and cash equivalents	\$ 20,775	\$ 68,221	\$	6,198	\$ 36,206	\$ 39,000
Accounts receivable, net of allowance for doubtful						
accounts	184,102	206,868		261,400	270,812	229,704
Working capital	(220,002)	(131,446)		(147,056)	(123,502)	(68,634)
Total Assets	1,037,023	1,157,779		1,258,324	1,627,823	1,717,232
Long-term debt, net of current maturities	1,104,399	1,498,004		1,398,385	1,306,423	1,276,094
Total liabilities	1,703,795	2,084,311		2,001,365	1,869,082	1,769,029
Total stockholders' deficit	(666,772)	(926,532)		(743,041)	(241,259)	(51,797)

Potential Future Transactions

We may, from time to time explore and evaluate possible strategic transactions, which may include joint ventures, as well as business combinations or the acquisition or disposition of assets. In order to pursue certain of these opportunities, additional funds will likely be required. Subject to applicable contractual restrictions, to obtain such financing, we may seek to use cash on hand, borrowings under our revolving credit facilities, or we may seek to raise additional debt or equity financing through private placements or through registered "at-the-market" or underwritten offerings. There can be no assurance that we will enter into additional strategic transactions or alliances, nor do we know if we will be able to obtain the necessary financing for transactions that require additional funds on favorable terms, if at all. In addition, pursuant to the Registration Rights Agreement that we entered into in connection with the closing of the Novitex Business Combination, certain of our stockholders have the right to demand underwritten offerings of our Common Stock. We may from time to time in the future explore, with certain of those stockholders the possibility of an underwritten public offering of our Common Stock held by those stockholders. There can be no assurance as to whether or when an offering may be commenced or completed, or as to the actual size or terms of the offering.

Critical Accounting Policies and Estimates

The preparation of financial statements requires the use of judgments and estimates. Our critical accounting policies are described below to provide a better understanding of how we develop our assumptions and judgments about future events and related estimations and how they can impact our financial statements. A critical accounting estimate is one that requires subjective or complex estimates and assessments, and is fundamental to our results of operations. We base our estimates on historical experience and on various other assumptions we believe to be reasonable according to the current facts and circumstances, the results of which form the basis for making judgments about the carrying values of assets and liabilities that are not readily apparent from other sources. We believe the current assumptions, judgments and estimates used to determine amounts reflected in our consolidated financial statements are appropriate; however,

actual results may differ under different conditions. This discussion and analysis should be read in conjunction with our consolidated financial statements and related notes included in this document.

Goodwill and other intangible assets: Goodwill and other intangible assets are initially recorded at their fair values. Goodwill represents the excess of the purchase price of acquisitions over the fair value of the net assets acquired. Our goodwill at December 31, 2021 and 2020 was \$358.3 million and \$359.8 million, respectively. Goodwill and other intangible assets not subject to amortization are tested for impairment annually or more frequently if events or changes in circumstances indicate that the asset might be impaired. Intangible assets with finite useful lives are amortized either on a straight-line basis over the asset's estimated useful life or on a basis that reflects the pattern in which the economic benefits of the intangible assets are realized.

Impairment of goodwill, long-lived and other intangible assets: Long-lived assets, such as property and equipment and finite-lived intangible assets are evaluated for impairment whenever events or changes in circumstances indicate that their carrying value may not be recoverable. Recoverability is measured by a comparison of their carrying amount to the estimated undiscounted cash flows to be generated by those assets. If the undiscounted cash flows are less than the carrying amount, we record impairment losses for the excess of the carrying value over the estimated fair value. Fair value is determined, in part, by the estimated cash flows to be generated by those assets. Our cash flow estimates are based upon, among other things, historical results adjusted to reflect our best estimate of future market rates, and operating performance. Development of future cash flows also requires us to make assumptions and to apply judgment, including timing of future expected cash flows, using the appropriate discount rates, and determining salvage values. The estimate of fair value represents our best estimates of these factors, and is subject to variability. Assets are generally grouped at the lowest level of identifiable cash flows, which is the reporting unit level for us. Changes to our key assumptions related to future performance and other economic factors could adversely affect our impairment valuation.

We conduct our annual goodwill impairment tests on October 1st of each year, or more frequently if indicators of impairment exist. When performing the annual impairment test, we have the option of performing a qualitative or quantitative assessment to determine if an impairment has occurred. If a qualitative assessment indicates that it is more likely than not that the fair value of a reporting unit is less than its carrying amount, we would be required to perform a quantitative impairment test for goodwill. A quantitative test requires comparison of fair value of the reporting unit to its carrying value, including goodwill. We use a combination of the Guideline Public Company Method of the Market Approach and the Discounted Cash Flow Method of the Income Approach to determine the reporting unit fair value. For the Guideline Public Company Method, our annual impairment test utilizes valuation multiples of publicly traded peer companies. For the Discounted Cash Flow Method, our annual impairment test utilizes discounted cash flow projections using market participant weighted average cost of capital calculation. If the fair value of goodwill at the reporting unit level is less than its carrying value, an impairment loss is recorded for the amount by which a reporting unit's carrying amount exceeds its fair value, limited to the total amount of goodwill allocated to that reporting unit.

We conducted our annual goodwill impairment tests for year 2021 and 2020 on October 1, 2021 and 2020, respectively, and concluded that there was no impairment in our goodwill and other intangible assets during these years.

Application of the goodwill impairment test requires judgment, including the identification of reporting units, allocation of assets and liabilities to reporting units, and determination of fair value. The determination of reporting unit fair value is sensitive to the amount of Revenue and EBITDA generated by us, as well as the Revenue and EBITDA market multiples used in the calculation. Additionally, the fair value is sensitive to changes in the valuation assumptions such as expected income tax rate, risk-free rate, asset beta, and various risk premiums. Unanticipated changes, including immaterial revisions, to these assumptions could result in a provision for impairment in a future period. Given the nature of these evaluations and their application to specific assets and time frames, it is not possible to reasonably quantify the impact of changes in these assumptions.

In the process of reconciling the fair values of the Company's reporting units to its overall market capitalization, the Company used a combination of both quantitative and qualitative considerations, arriving at the implied control premium of (9.1)%. The implied control premium was computed using the Company's closing stock price as of October 1, 2021.

<u>Revenue:</u> We account for revenue in accordance with ASC 606. A performance obligation is a promise in a contract to transfer a distinct good or service to the customer, and is the unit of account in ASC 606. Revenue is measured as the amount of consideration we expect to receive in exchange for transferring goods or providing services. The contract transaction price is allocated to each distinct performance obligation and recognized as revenue when, or as, the performance obligation is satisfied. All of our material sources of revenue are derived from contracts with customers, primarily relating to the provision of business and transaction processing services within each of our segments. We do not have any significant extended payment terms, as payment is received shortly after goods are delivered or services are provided. Refer to Note 2—Basis of Presentation and Summary of Significant Accounting Policies for additional information regarding our revenue recognition policy.

<u>Income Taxes:</u> We account for income taxes by using the asset and liability method. We account for income taxes regarding uncertain tax positions and recognize interest and penalties related to uncertain tax positions in income tax benefit/(expense) in the consolidated statements of operations.

The Tax Cuts and Jobs Act ("TCJA") was signed by the President of the United States and enacted into law on December 22, 2017. The TCJA significantly changes U.S. tax law by reducing the U.S. corporate income tax rate to 21% from 35%, adopting a territorial tax regime, creating new taxes on certain foreign sourced earnings and imposing a one-time transition tax on the undistributed earnings of certain non-U.S. subsidiaries.

Deferred income taxes are recognized on the tax consequences of temporary differences by applying enacted statutory tax rates applicable in future years to differences between the financial statement carrying amounts and the tax bases of existing assets and liabilities, as determined under tax laws and rates. A valuation allowance is provided when it is more likely than not that all or some portion of the deferred tax assets will not be realized. Due to numerous ownership changes, we are subject to limitations on existing net operating losses under Section 382 of the Internal Revenue Code. In the event we determine that we would be able to realize deferred tax assets that have valuation allowances established, an adjustment to the net deferred tax assets would be recognized as a component of income tax expense through continuing operations.

We engage in transactions (such as acquisitions) in which the tax consequences may be subject to uncertainty and examination by the varying taxing authorities. Significant judgment is required by us in assessing and estimating the tax consequences of these transactions. While our tax returns are prepared and based on our interpretation of tax laws and regulations, in the normal course of business the tax returns are subject to examination by the various taxing authorities. Such examinations may result in future assessments of additional tax, interest and penalties. For purposes of our income tax provision, a tax benefit is not recognized if the tax position is not more likely than not to be sustained based solely on its technical merits. Considerable judgment is involved in determining which tax positions are more likely than not to be sustained.

<u>Business Combinations:</u> We allocate the total cost of an acquisition to the underlying assets based on their respective estimated fair values. Determination of fair values involves significant estimates and assumptions about highly subjective variables, including future cash flows, discount rates, and asset lives. The estimates of the fair values of assets and liabilities acquired are based upon assumptions believed to be reasonable and, when appropriate, include assistance from independent third-party valuation firms.

Because we are primarily a services business, our acquisitions typically result in significant amounts of goodwill and other intangible assets. Fair value estimates and calculations for these acquisitions will affect the amount of amortization expense, or possible impairment related charges recognized in future periods. We base our fair value estimates on assumptions we believe are reasonable, but recognize that the assumptions are inherently uncertain.

Recently Adopted and Recently Issued Accounting Pronouncements

See Note 2 to the consolidated financial statements.

Internal Controls and Procedures

As a publicly traded company, we are required to comply with the SEC's rules implementing Section 302 and 404 of the Sarbanes-Oxley Act, which require management to certify financial and other information in our quarterly and annual reports and provide an annual management report on the effectiveness of controls over financial reporting. For management's assessment of internal control over financial reporting required by Item 308(a) of Regulation S-K for the year ended December 31, 2021 see Part II—Item 9A – Controls and Procedures for management's report on the effectiveness of internal controls.

ITEM 7A. QUANTITATIVE AND QUALITATIVE DISCLOSURE ABOUT MARKET RISK

Quantitative and Qualitative Disclosure About Market Risk

Interest Rate Risk

At December 31, 2021, we had \$1,246.7 million of debt outstanding, with a weighted average interest rate of 10.9%. Interest is calculated under the terms of our credit agreement based on the greatest of certain specified base rates plus an applicable margin that varies based on certain factors. Assuming no change in the amount outstanding, the impact on interest expense of a 1% increase or decrease in the assumed weighted average interest rate would be approximately \$12.5 million per year. In order to mitigate interest rate fluctuations with respect to term loan borrowings under the Credit Agreement, in November 2017, we entered into a three year one-month LIBOR interest rate swap contract with a notional amount of \$347.8 million, which at the time was the remaining principal balance of the term loan. The swap contract swaps out the floating rate interest risk related to the LIBOR with a fixed interest rate of 1.9275% effective January 12, 2018. The interest rate swap contract expired in January 2021.

The interest rate swap, which was used to manage our exposure to interest rate movements and other identified risks, was not designated as a hedge. As such, changes in the fair value of the derivative are recorded directly to other expense (income), net. Other expense (income), net includes a gain of \$0.1 million and \$0.4 million related to changes in the fair value of the interest rate swap for the years ended December 31, 2021 and 2020, respectively.

Foreign Currency Risk

We are exposed to foreign currency risks that arise from normal business operations. These risks include transaction gains and losses associated with intercompany loans with foreign subsidiaries and transactions denominated in currencies other than a location's functional currency. Contracts are denominated in currencies of major industrial countries.

Market Risk

We are exposed to market risks primarily from changes in interest rates and foreign currency exchange rates. We do not use derivatives for trading purposes, to generate income or to engage in speculative activity.

ITEM 8. FINANCIAL STATEMENTS AND SUPPLEMENTARY DATA

FINANCIAL STATEMENTS AND SUPPLEMENTARY DATA

The following financial statements are included herein:

Reports of Independent Registered Public Accounting Firm (PCAOB ID 185)	65
Consolidated Balance Sheets as of December 31, 2021 and 2020	69
Consolidated Statements of Operations for the years ended December 31, 2021, 2020, and 2019	70
Consolidated Statements of Comprehensive Loss for the years ended December 31, 2021, 2020, and 2019	7
Consolidated Statements of Stockholders' Deficit for the years ended December 31, 2021, 2020, and 2019	72
Consolidated Statements of Cash Flows for the years ended December 31, 2021, 2020, and 2019	75
Notes to the Consolidated Financial Statements	76

Report of Independent Registered Public Accounting Firm

To the Stockholders and Board of Directors Exela Technologies, Inc.:

Opinion on the Consolidated Financial Statements

We have audited the accompanying consolidated balance sheets of Exela Technologies, Inc. and subsidiaries (the Company) as of December 31, 2021 and 2020, the related consolidated statements of operations, comprehensive loss, stockholders' deficit, and cash flows for each of the years in the three-year period ended December 31, 2021, and the related notes (collectively, the consolidated financial statements). In our opinion, the consolidated financial statements present fairly, in all material respects, the financial position of the Company as of December 31, 2021 and 2020, and the results of its operations and its cash flows for each of the years in the three-year period ended December 31, 2021, in conformity with U.S. generally accepted accounting principles.

We also have audited, in accordance with the standards of the Public Company Accounting Oversight Board (United States) (PCAOB), the Company's internal control over financial reporting as of December 31, 2021, based on criteria established in *Internal Control – Integrated Framework (2013)* issued by the Committee of Sponsoring Organizations of the Treadway Commission, and our report dated March 16, 2022 expressed an adverse opinion on the effectiveness of the Company's internal control over financial reporting.

Basis for Opinion

These consolidated financial statements are the responsibility of the Company's management. Our responsibility is to express an opinion on these consolidated financial statements based on our audits. We are a public accounting firm registered with the PCAOB and are required to be independent with respect to the Company in accordance with the U.S. federal securities laws and the applicable rules and regulations of the Securities and Exchange Commission and the PCAOB.

We conducted our audits in accordance with the standards of the PCAOB. Those standards require that we plan and perform the audit to obtain reasonable assurance about whether the consolidated financial statements are free of material misstatement, whether due to error or fraud. Our audits included performing procedures to assess the risks of material misstatement of the consolidated financial statements, whether due to error or fraud, and performing procedures that respond to those risks. Such procedures included examining, on a test basis, evidence regarding the amounts and disclosures in the consolidated financial statements. Our audits also included evaluating the accounting principles used and significant estimates made by management, as well as evaluating the overall presentation of the consolidated financial statements. We believe that our audits provide a reasonable basis for our opinion.

Critical Audit Matter

The critical audit matter communicated below is a matter arising from the current period audit of the consolidated financial statements that was communicated or required to be communicated to the audit committee and that: (1) relates to accounts or disclosures that are material to the consolidated financial statements and (2) involved our especially challenging, subjective, or complex judgments. The communication of a critical audit matter does not alter in any way our opinion on the consolidated financial statements, taken as a whole, and we are not, by communicating the critical audit matter below, providing a separate opinion on the critical audit matter or on the accounts or disclosures to which it relates.

Sufficiency of audit evidence over revenue

As discussed in Note 2 to the consolidated financial statements, the Company reported revenue of \$1,166.6 million for the fiscal year ended December 31, 2021. Revenue is generated primarily from various forms of business and transaction processing services. The Company operates in multiple countries, with significant concentrations in the United States and EMEA, and is organized in three segments that are comprised of significant strategic business units.

We identified the evaluation of the sufficiency of audit evidence over revenue as a critical audit matter. Evaluating the sufficiency of audit evidence obtained required subjective auditor judgment because of the dispersion of the Company's revenue processing and recording activities between strategic business units and sources of revenues. This included determining the strategic business units and sources of revenues for which procedures were performed and evaluating the evidence obtained over revenue.

The following are the primary procedures we performed to address this critical audit matter. We applied auditor judgment to determine the nature and extent of procedures to be performed over revenue, including the determination of the strategic business units and sources of revenues for which those procedures were performed. For each source of revenue identified for testing, we selected a sample of transactions and compared the amounts recognized as revenue for consistency with relevant underlying documentation, including contracts and other third-party evidence. We evaluated the sufficiency of audit evidence obtained over revenue by assessing the results of the procedures performed, including appropriateness of the nature and extent of audit evidence.

/s/ KPMG LLP

We have served as the Company's auditor since 2013.

Detroit, Michigan March 16, 2022

Report of Independent Registered Public Accounting Firm

To the Stockholders and Board of Directors Exela Technologies, Inc.:

Opinion on Internal Control Over Financial Reporting

We have audited Exela Technologies, Inc. and subsidiaries' (the Company) internal control over financial reporting as of December 31, 2021, based on criteria established in *Internal Control – Integrated Framework (2013)* issued by the Committee of Sponsoring Organizations of the Treadway Commission. In our opinion, because of the effect of the material weaknesses, described below, on the achievement of the objectives of the control criteria, the Company has not maintained effective internal control over financial reporting as of December 31, 2021, based on criteria established in *Internal Control – Integrated Framework (2013)* issued by the Committee of Sponsoring Organizations of the Treadway Commission.

We also have audited, in accordance with the standards of the Public Company Accounting Oversight Board (United States) (PCAOB), the consolidated balance sheets of the Company as of December 31, 2021 and 2020, the related consolidated statements of operations, comprehensive loss, stockholders' deficit, and cash flows for each of the years in the three-year period ended December 31, 2021, and the related notes (collectively, the consolidated financial statements), and our report dated March 16, 2022 expressed an unqualified opinion on those consolidated financial statements.

A material weakness is a deficiency, or a combination of deficiencies, in internal control over financial reporting, such that there is a reasonable possibility that a material misstatement of the company's annual or interim financial statements will not be prevented or detected on a timely basis. The material weaknesses related to the following have been identified and included in management's assessment.

- The Company did not design, implement and operate effective process-level control activities related to
 order-to-cash (including revenue, customer deposits, accounts receivable and deferred revenue) and leases. The
 deficiencies related to the order-to-cash process also resulted in ineffective general information technology controls
 due to an incomplete understanding of the risks associated with relevant information technology;
- The Company did not sufficiently establish structures, reporting lines and appropriate authorities and responsibilities;
- The Company did not sufficiently attract, develop and retain competent resources and hold them accountable for their internal control responsibilities;
- Relevant and quality information to support the functioning of internal controls was not consistently generated or used by the Company to support the operation of internal controls; and
- Internal communication of information necessary to support the functioning of internal control was not sufficient.

The material weaknesses were considered in determining the nature, timing, and extent of audit tests applied in our audit of the 2021 consolidated financial statements, and this report does not affect our report on those consolidated financial statements.

Basis for Opinion

The Company's management is responsible for maintaining effective internal control over financial reporting and for its assessment of the effectiveness of internal control over financial reporting, included in the accompanying Management's Report on Internal Control over Financial Reporting. Our responsibility is to express an opinion on the Company's internal control over financial reporting based on our audit. We are a public accounting firm registered with the PCAOB and are required to be independent with respect to the Company in accordance with the U.S. federal securities laws and the applicable rules and regulations of the Securities and Exchange Commission and the PCAOB.

We conducted our audit in accordance with the standards of the PCAOB. Those standards require that we plan and perform the audit to obtain reasonable assurance about whether effective internal control over financial reporting was maintained in all material respects. Our audit of internal control over financial reporting included obtaining an

understanding of internal control over financial reporting, assessing the risk that a material weakness exists, and testing and evaluating the design and operating effectiveness of internal control based on the assessed risk. Our audit also included performing such other procedures as we considered necessary in the circumstances. We believe that our audit provides a reasonable basis for our opinion.

Definition and Limitations of Internal Control Over Financial Reporting

A company's internal control over financial reporting is a process designed to provide reasonable assurance regarding the reliability of financial reporting and the preparation of financial statements for external purposes in accordance with generally accepted accounting principles. A company's internal control over financial reporting includes those policies and procedures that (1) pertain to the maintenance of records that, in reasonable detail, accurately and fairly reflect the transactions and dispositions of the assets of the company; (2) provide reasonable assurance that transactions are recorded as necessary to permit preparation of financial statements in accordance with generally accepted accounting principles, and that receipts and expenditures of the company are being made only in accordance with authorizations of management and directors of the company; and (3) provide reasonable assurance regarding prevention or timely detection of unauthorized acquisition, use, or disposition of the company's assets that could have a material effect on the financial statements.

Because of its inherent limitations, internal control over financial reporting may not prevent or detect misstatements. Also, projections of any evaluation of effectiveness to future periods are subject to the risk that controls may become inadequate because of changes in conditions, or that the degree of compliance with the policies or procedures may deteriorate.

/s/ KPMG LLP

Detroit, Michigan March 16, 2022

Exela Technologies, Inc. and Subsidiaries Consolidated Balance Sheets

For the years ended December 31, 2021 and 2020

(in thousands of United States dollars except share and per share amounts)

		Decem	ber 3	1,
		2021		2020
Assets				
Current assets				
Cash and cash equivalents	\$	20,775	\$	68,221
Restricted cash		27,285		2,088
Accounts receivable, net of allowance for doubtful accounts of \$6,049 and \$5,647, respectively		184,102		206,868
Related party receivables and prepaid expenses		715		711
Inventories, net		15,215		14,314
Prepaid expenses and other current assets		31,799		31,091
Total current assets		279,891		323,293
Property, plant and equipment, net of accumulated depreciation of \$196,683 and \$193,760, respectively		73,449		87,851
Operating lease right-of-use assets, net		53,937		68,861
Goodwill		358,323		359,781
Intangible assets, net		244,539		292,664
Deferred income tax assets		2,109		6,606
Other noncurrent assets		24,775		18,723
	\$		0	
Total assets	3	1,037,023	\$	1,157,779
Liabilities and Staalhaldard Fauity (Definit)				
Liabilities and Stockholders' Equity (Deficit)				
Liabilities				
Current liabilities	•	(1.71)	•	BC 06=
Accounts payable	\$	61,744	\$	76,027
Related party payables		1,484		97
Income tax payable		3,551		2,466
Accrued liabilities		113,519		126,399
Accrued compensation and benefits		60,860		63,467
Accrued interest		10,075		48,769
Customer deposits		17,707		21,277
Deferred revenue		16,617		16,377
Obligation for claim payment		46,902		29,328
Current portion of finance lease liabilities		6,683		12,231
Current portion of operating lease liabilities		15,923		18,349
Current portion of long-term debts		144,828		39,952
Total current liabilities		499,893		454,739
Long-term debt, net of current maturities		1,104,399		1,498,004
Finance lease liabilities, net of current portion		9,156		13,287
Pension liabilities, net		28,383		35,515
Deferred income tax liabilities		11,594		9,569
Long-term income tax liabilities		3,201		2,759
		41,170		56,814
Operating lease liabilities, net of current portion				
Other long-term liabilities	_	5,999	_	13,624
Total liabilities	_	1,703,795	_	2,084,311
Commitments and Contingencies (Note 14)				
Stockholders' equity (deficit)				
Common Stock, par value of \$0.0001 per share; 1,600,000,000 shares authorized; 267,646,667 shares issued and				
265,194,961 shares outstanding at December 31, 2021 and 51,693,931 shares issued and 49,242,225 shares outstanding at				
December 31, 2020		37		15
Preferred stock, par value of \$0.0001 per share; 20,000,000 shares authorized; 2,778,111 shares issued and outstanding at				
December 31, 2021 and 3,290,050 shares issued and outstanding at December 31, 2020		1		1
Additional paid in capital		838,853		446,739
Less: Common Stock held in treasury, at cost; 2,451,706 shares at December 31, 2021 and December 31, 2020		(10,949)		(10,949)
Equity-based compensation		56,123		52,183
Accumulated deficit		(1,532,428)		(1,390,038)
Accumulated other comprehensive loss:				
Foreign currency translation adjustment		(7,463)		(7,419
Unrealized pension actuarial losses, net of tax		(10,946)		(17,064)
Total accumulated other comprehensive loss		(18,409)		(24,483)
Total stockholders' deficit		(666,772)		(926,532)
Total liabilities and stockholders' deficit	\$	1,037,023	\$	1,157,779
Total magnitude and stockholders deficit	Ψ	1,00/,043	Ψ	1,131,117

Exela Technologies, Inc. and Subsidiaries Consolidated Statements of Operations For the years ended December 31, 2021, 2020 and 2019 (in thousands of United States dollars except share and per share amounts)

	 Ye	ears e	nded December	31,	
	2021		2020		2019
Revenue	\$ 1,166,606	\$	1,292,562	\$	1,562,337
Cost of revenue (exclusive of depreciation and amortization)	889,095		1,023,544		1,224,735
Selling, general and administrative expenses (exclusive of					
depreciation and amortization)	169,781		186,104		198,864
Depreciation and amortization	77,150		93,953		100,903
Impairment of goodwill and other intangible assets	_		_		349,557
Related party expense	 9,191		5,381		9,501
Operating profit (loss)	21,389		(16,420)		(321,223)
Other expense (income), net:					
Interest expense, net	168,048		173,878		163,449
Debt modification and extinguishment costs (gain), net	(16,689)		9,589		1,404
Sundry expense (income), net	363		(153)		969
Other expense (income), net	 401		(34,788)		14,429
Net loss before income taxes	(130,734)		(164,946)		(501,474)
Income tax expense	(11,656)		(13,584)		(7,642)
Net loss	\$ (142,390)	\$	(178,530)	\$	(509,116)
Cumulative dividends for Series A Preferred Stock	(1,576)		(1,309)		(3,309)
Net loss attributable to common stockholders	\$ (143,966)	\$	(179,839)	\$	(512,425)
Loss per share:					
Basic and diluted	\$ (1.22)	\$	(3.66)	\$	(10.55)

Exela Technologies, Inc. and Subsidiaries Consolidated Statements of Comprehensive Loss For the years ended December 31, 2021, 2020 and 2019 (in thousands of United States dollars)

	 Ye	ears en	ded December 3	1,	
	2021		2020		2019
Net loss	\$ (142,390)	\$	(178,530)	\$	(509,116)
Other comprehensive income (loss), net of tax					
Foreign currency translation adjustments	(44)		(90)		(906)
Unrealized pension actuarial gains (losses), net of tax	 6,118		(9,005)		1,242
Total other comprehensive loss, net of tax	\$ (136,316)	\$	(187,625)	\$	(508,780)

Exela Technologies, Inc. and Subsidiaries Consolidated Statements of Stockholders' Deficit December 31, 2019 (in thousands of United States dollars except share and per share amounts)

Accumulated Other

										Comprehensive Loss	nsive Loss		
											Unrealized		
										Foreign	Pension		
										Currency	Actuarial		Total
	Common Stock	Stock		Preferred Stock	Stock	Treasu	Treasury Stock	Additional	Equity-Based	Translation	Losses,	Accumulated	Stockholders'
	Shares	Amount	unt	Shares	Amount	Shares	Amount	Paid in Capital	Compensation	Adjustment	net of tax	Deficit	Deficit
Balances at January 1, 2019	50,047,653 \$ 15	S	15	4,569,233	\$ 1	849,728	\$ (10,342)	\$ 445,452	\$ 41,731	\$ (6,423)	\$ (9,301)	\$ (702,392)	\$ (241,259)
Net loss January 1 to December 31, 2019								I				(509,116)	(509,116)
Equity-based compensation			1	1			1	1	7,829	1	1		7,829
Foreign currency translation adjustment			1							(906)			(906)
Net realized pension actuarial gains, net							١				1 242		1 242
RSUs vested	203,494		1	I		1	I	I	I	I	!	I	!
Withholding of employee taxes on vested RSUs	.		-						(223)			l	(223)
Shares repurchased	(79,321)		1	1		79,321	(209)	1		1	1	1	(209)
Preferred shares converted to common	112,071		1	(275,000)									
Balances at December 31, 2019	50,283,897	\$ 1	15	4,294,233	\$ 1	929,049	\$ (10,949)	\$ 445,452	\$ 49,337	\$ (7,329)	\$ (8,059)	\$ (1,211,508)	\$ (743,040)
		l	I										

The accompanying notes are an integral part of these consolidated financial statements.

Exela Technologies, Inc. and Subsidiaries Consolidated Statements of Stockholders' Deficit December 31, 2020 (in thousands of United States dollars except share and per share amounts)

									Accumulated Other Comprehensive Loss	ted Other nsive Loss		
	Common Stock	Stock	Preferred Stock	d Stock	Treasm	Treasury Stock	Additional	Foreign Currency Equity-Based Translation	Foreign Currency Translation	Unrealized Pension Actuarial Losses.	nrealized Pension Actuarial Total Losses, Accumulated Stockholders'	Total ockholders'
	Shares	Amount		Amount	3	Amount	Paid in Capital	Amount Paid in Capital Compensation Adjustment	Adjustment	_	Deficit	Deficit
Balances at January 1, 2020	50,283,897 \$ 15	\$ 15	4,294,233	8	929,049	• • •	\$ 445,452	\$ 49,337 \$	\$ (7,329)	(8,059)	\$ (8,059) <u>\$ (1,211,508)</u> \$	(743,040)
Net loss January 1 to December 31, 2020	1						l	1			(178.530)	(178,530)
Equity-based compensation					-			2,846				2,846
Foreign currency translation adjustment									(06)		l	(06)
Net realized pension actuarial gains, net of tax	I				1				I	(9,005)	I	(9,005)
Shares returned in connection with the Appraisal Action following repayment of Margin Loan	(1,523,578)				1,523,578]	I	
Preferred stock converted to Common Stock	409,238	- 1	(1,004,183)	- 1	I						l	
Settlement gain on related party payable to Ex-Sigma 2							1,287				l	1,287
RSUs vested	71,747										1	
Adjustment to number of shares withheld in lieu of tax obligation of RSU holders in the year 2018	921				(921)						l	
Balances at December 31, 2020	49,242,225 \$	\$ 15	3,290,050 \$	\$ 1	2,451,706	\$ (10,949) \$	\$ 446,739 \$	\$ 52,183 \$		\$ (17,064)	(7,419) \$ (17,064) \$ (1,390,038) \$	(926,532)

The accompanying notes are an integral part of these consolidated financial statements.

Exela Technologies, Inc. and Subsidiaries Consolidated Statements of Stockholders' Deficit December 31, 2021 (in thousands of United States dollars except share and per share amounts)

Total	ckholders'	Deficit	(926,532)	(142,390)	3,940	(44)	6,118		(14)	530	366,540	25,080
	Losses, Accumulated Stockholders'	Deficit	\$ (17,064) \$ (1,390,038) \$	(142,390)			I		1	I	l	<u>\$ (10,946)</u> <u>\$ (1,532,428)</u> <u>\$</u>
ed Other sive Loss Unrealized Pension Actuarial	Losses, A	net of tax	\$ (17,064) \$				6,118			1	I	<u> </u>
Accumulated Other Comprehensive Loss Unrealize Foreign Pension Currency Actuaria	Translation	Adjustment	\$ (7,419)			(44))			I	l	(7,463)
·	Equity-Based	mpensation /	52,183		3,940		I	I		1		56,123
	Additional Eq	Amount Paid in Capital Compensation Adjustment	446,739 \$			l	I	I	(14)	530	366,519	25,079 838,853 \$
	I	Amount Pai	\$ (10,949) \$				I	I		I	I	<u> </u>
	Treasury Stock	Shares	2,451,706				I			I		2,451,706
	d Stock	Amount	\$ 1		1		- 1			I	l	- 1
	Preferred Stock	Shares	3,290,050				1	(511,939)		I		2,778,111
	Stock	Amount	\$ 15		1		1			I	21	\$ 37
	Common Stock	Shares Amount	49,242,225 \$ 15 3,290,050				1	223,977	(5,445)	403,769	205,598,616	9,731,819 265,194,961 \$
			Balances at January 1, 2021	Net loss January 1 to December 31, 2021	Equity-based compensation	Foreign currency translation adjustment	Net realized pension actuarial gains, net of tax	Preferred shares converted to Common Stock	Payment for fractional shares on Reverse Stock Split	Issuance of Common Stock to existing directors under subscription agreements	Issuance of Common Stock from at the market offerings, net of offering costs	Issuance of Common Stock from private placement Balances at December 31, 2021

The accompanying notes are an integral part of these consolidated financial statements.

Exela Technologies, Inc. and Subsidiaries Consolidated Statements of Cash Flows For the years ended December 31, 2021, 2020 and 2019 (in thousands of United States dollars unless otherwise stated)

		Year	rs en	ded Decemb	er 31	,
	20)21		2020		2019
Cash flows from operating activities						
Net loss	\$ (14	12,390)	\$	(178,530)	\$	(509,116
Adjustments to reconcile net loss	_			02.052		100.000
Depreciation and amortization		77,150		93,953		100,903
Original issue discount and debt issuance cost amortization		16,319		15,117		11,777
Debt modification and extinguishment costs (gain), net	(2	30,613)		8,296		1,049
Impairment of goodwill and other intangible assets						349,557
Provision for doubtful accounts		2,714		422		4,304
Deferred income tax provision		6,649		7,940		1,093
Share-based compensation expense		3,940		2,846		7,827
Unrealized foreign currency losses		173		(414)		(511
Loss (Gain) on sale of assets		(960)		(43,338)		556
Fair value adjustment for interest rate swap		(125)		(375)		4,337
Change in operating assets and liabilities, net of effect from acquisitions						
Accounts receivable		17,438		54,538		4,410
Prepaid expenses and other assets		(1,597)		(1,379)		(4,825
Accounts payable and accrued liabilities	(6	51,068)		12,015		(19,588
Related party payables		1,382		(353)		(14,339
Additions to outsource contract costs		(546)		(519)		(1,285
Net cash used in operating activities	(11	11,534)		(29,781)		(63,851
Cash flows from investing activities						
Purchase of property, plant and equipment	(1	14,574)		(11,663)		(14,360)
Additions to internally developed software		(1,954)		(3,825)		(6,182)
Cash paid for acquisition, net of cash received		_		(12,500)		(5,000
Cash paid for earnouts		_		(700)		_
Proceeds from sale of assets		7,267		50,126		360
Net cash provided by (used in) investing activities		(9,261)		21,438	_	(25,182)
Cash flows from financing activities						
Proceeds from issuance of Common Stock from private placement	2	25,065		_		_
Proceeds from issuance of Common Stock from at the market offerings		79,963		_		_
Proceeds from directors' equity contribution		269		_		_
Repurchases of Common Stock		_		_		(3,480
Cash paid for equity issuance costs from at the market offerings	(1	13,423)				(-,
Borrowings under factoring arrangement and Securitization Facilities		12,501		297,673		68,283
Principal repayment on borrowings under factoring arrangement and Securitization Facilities		14,965)		(203,841)		(64,976
Cash paid for withholding taxes on vested RSUs	(1			(7)		(223
Lease terminations		(1,303)		(337)		(318)
Cash paid for debt issuance costs		(1,181)		(16,205)		(7
Principal payments on finance lease obligations		11,471)		(12,758)		(20,465)
Borrowings from senior secured revolving facility	,	11,000		29,750		206,500
Repayments on senior secured revolving facility		(55)		(14,200)		(141,500
Proceeds from issuance of 2026 Notes		3,574		(14,200)		(171,500
Proceeds from senior secured term loans						29,850
Repayments on senior secured term loan and 2023 Notes as part of debts exchanges	(3(09,305)				27,030
Borrowings from other loans	(30	26,352		29,260		39,153
Cash paid for debt repurchases				29,200		37,133
	12					(53,678
·	12	71,184)		(45.072)		(33,070
Principal repayments on senior secured term loans and other loans	12 (7 (3	71,184) 37,186)		(45,973)	_	E0 120
Principal repayments on senior secured term loans and other loans Net cash provided by financing activities	12 (7 (3	71,184) 37,186) 98,651	_	63,362	_	
Principal repayments on senior secured term loans and other loans Net cash provided by financing activities Effect of exchange rates on cash	(3	71,184) 87,186) 98,651 (105)	_	63,362 1,191	Ξ	139
Principal repayments on senior secured term loans and other loans Net cash provided by financing activities Effect of exchange rates on cash Net increase (decrease) in cash and cash equivalents	(3	71,184) 37,186) 98,651	_	63,362	=	139
Principal repayments on senior secured term loans and other loans Net cash provided by financing activities Effect of exchange rates on cash Net increase (decrease) in cash and cash equivalents Cash, restricted cash, and cash equivalents	(7)	71,184) 37,186) 98,651 (105) 22,249)		63,362 1,191 56,210		139 (29,755
Principal repayments on senior secured term loans and other loans Net cash provided by financing activities Effect of exchange rates on cash Net increase (decrease) in cash and cash equivalents Cash, restricted cash, and cash equivalents Beginning of period	12 (7 (2 (2 (2 (2 (2 (2 (2 (2 (2 (2 (2 (2 (2	71,184) 37,186) 98,651 (105) 22,249)		63,362 1,191 56,210		139 (29,755 43,854
Principal repayments on senior secured term loans and other loans Net cash provided by financing activities Effect of exchange rates on cash Net increase (decrease) in cash and cash equivalents Cash, restricted cash, and cash equivalents	12 (7 (2 (2 (2 (2	71,184) 37,186) 98,651 (105) 22,249)	\$	63,362 1,191 56,210	\$	139 (29,755 43,854
Principal repayments on senior secured term loans and other loans Net cash provided by financing activities Effect of exchange rates on cash Net increase (decrease) in cash and cash equivalents Cash, restricted cash, and cash equivalents Beginning of period	12 (7 (2 (2 (2 (2 (2 (2 (2 (2 (2 (2 (2 (2 (2	71,184) 37,186) 98,651 (105) 22,249)	\$	63,362 1,191 56,210	\$	139 (29,755 43,854
Principal repayments on senior secured term loans and other loans Net cash provided by financing activities Effect of exchange rates on cash Net increase (decrease) in cash and cash equivalents Cash, restricted cash, and cash equivalents Beginning of period End of period	12 (7 (2 (2 (2 (2 (2 (2 (2 (2 (2 (2 (2 (2 (2	71,184) 37,186) 98,651 (105) 22,249)	\$	63,362 1,191 56,210	<u>\$</u>	139 (29,755 43,854 14,099
Principal repayments on senior secured term loans and other loans Net cash provided by financing activities Effect of exchange rates on cash Net increase (decrease) in cash and cash equivalents Cash, restricted cash, and cash equivalents Beginning of period End of period Supplemental cash flow data:	12 (7 (3 (3 (2 (2 (2 (3 (3 (3 (4) (4) (4) (4) (4) (4) (4) (4) (4) (4)	71,184) 37,186) 98,651 (105) 22,249) 70,309 48,060	<u> </u>	63,362 1,191 56,210 14,099 70,309	\$	139 (29,755 43,854 14,099 7,882
Principal repayments on senior secured term loans and other loans Net cash provided by financing activities Effect of exchange rates on cash Net increase (decrease) in cash and cash equivalents Cash, restricted cash, and cash equivalents Beginning of period End of period Supplemental cash flow data: Income tax payments, net of refunds received Interest paid	12 (7 (3 (3 (2 (2 (2 (3 (3 (3 (4) (4) (4) (4) (4) (4) (4) (4) (4) (4)	71,184) 37,186) 98,651 (105) 22,249) 70,309 48,060	<u> </u>	63,362 1,191 56,210 14,099 70,309	<u>\$</u>	139 (29,755) 43,854 14,099 7,882
Principal repayments on senior secured term loans and other loans Net cash provided by financing activities Effect of exchange rates on cash Net increase (decrease) in cash and cash equivalents Cash, restricted cash, and cash equivalents Beginning of period End of period Supplemental cash flow data: Income tax payments, net of refunds received	12 (7 (3 (3 (2 (2 (2 (3 (3 (3 (4) (4) (4) (4) (4) (4) (4) (4) (4) (4)	71,184) 37,186) 98,651 (105) 22,249) 70,309 48,060	<u> </u>	63,362 1,191 56,210 14,099 70,309 2,695 152,678	<u>\$</u>	139 (29,755 43,854 14,099 7,882 144,456
Principal repayments on senior secured term loans and other loans Net cash provided by financing activities Effect of exchange rates on cash Net increase (decrease) in cash and cash equivalents Cash, restricted cash, and cash equivalents Beginning of period End of period Supplemental cash flow data: Income tax payments, net of refunds received Interest paid Noncash investing and financing activities:	12 (7 (3 (3 (2 (2 (2 (3 (3 (3 (4) (4) (4) (4) (4) (4) (4) (4) (4) (4)	71,184) 37,186) 98,651 (105) 22,249) 70,309 48,060 3,765 88,802	<u> </u>	63,362 1,191 56,210 14,099 70,309	<u>\$</u>	139 (29,755 43,854 14,099 7,882 144,456
Principal repayments on senior secured term loans and other loans Net cash provided by financing activities Effect of exchange rates on cash Net increase (decrease) in cash and cash equivalents Cash, restricted cash, and cash equivalents Beginning of period End of period Supplemental cash flow data: Income tax payments, net of refunds received Interest paid Noncash investing and financing activities: Assets acquired through right-of-use arrangements	12 (7 (3 (3 (2 (2 (2 (3 (3 (3 (4) (4) (4) (4) (4) (4) (4) (4) (4) (4)	71,184) 37,186) 98,651 (105) 22,249) 70,309 48,060 3,765 38,802 3,270	<u> </u>	63,362 1,191 56,210 14,099 70,309 2,695 152,678	\$	59,139 139 (29,755) 43,854 14,099 7,882 144,456

1. Description of the Business

Organization

Exela Technologies, Inc. (the "Company" or "Exela") is a global provider of transaction processing solutions, enterprise information management, document management and digital business process services. The Company provides mission-critical information and transaction processing solutions services to clients across three major industry verticals: (1) Information & Transaction Processing, (2) Healthcare Solutions, and (3) Legal and Loss Prevention Services. The Company manages information and document driven business processes and offers solutions and services to fulfill specialized knowledge-based processing and consulting requirements, enabling clients to concentrate on their core competencies. Through its outsourcing solutions, the Company enables businesses to streamline their internal and external communications and workflows.

The Company was originally incorporated in Delaware on July 15, 2014 as a special purpose acquisition company under the name Quinpario Acquisition Corp 2 ("Quinpario") for the purpose of effecting a merger, capital stock exchange, asset acquisition, stock purchase, reorganization or similar business combination involving Quinpario and one or more businesses or entities. On July 12, 2017 (the "Closing"), the Company consummated its business combination with SourceHOV Holdings, Inc. ("SourceHOV") and Novitex Holdings, Inc. ("Novitex") pursuant to the Business Combination Agreement, dated February 21, 2017, among the Company, Quinpario Merger Sub I, Inc., Quinpario Merger Sub II, Inc., SourceHOV, Novitex, HOVS LLC, HandsOn Fund 4 I, LLC and Novitex Parent, L.P., as amended (the "Novitex Business Combination"). In connection with the Closing, the Company changed its name from Quinpario Acquisition Corp 2 to Exela Technologies, Inc. Unless the context otherwise requires, the "Company" refers to the combined company and its subsidiaries following the Novitex Business Combination, "Quinpario" refers to the Company prior to the closing of the Novitex Business Combination, "SourceHOV" refers to SourceHOV prior to the Novitex Business Combination or SourceHOV on a standalone basis and "Novitex" refers to Novitex prior to the Novitex Business Combination.

2. Basis of Presentation and Summary of Significant Accounting Policies

The following is a summary of the significant accounting policies consistently applied in the preparation of the accompanying consolidated financial statements.

Basis of Presentation

The accompanying consolidated financial statements and related notes to the consolidated financial statements have been prepared in accordance with generally accepted accounting principles in the United States ("U.S. GAAP") and in accordance with the rules and regulations of the Securities and Exchange Commission ("SEC").

The Company raised \$406.8 million in gross proceeds from equity financings during the year ended December 31, 2021 (Note 17) and reduced indebtedness by \$338.5 million during the year ended December 31, 2021, and has materially reduced its current liabilities. As a result of this, the substantial doubt regarding the Company's ability to meet its obligation as they become due within one year after the date of the financial statements are issued which was raised by management prior to the second quarter of 2021, is not applicable since the end of the second quarter of 2021 through and as of the date of these financial statements.

Principles of Consolidation

The accompanying consolidated financial statements and related notes to the consolidated financial statements include the accounts of the Company and its wholly-owned subsidiaries. All significant intercompany balances and transactions have been eliminated in consolidation. In addition, the Company evaluates its relationships with other entities to identify whether they are variable interest entities as defined by the Financial Accounting Standards Board ("FASB") Accounting Standards Codification ("ASC") 810-10, Consolidation and whether the Company is the primary beneficiary. Consolidation is required if both of these criteria are met.

The preparation of consolidated financial statements in conformity with U.S. GAAP requires management to make estimates and assumptions that affect the reported amounts of assets and liabilities and disclosure of contingent assets and liabilities at the date of the financial statements and the reported amounts of revenues and expenses during the reporting period.

Use of Estimates in Preparation of the Financial Statements

Estimates and judgments relied upon in preparing these consolidated financial statements include revenue recognition for multiple element arrangements, allowance for doubtful accounts, income taxes, depreciation, amortization, employee benefits, equity-based compensation, contingencies, goodwill, intangible assets, right of use assets and obligation, pension obligations, pension assets, fair value of assets and liabilities acquired in acquisitions, and asset and liability valuations. The Company regularly assesses these estimates and records changes in estimates in the period in which they become known. The Company bases its estimates on historical experience and various other assumptions that the Company believes to be reasonable under the circumstances. Actual results could differ from those estimates.

Impact of COVID-19

The coronavirus pandemic ("COVID-19") continues to expose our global operations to risks. COVID-19 continues to result in challenging operating environments and has affected almost all of the countries and territories in which we operate. Authorities across the world have implemented measures like travel bans, quarantines, curfews, restrictions on public gatherings, shelter in place orders, business shutdowns and closures to control the spread of COVID-19. These measures, alongside the virus itself, have impacted, and we expect will continue to impact, us, our customers, suppliers and other third parties with whom we do business, as well as the global economy, demand for our services and spending across many sectors, as a whole. While some jurisdictions have now started to implement plans for reopening, there are others which have had to return to restrictions due to increased spread of COVID-19.

The Company is dependent on its workforce to deliver its solutions and services. While we have developed and implemented health and safety protocols, business continuity plans and crisis management protocols in an effort to try to mitigate the negative impact of COVID-19, restrictions such as shutdowns, social distancing and stay-at-home orders in various jurisdictions have impacted and will continue to impact the Company's ability to deploy its workforce effectively. Vaccination availability in certain countries is limited and that is resulting in some of our employees not being available. We have been performing and delivering all of our essential services out of our facilities and delivery centers. Most of our customer site employees (onsite) continue to perform the work and take directions from our customers. A part of our non-essential services related workforce has started to operate from offices and delivery centers, but many are still operating in a remote work environment.

Currently we are experiencing minor changes in work types, and this may evolve over the remaining year as customer's priorities are changing and customers are pushing for more automation. The full impact of the COVID-19 outbreak continues to evolve as of the date of this report and the extent to which COVID-19 will ultimately impact the Company's business depends upon various dynamic factors which are difficult to reliably predict. Management continues to actively monitor the global situation and its impact on the Company's financial condition, liquidity, operations, suppliers, industry, and workforce. Overall, in light of the changing nature and continuing uncertainty around the COVID-19 pandemic, our ability to fully estimate the impact of COVID-19 on our results of operations, financial condition, or liquidity in future periods remains limited. Shifts in our customers' priorities and changes to the transaction types offered are still evolving and the dynamic situation hinders reliable forecasting. The effects of the pandemic on our business are unlikely to be fully realized, or reflected in our financial results, until future periods.

Segment Reporting

The Company consists of the following three segments:

1. Information & Transaction Processing Solutions ("ITPS"). ITPS provides industry-specific solutions for banking and financial services, including lending solutions for mortgages and auto loans, and banking solutions for

clearing, anti-money laundering, sanctions, and interbank cross-border settlement; property and casualty insurance solutions for origination, enrollments, claims processing, and benefits administration communications; public sector solutions for income tax processing, benefits administration, and record management; multi-industry solutions for payment processing and reconciliation, integrated receivables and payables management, document logistics and location services, records management and electronic storage of data, documents; and software, hardware, professional services and maintenance related to information and transaction processing automation, among others.

- 2. Healthcare Solutions ("HS"). HS offerings include revenue cycle solutions, integrated accounts payable and accounts receivable, and information management for both the healthcare payer and provider markets. Payer service offerings include claims processing, claims adjudication and auditing services, enrollment processing and policy management, and scheduling and prescription management. Provider service offerings include medical coding and insurance claim generation, underpayment audit and recovery, and medical records management.
- 3. Legal and Loss Prevention Services ("LLPS"). LLPS solutions include processing of legal claims for class action and mass action settlement administrations, involving project management support, notification and outreach to claimants, collection, analysis and distribution of settlement funds. Additionally, LLPS provides data and analytical services in the context of litigation consulting, economic and statistical analysis, expert witness services, and revenue recovery services for delinquent accounts receivable.

Cash and Cash Equivalents

Cash and cash equivalents include cash deposited with financial institutions and liquid investments with original maturity dates equal to or less than three months. All bank deposits and money market accounts are considered cash and cash equivalents. The Company holds cash and cash equivalents at major financial institutions, which often exceed Federal Deposit Insurance Corporation insured limits. Historically, the Company has not experienced any losses due to bank depository concentration.

Certificates of deposit and fixed deposits whose original maturity is greater than three months and one year or less are classified as short-term investments, and certificates of deposit and fixed deposits whose maturity is greater than one year at the balance sheet date are classified as non-current assets in the consolidated balance sheets. The purchase of any certificates of deposit or fixed deposits that are classified as short-term investments or non-current assets appear in the investing section of the consolidated statements of cash flows.

Obligation for Claim Payment

As part of the Company's legal claims processing service, the Company holds cash for various settlement funds. Some of the cash is used to pay tax obligations and other liabilities of the settlement funds. The Company has recorded a liability for the settlement funds received, which is included in Obligation for claim payment in the consolidated balance sheets, of \$46.9 million and \$29.3 million at December 31, 2021 and 2020, respectively.

Accounts Receivable and Allowance for Doubtful Accounts

Accounts receivable are carried at the original invoice amount less an estimate made for doubtful accounts. Revenue that has been earned but remains unbilled at the end of the period is recorded as a component of accounts receivable, net. The Company specifically analyzes accounts receivable and historical bad debts, customer credit-worthiness, current economic trends, and changes in customer payment terms and collection trends when evaluating the adequacy of its allowance for doubtful accounts. The Company writes off accounts receivable balances against the allowance for doubtful accounts, net of any amounts recorded in deferred revenue, when it becomes probable that the receivable will not be collected.

Inventories

Our inventories primarily include heavy-duty scanners and related parts, toner, paper stock, envelopes and postage supplies. Inventories are stated at the lower of cost or net realizable values and include the cost of raw materials, labor, and purchased subassemblies. Cost is determined using the weighted average method.

Property, Plant and Equipment

Property, plant, and equipment are recorded at cost less accumulated depreciation. Depreciation is computed using the straight-line method (which approximates the use of the assets) over the estimated useful lives of the assets. When these assets are sold or otherwise disposed of, the asset and related depreciation is relieved, and any gain or loss is included in the consolidated statements of operations for the period of sale or disposal. Leasehold improvements are amortized over the lease term or the useful life of the asset, whichever is shorter. Repair and maintenance costs are expensed as incurred.

Intangible Assets

Customer Relationships

Customer relationship intangible assets represent customer contracts and relationships obtained as part of acquired businesses. Customer relationship values are estimated by evaluating various factors including historical attrition rates, contractual provisions and customer growth rates, among others. The estimated average useful lives of customer relationships range from 4 to 16 years depending on facts and circumstances. These intangible assets are primarily amortized based on undiscounted cash flows. The Company evaluates the remaining useful life of intangible assets on an annual basis to determine whether events and circumstances warrant a revision to the remaining useful life.

Trade Names

The Company has determined that its trade name intangible assets are indefinite-lived assets and therefore are not subject to amortization. Trade names are tested for impairment as per the Company's policy for impairment of indefinite-lived assets.

Trademarks

The Company has determined that its trademark intangible assets resulting from acquisitions are definite-lived assets and therefore are subject to amortization. The Company amortizes such trademarks on a straight-line basis over the estimated useful life, which is typically one year. As of December 31, 2021 these trademarks were fully amortized.

Developed Technology

The Company has acquired various developed technologies embedded in its technology platform. Developed technology is an integral asset to the Company in providing solutions to customers and is recorded as an intangible asset. The Company amortizes developed technology on a straight-line basis over the estimated useful life, which is typically 5 to 8.5 years.

Capitalized Software Costs

The Company capitalizes certain costs incurred to develop software products to be sold, leased or otherwise marketed after establishing technological feasibility in accordance with ASC section 985-20, Software—Costs of Software to Be Sold, Leased, or Marketed, and the Company capitalizes costs to develop or purchase internal-use software in accordance with ASC section 350-40, Intangibles—Goodwill and Other—Internal-Use Software. Significant estimates and assumptions include determining the appropriate period over which to amortize the capitalized costs based on estimated useful lives and estimating the marketability of the commercial software products and related future

revenues. The Company amortizes capitalized software costs on a straight-line basis over the estimated useful life, which is typically 3 to 5 years.

Outsourced Contract Costs

Costs of outsourcing contracts, including costs incurred for bid and proposal activities, are generally expensed as incurred. However, certain costs incurred upon initiation of an outsourcing contract are deferred and expensed on a straight-line basis over the estimated contract term. These costs represent incremental external costs or certain specific internal costs that are directly related to the contract acquisition or fulfillment activities and can be separated into two principal categories: contract commissions and set-up/fulfillment costs. Contract fulfillment costs are capitalized only if they are directly attributable to a specifically anticipated future contract; represent the enhancement of resources that will be used in satisfying a future performance obligation (the services under the anticipated contract); and are expected to be recovered.

Non-compete Agreements

The Company acquired certain non-compete agreements in connection with the Novitex Business Combination. These were related to four Novitex executives that were terminated following the acquisition. As of December 31, 2021 these agreements were fully amortized.

Assembled Workforce

The Company acquired an assembled workforce in an asset purchase transaction in the fourth quarter of 2018. The Company recognized an intangible asset for the acquired assembled workforce and amortizes the asset on a straight-line basis over the estimated useful life of four years.

Impairment of Indefinite-Lived Assets

The Company conducts its annual indefinite-lived assets impairment tests on October 1st of each year for its indefinite-lived assets, or more frequently if indicators of impairment exist. When performing the impairment test, the Company has the option of performing a qualitative or quantitative assessment to determine if an impairment has occurred. A quantitative assessment requires comparison of fair value of the asset to its carrying value. If carrying value of the indefinite-lived assets exceeds fair value, the Company recognizes an impairment loss by an amount which is equal to the excess of carrying value over fair value. The Company utilizes the Income Approach, specifically the Relief-from-Royalty method, which has the basic tenet that a user of that intangible asset would have to make a stream of payments to the owner of the asset in return for the rights to use that asset. *Refer to Note 9- Intangible Assets and Goodwill* for additional discussion of impairment of trade names.

Impairment of Long-Lived Assets

The Company reviews the recoverability of its long-lived assets, including finite-lived trade names, trademarks, customer relationships, developed technology, capitalized software costs, outsourced contract costs, acquired software, workforce, and property, plant and equipment, when events or changes in circumstances occur that indicate that the carrying value of the asset may not be recoverable. The assessment of possible impairment is based on the ability to recover the carrying value of the asset from the expected future cash flows (undiscounted and without interest charges) of the related operations. If these cash flows are less than the carrying value of such asset, an impairment loss is recognized for the difference between estimated fair value and carrying value. The primary measure of fair value is based on discounted cash flows based in part on the financial results and the expectation of future performance.

The Company did not record any material impairment related to its property, plant, and equipment, customer relationships, trademarks, developed technology, capitalized software cost, assembled workforce or outsourced contract costs for the years ended December 31, 2021, 2020, and 2019.

Goodwill

Goodwill represents the excess purchase price over tangible and intangible assets acquired less liabilities assumed arising from business combinations. Goodwill is generally allocated to reporting units based upon relative fair value (taking into consideration other factors such as synergies) when an acquired business is integrated into multiple reporting units. The Company's reporting units are at the operating segment level, for which discrete financial information is prepared and regularly reviewed by management. When a business within a reporting unit is disposed of, goodwill is allocated to the disposed business using the relative fair value method.

The Company conducts its annual goodwill impairment tests on October 1st of each year, or more frequently if indicators of impairment exist. When performing the annual impairment test, the Company has the option of performing a qualitative or quantitative assessment to determine if an impairment has occurred. If a qualitative assessment indicates that it is more likely than not that the fair value of a reporting unit is less than its carrying amount, the Company would be required to perform a quantitative impairment analysis for goodwill. The quantitative analysis requires a comparison of fair value of the reporting unit to its carrying value, including goodwill. If the carrying value of the reporting unit exceeds its fair value, an impairment loss is recognized in an amount equal to that excess, limited to the total amount of goodwill allocated to that reporting unit. The Company uses a combination of the Guideline Public Company Method of the Market Approach and the Discounted Cash Flow Method of the Income Approach to determine the reporting unit fair value. *Refer to Note 9- Intangible Assets and Goodwill* for additional discussion of impairment of goodwill.

Derivative Instruments and Hedging Activities

As required by ASC 815—Derivatives and Hedging, the Company records all derivatives on the balance sheet at fair value. The accounting for changes in the fair value of derivatives depends on the intended use of the derivative, whether the Company has elected to designate a derivative in a hedging relationship and apply hedge accounting and whether the hedging relationship has satisfied the criteria necessary to apply hedge accounting. Hedge accounting generally provides for the matching of the timing of gain or loss recognition on the hedging instrument with the recognition of the changes in the fair value of the hedged asset or liability that are attributable to the hedged risk in a fair value hedge or the earnings effect of the hedged forecasted transactions in a cash flow hedge. The Company may enter into derivative contracts that are intended to economically hedge certain of its risk, even though hedge accounting does not apply or the Company elects not to apply hedge accounting.

The Company's objective in using interest rate derivatives was to manage its exposure to variable interest rates related to its term loans under the Credit Agreement. In order to accomplish this objective, in November 2017, the Company entered into a three year, one-month LIBOR interest rate contract with a notional amount of \$347.8 million, which at the time was the remaining principal balance of such term loans. The swap contract swapped out the floating rate interest risk related to the LIBOR with a fixed interest rate of 1.9275% paid semi-annually starting January 12, 2018.

There is no open swap position as of December 31, 2021 as the existing interest rate swap contract expired in January 2021. The following table summarizes the Company's interest rate swap positions as of December 31, 2020:

			Decembe	r 31, 2020
Effective	Maturity	(In	Millions)	Weighted Average
date	date	Notio	nal Amount	Interest Rate
1/12/2018	1/12/2021	\$	328.1	1.9275 %

The interest rate swap, which was used to manage the Company's exposure to interest rate movements and other identified risks, was not designated as a hedge. As such, the change in the fair value of the derivative was recorded directly in other income (expense), net. Other income (expense), net includes a gain of \$0.1 million and \$0.4 million related to the change in fair value of the interest rate swap for the years ended December 31, 2021 and 2020, respectively. The fair value of the interest rate swap was recorded in the accrued liabilities on the consolidated balance sheet.

Benefit Plan Accruals

The Company has defined benefit plans in the U.K and Germany, under which participants earn a retirement benefit based upon a formula set forth in the respective plans. The Company records annual amounts relating to its pension plans based on calculations that incorporate various actuarial and other assumptions, including discount rates, mortality, assumed rates of return, and compensation increases. The Company reviews its assumptions on an annual basis and makes modifications to the assumptions based on current rates and trends when it is appropriate to do so.

Leases

The Company determines if a contract is, or contains, a lease at contract inception. Operating leases are included in operating lease right-of-use ("ROU") assets, current portion of operating lease liabilities and operating lease liabilities, net of current portion in the Company's consolidated balance sheet. Finance leases are included in property, plant and equipment, current portion of finance lease liabilities and finance lease liabilities, net of current portion in the Company's consolidated balance sheet.

ROU assets represent the right to use an underlying asset for the lease term and lease liabilities represent the obligation to make lease payments arising from the lease. ROU assets and lease liabilities are recognized at the commencement date based on the present value of lease payments over the lease term. In addition, ROU assets include initial direct costs incurred by the lessee as well as any lease payments made at or before the commencement date, and exclude lease incentives. As most of the Company's leases do not provide an implicit rate, the Company uses its incremental borrowing rate based on the information available at the commencement date in determining the present value of lease payments. We use the implicit rate when readily determinable. Lease terms include options to extend or terminate the lease when it is reasonably certain that the Company will exercise that option. Leases with a term of one year or less are not recorded on the balance sheet.

Finance lease ROU assets are amortized over the lease term or the useful life of the asset, whichever is shorter. The amortization of finance lease ROU assets is recorded in depreciation expense in the consolidated statements of operations. For operating leases, we recognize expense for lease payments on a straight-line basis over the lease term.

Stock-Based Compensation

The Company accounts for all equity-classified awards under stock-based compensation plans at their "fair value". This fair value is measured at the fair value of the awards at the grant date and recognized as compensation expense on a straight-line basis over the vesting period. The fair value of the awards on the grant date is determined using the stock price on the respective grand date in the case of restricted stock units and using an option pricing model in the case of stock options. The expense resulting from share-based payments is recorded in Selling, general and administrative expense in the accompanying consolidated statements of operations.

Revenue Recognition

We account for revenue in accordance with ASC 606, Revenue from Contracts with Customers. A performance obligation is a promise in a contract to transfer a distinct good or service to the customer and is the unit of account in ASC 606. Revenue is measured as the amount of consideration we expect to receive in exchange for transferring goods or providing services. The contract transaction price is allocated to each distinct performance obligation and recognized as revenue when, or as, the performance obligation is satisfied. All of our material sources of revenue are derived from contracts with customers, primarily relating to the provision of business and transaction processing services within each of our segments. We do not have any significant extended payment terms, as payment is received shortly after goods are delivered or services are provided.

Nature of Services

Our primary performance obligations are to stand ready to provide various forms of business processing services, consisting of a series of distinct services that are substantially the same and have the same pattern of transfer over time,

and accordingly are combined into a single performance obligation. Our promise to our customers is typically to perform an unknown or unspecified quantity of tasks and the consideration received is contingent upon the customers' use (i.e., number of transactions processed, requests fulfilled, etc.); as such, the total transaction price is variable. We allocate the variable fees to the single performance obligation charged to the distinct service period in which we have the contractual right to bill under the contract.

Disaggregation of Revenues

The following tables disaggregate revenue from contracts by geographic region and by segment for the years ended December 31, 2021, 2020, and 2019:

					, <u>, , , , , , , , , , , , , , , , , , </u>	ear Ended	December	31,				
	2021			2020			2019					
	ITPS	HS	LLPS	Total	ITPS	HS	LLPS	Total	ITPS	HS	LLPS	Total
U.S.A.	\$ 649,505	\$ 217,839	\$ 74,641	\$ 941,985	\$ 769,487	\$ 219,047	\$ 68,472	\$ 1,057,006	\$ 958,625	\$ 256,721	\$ 71,332	\$ 1,286,678
EMEA	205,772	_	_	205,772	213,418	_	_	213,418	248,466	_	_	248,466
Other	18,849			18,849	22,138			22,138	27,193			27,193
Total	\$ 874,126	\$ 217,839	\$ 74,641	\$ 1,166,606	\$ 1,005,043	\$ 219,047	\$ 68,472	\$ 1,292,562	\$ 1,234,284	\$ 256,721	\$ 71,332	\$ 1,562,337

Contract Balances

The following table presents contract assets, contract liabilities and contract costs recognized at December 31, 2021 and 2020:

	De	cember 31, 2021	De	cember 31, 2020
Accounts receivable, net	\$	184,102	\$	206,868
Deferred revenues		17,518		16,919
Customer deposits		17,707		21,277
Costs to obtain and fulfill a contract		2,328		3,295

Accounts receivable, net includes \$22.6 million and \$23.2 million as of December 31, 2021 and 2020, respectively, representing amounts not billed to customers. We have accrued the unbilled receivables for work performed in accordance with the terms of contracts with customers.

Deferred revenues relate to payments received in advance of performance under a contract. A significant portion of this balance relates to maintenance contracts or other service contracts where we received payments for upfront conversions or implementation activities which do not transfer a service to the customer but rather are used in fulfilling the related performance obligations that transfer over time. The advance consideration received from customers is deferred over the contract term. We recognized revenue of \$17.2 million during the year ended December 31, 2021 that had been deferred as of December 31, 2020.

Costs incurred to obtain and fulfill contracts are deferred and presented as part of intangible assets, net and expensed on a straight-line basis over the estimated benefit period. We recognized \$1.5 million and \$2.4 million of amortization for these costs in 2021 and 2020, respectively, within depreciation and amortization expense. These costs represent incremental external costs or certain specific internal costs that are directly related to the contract acquisition or fulfillment and can be separated into two principal categories: contract commissions and fulfillment costs. Applying the practical expedient in ASC 340-40-25-4, we recognize the incremental costs of obtaining contracts as an expense when incurred if the amortization period would have been one year or less. These costs are included in Selling, general and administrative expenses. The effect of applying this practical expedient was not material.

Customer deposits consist primarily of amounts received from customers in advance for postage. These advanced postage deposits are used to cover the costs associated with postage, with the corresponding postage revenue being recognized as services are performed.

Performance Obligations

At the inception of each contract, we assess the goods and services promised in our contracts and identify each distinct performance obligation. The majority of our contracts have a single performance obligation, as the promise to transfer the individual goods or services is not separately identifiable from other promises in the contracts. For the majority of our business and transaction processing service contracts, revenues are recognized as services are provided based on an appropriate input or output method, typically based on the related labor or transactional volumes.

Certain of our contracts have multiple performance obligations, including contracts that combine software implementation services with post-implementation customer support. For contracts with multiple performance obligations, we allocate the contract's transaction price to each performance obligation using our best estimate of the standalone selling price of each distinct good or service in the contract. The primary method used to estimate standalone selling price is the expected cost plus a margin approach, under which we estimate our expected costs of satisfying a performance obligation and add an appropriate margin for that distinct good or service. We also use the adjusted market approach whereby we estimate the price that customers in the market would be willing to pay. In assessing whether to allocate variable consideration to a specific part of the contract, we consider the nature of the variable payment and whether it relates specifically to its efforts to satisfy a specific part of the contract. Certain of our software implementation performance obligations are satisfied at a point in time, typically when customer acceptance is obtained.

When evaluating the transaction price, we analyze, on a contract-by-contract basis, all applicable variable consideration. The nature of our contracts gives rise to variable consideration, including volume discounts, contract penalties, and other similar items that generally decrease the transaction price. We estimate these amounts based on the expected amount to be provided to customers and reduce revenues recognized. We do not anticipate significant changes to our estimates of variable consideration.

We include reimbursements from customers, such as postage costs, in revenue, while the related costs are included in cost of revenue.

Transaction Price Allocated to the Remaining Performance Obligations

In accordance with optional exemptions available under ASC 606, we did not disclose the value of unsatisfied performance obligations for (a) contracts with an original expected length of one year or less, and (b) contracts for which variable consideration relates entirely to an unsatisfied performance obligation, which comprise the majority of our contracts. We have certain non-cancellable contracts where we receive a fixed monthly fee in exchange for a series of distinct services that are substantially the same and have the same pattern of transfer over time, with the corresponding remaining performance obligations as of December 31, 2021 in each of the future periods below:

Estimated Remaining Fixed Consideration for Unsatisfied Performance Obligations

2022	\$ 42,700
2023	35,449
2024	31,126
2023 2024 2025	28,316
2026	570
2027 and thereafter	_
Total	\$ 138,161

Research and Development

Research and development costs are expensed as incurred. Research and development costs expensed for the years ended December 31, 2021, 2020, and 2019 were \$1.3 million, \$1.1 million, and \$1.7 million, respectively.

Advertising

Advertising costs are expensed as incurred. Advertising expense for the years ended December 31, 2021, 2020, and 2019, were \$0.4 million, \$0.7 million, and \$1.1 million, respectively.

Income Taxes

The Company accounts for income taxes by using the asset and liability method. The Company accounts for income taxes regarding uncertain tax positions and recognized interest and penalties related to uncertain tax positions in income tax benefit/(expense) in the consolidated statements of operations.

Deferred income taxes are recognized on the tax consequences of temporary differences by applying enacted statutory tax rates applicable in future years to differences between the financial statement carrying amounts and the tax bases of existing assets and liabilities, as determined under tax laws and rates. A valuation allowance is provided when it is more likely than not that all or some portion of the deferred tax assets will not be realized. Due to numerous ownership changes, the Company is subject to limitations on existing net operating losses under Section 382 of the Internal Revenue Code (the "Code"). Accordingly, valuation allowances have been established against a portion of the net operating losses to reflect estimated Section 382 limitations. The Company also considered the realizability of net operating losses not limited by Section 382. The Company did not consider future book income as a source of taxable income when assessing if a portion of the deferred tax assets are more likely than not to be realized. However, scheduling the reversal of existing deferred tax liabilities indicated that a portion of the deferred tax assets are likely to be realized. Therefore, partial valuation allowances were established against a portion of the Company's deferred tax assets. In the event the Company determines that it would be able to realize deferred tax assets that have valuation allowances established, an adjustment to the net deferred tax assets would be recognized as a component of income tax expense through continuing operations.

The Company engages in transactions (i.e. acquisitions) in which the tax consequences may be subject to uncertainty and examination by the varying taxing authorities. Therefore, judgment is required by the Company in assessing and estimating the tax consequences of these transactions. While the Company's tax returns are prepared and based on the Company's interpretation of tax laws and regulations, in the normal course of business the tax returns are subject to examination by the various taxing authorities. Such examinations may result in future assessments of additional tax, interest and penalties. For purposes of the Company's income tax provision, a tax benefit is not recognized if the tax position is not more likely than not to be sustained based solely on its technical merits. Considerable judgment is involved in determining which tax positions are more likely than not to be sustained. *Refer to Note 12 - Income Taxes* for further information.

Loss Contingencies

The Company reviews the status of each significant matter, if any, and assesses its potential financial exposure considering all available information including, but not limited to, the impact of negotiations, settlements, rulings, advice of legal counsel and other updated information and events pertaining to a particular matter. If the potential loss from any claim or legal proceeding is considered probable and the amount can be reasonably estimated, the Company accrues a liability for the estimated loss. Judgment is required in both the determination of probability and the determination as to whether an exposure is reasonably estimable. Because of uncertainties related to loss contingencies, accruals are based on the best information available at the time. As additional information becomes available, the Company reassesses the potential liability related to its pending claims and litigation, and may revise its estimates. These revisions in the estimates of the potential liabilities could have a material impact on the results of operations and financial position of the Company. The Company's liabilities exclude any estimates for legal costs not yet incurred associated with handling these matters.

Operations

A portion of the Company's labor and operations is situated outside of the United States in India and other locations. The carrying value of long-lived assets that are situated outside of the United States is approximately \$26.8 million and \$31.2 million as of December 31, 2021 and 2020, respectively.

Foreign Currency Translation

The functional currency for the Company's production operations located in India, Philippines, China, and Mexico is the United States dollar. Included in other expense as Sundry expense (income), net in the consolidated statements of operations are net exchange loss of \$0.2 million for the year ended December 31, 2021 and net exchange gain of \$0.4 million and \$0.5 million for the years ended December 31, 2020 and 2019, respectively.

The Company has determined all other international subsidiaries' functional currency is the local currency. These assets and liabilities are translated at exchange rates in effect at the balance sheet date while income and expense amounts are translated at average exchange rates during the period. The resulting foreign currency translation adjustments are disclosed as a separate component of other comprehensive loss.

Beneficial Conversion Feature

The Company's Series A Perpetual Convertible Preferred Stock, par value \$0.0001 per share (the "Series A Preferred Stock") contains a beneficial conversion feature, which arises when a debt or equity security is issued with an embedded conversion option that is beneficial to the investor or in the money at inception because the conversion option has an effective strike price that is less than the market price of the underlying stock at the commitment date. The Company recognized the beneficial conversion feature by allocating the intrinsic value of the conversion option, which is the number of shares of Common Stock available upon conversion multiplied by the difference between the effective conversion price per share and the fair value of Common Stock per share on the commitment date, to additional paid-in capital, resulting in a discount on the Series A Preferred Stock. As a result of the occurrence of events meeting the definition of a "Fundamental Change" as defined in the Certificate of Designations, Preferences, Rights and Limitations of Series A Perpetual Convertible Preferred Stock of the Company during the period, the Company recognized the entire dividend equivalent of \$16.4 million as of December 31, 2017. There was no dividend equivalent recognized in 2019, 2020 and 2021.

Net Loss per Share

Earnings per share ("EPS") is computed by dividing net loss available to holders of the Company's issued and outstanding shares of common stock, par value \$0.0001 per share ("Common Stock") by the weighted average number of shares of Common Stock outstanding during the period, excluding the effects of any potentially dilutive securities. Diluted EPS gives effect to the potential dilution that could occur if securities or other contracts to issue Common Stock were exercised or converted into Common Stock, using the more dilutive of the two-class method and if-converted method in periods of earnings. The two class method is an earnings allocation method that determines earnings per share (when there are earnings) for Common Stock and participating securities. The if-converted method assumes all convertible securities are converted into Common Stock. Diluted EPS excludes all dilutive potential shares of Common Stock if their effect is anti-dilutive.

As the Company experienced net losses for the periods presented, the impact of the Company's Series A Convertible Preferred Stock ("Series A Preferred Stock") was calculated using the if-converted method. As of December 31, 2021, the outstanding shares of the Company's Series A Preferred Stock, if converted would have resulted in an additional 1,309,187 shares of Common Stock outstanding, however, they were not included in the computation of diluted loss per share as their effects were anti-dilutive.

The Company was originally incorporated as a special purpose acquisition company under the name Quinpario Acquisition Corp 2 ("Quinpario"), which changed its name to Exela Technologies, Inc. in July 2017. The Company has not included the effect of 35,000,000 warrants sold in the Quinpario Initial Public Offering ("IPO") or the effect of the

aggregate number of shares issuable pursuant to outstanding restricted stock units, performance units and options of 11,314,307, 1,662,155 and 1,749,002, respectively in the calculation of diluted loss per share for the years ended December 31, 2021, 2020 and 2019 as their effects were anti-dilutive (i.e. reduces the net loss per share).

The components of basic and diluted EPS are as follows. All shares and per share amounts for the years 2020 and 2019 have been adjusted for a one share-for-three shares reverse stock split which took effect on January 26, 2021:

	Year Ended December 31,					
		2021		2020		2019
Net loss attributable to common stockholders (A)	\$	(143,966)	\$	(179,839)	\$	(512,425)
Weighted average common shares outstanding - basic and						
diluted (B)		118,001,162		49,144,429		48,572,979
Loss Per Share:						
Basic and diluted (A/B)	\$	(1.22)	\$	(3.66)	\$	(10.55)

The weighted average common shares outstanding - basic and diluted, in the table above, exclude in each case the 1,523,578 shares returned to the Company in the first quarter of 2020 in connection with the Appraisal Action (as defined and described further in Note 14 below) which became treasury stock, but which were included in the number of shares of Common Stock outstanding as of December 31, 2019.

Business Combinations

The Company includes the results of operations of the businesses acquired as of the respective dates of acquisition. The Company allocates the fair value of the purchase price of acquisitions to the assets acquired and liabilities assumed based on their estimated fair values. The excess of the fair value of the purchase price over the fair values of these identifiable assets and liabilities is recorded as goodwill.

Fair Value Measurements

The Company records the fair value of assets and liabilities in accordance with ASC 820, *Fair Value Measurement* ("ASC 820"). ASC 820 defines fair value as the price received to sell an asset or paid to transfer a liability in an orderly transaction between market participants at the measurement date and in the principal or most advantageous market for that asset or liability. The fair value should be calculated based on assumptions that market participants would use in pricing the asset or liability, not on assumptions specific to the entity.

In addition to defining fair value, ASC 820 expands the disclosure requirements around fair value and establishes a fair value hierarchy for valuation inputs. The hierarchy prioritizes the inputs into three levels based on the extent to which inputs used in measuring fair value are observable in the market. Each fair value measurement is reported in one of the three levels, which is determined by the lowest level input that is significant to the fair value measurement in its entirety. These levels are:

Level 1 — quoted prices (unadjusted) in active markets for identical assets or liabilities.

Level 2 — quoted prices for similar assets and liabilities in active markets or inputs that are observable for the asset or liability, either directly or indirectly through market corroboration, for substantially the full term of the financial instrument.

Level 3 — unobservable inputs reflecting management's own assumptions about the inputs used in pricing the asset or liability at fair value.

Refer to Note 15 — Fair Value Measurement for further discussion.

Concentration of Credit Risk

Financial instruments that potentially subject the Company to concentration of credit risk consist primarily of cash and cash equivalents and trade receivables. The Company maintains its cash and cash equivalents and certain other financial instruments with highly rated financial institutions and limits the amount of credit exposure with any one financial institution. From time to time, the Company assesses the credit worthiness of its customers. Credit risk on trade receivables is minimized because of the large number of entities comprising the Company's client base and their dispersion across many industries and geographic areas. The Company generally has not experienced any material losses related to receivables from any individual customer or groups of customers. The Company does not require collateral. Due to these factors, no additional credit risk beyond amounts provided for collection losses is believed by management to be probable in the Company's accounts receivable, net. The Company does not have any significant customers that account for 10% or more of the total consolidated revenues.

Recently Adopted Accounting Pronouncements

Effective January 1, 2021, the Company adopted Accounting Standards Update ("ASU") no. 2019-12, *Income Taxes (Topic 740): Simplifying the Accounting for Income Taxes*. This ASU simplifies the accounting for income taxes by eliminating some exceptions to the general approach in ASC 740, Income Taxes, for recognizing deferred taxes for investments, performing intraperiod allocation and calculating income taxes in interim periods. The ASU adds guidance to reduce complexity in certain areas, including recognizing deferred taxes for tax goodwill and allocating taxes to members of a consolidated group. It also clarifies certain aspects of the existing guidance to promote more consistent application, among other things. The adoption had no material impact on the Company's consolidated results of operations, cash flows, financial position or disclosures.

Recently Issued Accounting Pronouncements

In October 2021, the FASB issued ASU no. 2021-08, *Business Combinations (Topic 805): Accounting for Contract Assets and Contract Liabilities from Contracts with Customers*. The ASU amends ASC 805 to add contract assets and contract liabilities to the list of exceptions to the recognition and measurement principles that apply to business combinations and to require that an entity (acquirer) recognize and measure contract assets and contract liabilities acquired in a business combination in accordance with Topic 606. While primarily related to contract assets and contract liabilities that were accounted for by the acquiree in accordance with ASC 606, the amendments also apply to contract assets and contract liabilities from other contracts to which the provisions of Topic 606 apply, such as contract liabilities from the sale of nonfinancial assets within the scope of Subtopic 610-20. The ASU should be applied prospectively and is effective for the Company for fiscal years beginning after December 15, 2022, and interim periods within those fiscal years. Early adoption is permitted. The Company is currently evaluating the impact that adopting this standard will have on the consolidated financial statements.

In July 2021, the FASB issued ASU no. 2021-05, Leases (Topic 842): Lessors — Certain Leases with Variable Lease Payments. The ASU requires a lessor to classify a lease with variable lease payments that do not depend on an index or rate as an operating lease on the commencement date of the lease if specified criteria are met. The ASU is applied prospectively and is effective for the Company for fiscal years beginning after December 15, 2021, and interim periods within those fiscal years. Early adoption is permitted. The Company is currently evaluating the impact that adopting this standard will have on the consolidated financial statements.

In May 2021, the FASB issued ASU no. 2021-04, Earnings Per Share (Topic 260), Debt — Modifications and Extinguishments (Subtopic 470-50), Compensation — Stock Compensation (Topic 718), and Derivatives and Hedging — Contracts in Entity's Own Equity (Subtopic 815-40): Issuer's Accounting for Certain Modifications or Exchanges of Freestanding Equity-Classified Written Call Options (a consensus of the Emerging Issues Task Force). The ASU requires issuers to account for modifications or exchanges of freestanding equity-classified written call options that remain equity classified after the modification or exchange based on the economic substance of the modification or exchange. Under the ASU, an issuer determines the accounting for the modification or exchange based on whether the transaction was done to issue equity, to issue or modify debt, or for other reasons. The ASU is applied prospectively and is effective for the Company for fiscal years beginning after December 15, 2021, and interim periods within those fiscal

years. Early adoption is permitted. The Company is currently evaluating the impact that adopting this standard will have on the consolidated financial statements.

In August 2020, the FASB issued ASU no. 2020-06, *Debt—Debt with Conversion and Other Options (Subtopic 470-20) and Derivatives and Hedging—Contracts in Entity's Own Equity (Subtopic 815-40): Accounting for Convertible Instruments and Contracts in an Entity's Own Equity.* The ASU eliminates two models in ASC 470-20 for convertible instruments that require separate accounting for embedded conversion features namely cash conversion model and beneficial conversion feature model. The guidance also requires entities to use the if-converted method for all convertible instruments in the diluted earnings per share calculation and include the effect of share settlement for instruments that may be settled in cash or shares. The ASU is effective for the Company for fiscal years beginning after December 15, 2021, including interim periods therein. Early adoption is permitted. The Company is currently evaluating the impact that adopting this standard will have on the consolidated financial statements.

In June 2016, the FASB issued ASU no. 2016-13, Financial Instruments – Credit Losses (Topic 326): Measurement of Credit Losses on Financial Instruments, to replace the incurred loss impairment methodology under current GAAP with a methodology that reflects expected credit losses and requires consideration of a broader range of reasonable and supportable information to inform credit loss estimates. The Company will be required to use a forward-looking expected credit loss model for accounts receivables, loans, and other financial instruments. This ASU along with related additional clarificatory guidance in the ASU No. 2019-05, "Financial Instruments—Credit Losses (Topic 326)" and ASU No. 2019-11, "Codification Improvements to Topic 326, Financial Instruments—Credit Losses", is effective for the Company for fiscal years beginning after December 15, 2022, and interim periods within those fiscal years. Adoption of the standard will be applied using a modified retrospective approach through a cumulative-effect adjustment to retained earnings as of the effective date. The Company is currently evaluating the impact that adopting this standard will have on the consolidated financial statements.

3. Sale of Non-Core Assets

On March 16, 2020, the Company and its indirect wholly owned subsidiaries, Merco Holdings, LLC and SourceHOV Tax, LLC entered into a Membership Interest Purchase Agreement with Gainline Source Intermediate Holdings LLC at which time Gainline Source Intermediate Holdings LLC acquired all of the outstanding membership interests of SourceHov Tax, LLC for \$40.0 million subject to adjustment as set forth in the purchase agreement. The Company recognized a gain of \$35.5 million on the sale of SourceHOV Tax, LLC during the first quarter of 2020. The gain on sale of SourceHOV Tax, LLC is included in Other expense (income), net in the consolidated statements of operations for the year ended December 31, 2020.

On July 22, 2020, the Company completed the sale of its physical records storage and logistics business for a purchase price of \$12.3 million. The Company recognized a gain of \$8.7 million on the sale of physical records storage and logistics business during the third quarter of 2020. The gain on sale of physical records storage and logistics business is included in Other expense (income), net in the consolidated statements of operations for the year ended December 31, 2020.

4. Inventories

Inventories, net consist of the following:

	<u></u>	December 31,			
		2021		2020	
Work in process	\$	973	\$	961	
Finished goods		11,480		12,312	
Supplies and parts		7,028		5,473	
Less: Allowance for obsolescence		(4,266)		(4,432)	
		15,215		14,314	

5. Accounts Receivable

Accounts receivable, net consist of the following:

	De	ecember 31,
	2021	2020
Billed receivables	\$ 160,40	\$ 179,696
Unbilled receivables	22,57	70 23,210
Other	7,17	9,609
Less: Allowance for doubtful accounts	(6,04	9) (5,647)
	\$ 184,10	\$ 206,868

Unbilled receivables represent balances recognized as revenue that have not been billed to the customer. The Company's allowance for doubtful accounts is based on a policy developed by historical experience and management judgment. Adjustments to the allowance for doubtful accounts may occur based on market conditions or specific client circumstances.

6. Prepaid Expenses and Other Current Assets

Prepaid expenses and other current assets consist of the following:

	Dec	December 31,			
	2021		2020		
Prepaids	\$ 22,880	\$	30,459		
Deposits	8,919)	632		
	\$ 31,799	\$	31,091		

7. Leases

The Company leases numerous facilities worldwide with larger concentrations of space in Texas, Michigan, Connecticut, California, India, Mexico, the Philippines, and China. The Company's facilities house general offices, sales offices, service locations, and production facilities. Substantially all of the Company's operations facilities are leased under long-term leases with varying expiration dates, except for the few owned locations. The Company regular obtains various machinery, equipment, vehicles and furniture on leases. The machinery and equipment leases mainly include leasing of computers, servers, other IT equipment, mailing system, production equipment, generators, office equipment, printers, copiers and miscellaneous warehouse equipment.

The Company's ROU assets and lease liabilities as of December 31, 2021 and 2020 recorded on the consolidated balance sheet are as follows:

	Dec	cember 31, 2021	Dec	cember 31, 2020
Balance sheet location:				
Operating Lease				
Operating lease right-of-use assets, net	\$	53,937	\$	68,861
Current portion of operating lease liabilities		15,923		18,349
Operating lease liabilities, net of current portion		41,170		56,814
Finance Lease				
Finance lease right-of-use assets, net (included in property, plant and equipment, net)		8,918		17,164
Current portion of finance lease liabilities		6,683		12,231
Finance lease liabilities, net of current portion		9,156		13,287

Supplemental balance sheet information related to leases is as follows:

	December 31, 2021	December 31, 2020
Weighted-average remaining lease term		
Operating leases	4.3 Years	4.8 Years
Finance leases	2.4 Years	3.7 Years
Weighted-average discount rate		
Operating leases	13.1%	11.9%
Finance leases	12.4%	10.7%

The interest on financing lease liabilities was \$2.3 million and \$2.6 million for the year ended December 31, 2021 and 2020, respectively. The amortization expense on finance lease right-of-use assets was \$9.1 million and \$12.8 million for the year ended December 31, 2021 and 2020, respectively.

Maturities of finance and operating lease liabilities based on lease term for the next five years are as follows:

	Finance	Operating
	Leases	Leases
2022	\$ 8,288	\$ 22,028
2023	4,581	16,468
2024	3,902	12,813
2025	2,065	8,862
2026	203	7,073
2027 and thereafter	_	8,083
Total lease payments	19,039	75,327
Less: Imputed interest	(3,200)	(18,234)
Present value of lease liabilities	\$ 15,839	\$ 57,093

Consolidated rental expense for all operating leases was \$51.8 million, \$69.1 million, and \$77.3 million for the years ended December 31, 2021, 2020, and 2019, respectively.

The following table summarizes the cash paid and related right-of-use operating finance or operating lease recognized for the years ended December 31, 2021 and 2020.

	Year Ended December 31, 2021	Year Ended December 31, 2020
Cash paid for amounts included in the measurement of lease liabilities:		
Operating cash flows from operating leases	\$ 25,950 \$	34,193
Financing cash flows from finance leases	11,471	12,925
Right-of-use lease assets obtained in the exchange for lease liabilities:		
Operating leases	6,507	23,644
Finance leases	3,270	4,372

8. Property, Plant and Equipment, Net

Property, plant, and equipment, which include assets recorded under finance leases, are stated at cost less accumulated depreciation, and amortization, and consist of the following:

	Estimated Useful Lives	Decemb		er 31,
	(in Years)	202	1	2020
Land	N/A	\$ 6.	,688	\$ 6,903
Buildings and improvements	7 - 40	20,	,268	20,688
Leasehold improvements	Shorter of life of			
•	improvement or lease			
	term	36.	,289	39,797
Vehicles	5 - 7		311	337
Machinery and equipment	5 - 15	26.	,346	22,991
Computer equipment and software	3 - 8	102.	,746	99,434
Furniture and fixtures	5 - 15	8.	,478	8,599
Finance lease right-of-use assets	Shorter of life of the			
	asset or lease term	69.	,006	82,862
		270.	,132	281,611
Less: Accumulated depreciation and amortization		(196,	,683)	(193,760)
Property, plant and equipment, net		\$ 73,	,449	\$ 87,851

Depreciation expense related to property, plant and equipment was \$26.7 million, \$39.2 million, and \$41.4 million for the years ended December 31, 2021, 2020, and 2019, respectively.

9. Intangible Assets and Goodwill

Intangibles

Intangible assets are stated at cost or acquisition-date fair value less amortization and impairment and consist of the following:

	Weighted Average	December 31, 2021							
	Remaining Useful Life (in Years)		oss Carrying amount (a)		ccumulated mortization	Intangible Asset, net			
Customer relationships	9.5	\$	508,241	\$	(316,084)	\$	192,157		
Developed technology	2.8		88,553		(87,612)		941		
Trade names (b)	Indefinite-lived		8,400		(3,100)		5,300		
Outsource contract costs	3.6		16,814		(14,486)		2,328		
Internally developed software	3.2		49,108		(27,812)		21,296		
Assembled workforce	1		4,473		(3,355)		1,118		
Purchased software	12		26,749		(5,350)		21,399		
Intangibles, net		\$	702,338	\$	(457,799)	\$	244,539		

	Weighted Average	December 31, 2020							
	Remaining Useful Life	Gro	oss Carrying	A	ccumulated	Intangible			
	(in Years)	A	mount (a)	A	mortization	Asset, net			
Customer relationships	10.2	\$	508,485	\$	(278,306)	\$	230,179		
Developed technology	3.4		88,553		(87,111)		1,442		
Trade names (b)	Indefinite-lived		8,400		(3,100)		5,300		
Outsource contract costs	3.3		16,331		(13,036)		3,295		
Internally developed software	3.7		47,182		(20,152)		27,030		
Assembled workforce	2		4,473		(2,237)		2,236		
Purchased software	13		26,749		(3,567)		23,182		
Intangibles, net		\$	700,173	\$	(407,509)	\$	292,664		

- (a) Amounts include intangibles acquired in business combinations and asset acquisitions.
- (b) The carrying amount of trade names for 2021 and 2020 is net of accumulated impairment losses of \$44.1 million. Carrying amount of \$5.3 million as at December 31, 2021 represents indefinite-lived intangible asset.

In connection with the completion of the annual impairment tests as of October 1, 2021 and 2020, the Company recorded no impairment charge to goodwill and trade names.

The impairment charges for the year 2019 are included within Impairment of goodwill and other intangible assets in the consolidated statements of operations.

Aggregate amortization expense related to intangibles was \$50.5 million, \$54.7 million, and \$59.3 million for the years ended December 31, 2021, 2020, and 2019, respectively.

Estimated intangibles amortization expense for the next five years and thereafter consists of the following:

	Estimated Amortization Expense
2022	\$ 47,395
2023	38,619
2024	30,944
2025	23,416
2026	19,269
Thereafter	79,243
	\$ 238,886

Goodwill

Goodwill by reporting segment consists of the following:

Balances as at January 1,										Currency canslation		lances as at mber 31, 2020	
	2020 (a)		Additions		Deletions		Impairments		Adjustments		(a)		
ITPS	\$	254,120	\$	_	\$	_	\$		\$	10	\$	254,130	
HS		86,786		_		_		_				86,786	
LLPS		18,865						<u> </u>				18,865	
Total	\$	359,771	\$		\$		\$	_	\$	10	\$	359,781	

	Balances as at January 1, 2021 (a)		Jan		Ad	ditions	D	eletions	Im	pairments	Tr	Currency canslation justments	llances as at mber 31, 2021 (a)
ITPS	\$	254,130	\$		\$	(825)	\$		\$	(633)	\$ 252,672		
HS		86,786		_		`—		_		` <u>—</u>	86,786		
LLPS		18,865		_		_		_		_	18,865		
Total	\$	359,781	\$		\$	(825)	\$	_	\$	(633)	\$ 358,323		

(a) The goodwill amount for all periods presented is net of accumulated impairment amounts. Accumulated impairment relating to ITPS is \$316.5 million as at December 31, 2021; and \$317.5 million as at December 31, 2020 and December 31, 2019. Accumulated impairment relating to LLPS is \$243.4 million as at December 31, 2021, December 31, 2020 and December 31, 2019.

10. Accrued Liabilities and Other Long-Term Liabilities

Accrued liabilities consist of the following:

	Decer	nber 31,
	2021	2020
Accrued taxes (exclusive of income taxes)	\$ 9,858	\$ 12,953
Accrued lease exit obligations	36	270
Accrued professional and legal fees	29,119	33,897
Accrued appraisal action liability	63,422	60,654
Accrued legal reserve for pending litigation	8,046	15,146
Accrued transaction costs	2,305	2,739
Other accruals	733	740
	\$ 113,519	\$ 126,399

Other Long-term liabilities consist of the following:

	December 31,			
		2021		2020
Deferred revenue	\$	901	\$	542
Accrued rent		_		449
Accrued lease exit obligations		195		195
Accrued compensation expense		1,578		1,897
Cares Act payroll tax deferrals		_		7,183
Other		3,325		3,358
	\$	5,999	\$	13,624

11. Long-Term Debt and Credit Facilities

Senior Credit Facilities

On July 12, 2017, subsidiaries of the Company entered into a First Lien Credit Agreement with Royal Bank of Canada, Credit Suisse AG, Cayman Islands Branch, Natixis, New York Branch and KKR Corporate Lending LLC (the "Credit Agreement") providing Exela Intermediate LLC, a wholly owned subsidiary of the Company, upon the terms and subject to the conditions set forth in the Credit Agreement, (i) a \$350.0 million senior secured term loan maturing July 12, 2023 with an original issue discount of \$7.0 million, and (ii) a \$100.0 million senior secured revolving facility maturing July 12, 2022 (the "Revolving Credit Facility").

The Credit Agreement provided for the following interest rates for borrowings under the senior secured term facility and the Revolving Credit Facility: at the borrower's option, either (1) an adjusted LIBOR, subject to a 1.0% floor

in the case of term loans, or (2) a base rate, in each case plus an applicable margin. The initial applicable margin for the senior secured term facility was 7.5% with respect to LIBOR borrowings and 6.5% with respect to base rate borrowings. The initial applicable margin for the Revolving Credit Facility was 7.0% with respect to LIBOR borrowings and 6.0% with respect to base rate borrowings. The applicable margin for borrowings under the Revolving Credit Facility is subject to step-downs based on leverage ratios. The senior secured term loan is subject to amortization payments, commencing on the last day of the first full fiscal quarter of the Company following the closing date, of 0.6% of the aggregate principal amount for each of the first eight payments and 1.3% of the aggregate original principal amount for payments thereafter, with any balance due at maturity.

Term Loan Repricing

On July 13, 2018, Exela executed a transaction to reprice the \$343.4 million of term loans outstanding under its senior secured credit facilities (the "Repricing"). The Repricing was accomplished pursuant to a First Amendment to the First Lien Credit Agreement (the "First Amendment"), dated as of July 13, 2018, by and among the Company's subsidiaries Exela Intermediate Holdings LLC, Exela Intermediate, LLC, each "Subsidiary Loan Party" listed on the signature pages thereto, Royal Bank of Canada, as administrative agent, and each of the lenders party thereto, whereby such subsidiaries borrowed \$343.4 million of refinancing term loans (the "Repricing Term Loans") to refinance their existing senior secured term loans.

In accordance with ASC 470 – *Debt – Modifications and Extinguishments*, as a result of certain lenders that participated in Exela's debt structure prior to the Repricing and the Company's debt structure after the Repricing, it was determined that a portion of the refinancing of Exela's senior secured credit facilities would be accounted for as a debt modification, and the remaining would be accounted for as an extinguishment. The Company incurred \$1.0 million in new debt issuance costs related to the refinancing, of which \$1.0 million was expensed pursuant to modification accounting. The proportion of debt that was extinguished resulted in a write off of previously recognized debt issue costs of \$0.1 million. Additionally, for the new lenders who exceeded the 10% test, less than \$0.1 million was recorded as additional debt issue costs. All unamortized costs and discounts will be amortized over the life of the new term loan using the effective interest rate of the term loan.

The Repricing Term Loans will bear interest at a rate per annum of, at the borrower's option, either (a) a LIBOR rate determined by reference to the costs of funds for Eurodollar deposits for the interest period relevant to such borrowing, adjusted for certain additional costs, subject to a 1.0% floor, or (b) a base rate determined by reference to the highest of (i) the federal funds rate plus 0.5%, (ii) the prime rate and (iii) the one-month adjusted LIBOR plus 1.0%, in each case plus an applicable margin of 6.5% for LIBOR loans and 5.5% for base rate loans. The interest rates applicable to the Repricing Term Loans are 100 basis points lower than the interest rates applicable to the existing senior secured term loans that were incurred on July 12, 2017 pursuant to the Credit Agreement. The Repricing Term Loans will mature on July 12, 2023, the same maturity date as the prior senior secured term loans.

2018 Incremental Term Loans

On July 13, 2018, the Company's subsidiaries borrowed an additional \$30.0 million pursuant to incremental term loans (the "Incremental Term Loans") under the First Amendment. The proceeds of the Incremental Term Loans may be used by the Company for general corporate purposes and to pay fees and expenses in connection with the First Amendment. The interest rates applicable to the Incremental Term Loans are the same as those for the Repricing Term Loans.

The borrower may voluntarily repay the Repricing Term Loans and the Incremental Term Loans (collectively, the "Term Loans") at any time, without prepayment premium or penalty, subject to customary "breakage" costs with respect to LIBOR rate loans. The Incremental Term Loans will mature on July 12, 2023, the same maturity date as the Repricing Term Loans and prior senior secured term loans.

Other than as described above, the terms, conditions and covenants applicable to the Repricing Term Loans and the Incremental Term Loans are consistent with the terms, conditions and covenants that were applicable to the existing senior secured loans under the Credit Agreement.

2019 Incremental Term Loan

On April 16, 2019, the Company's subsidiaries borrowed an additional \$30.0 million pursuant to incremental term loans (the "2019 Incremental Term Loans") under the Second Amendment to First Lien Credit Agreement (the "Second Amendment"). The proceeds of the 2019 Incremental Term Loans were used to replace the cash spent for acquisitions, pay related fees, expenses and related borrowings and for general corporate purposes. The 2019 Incremental Term Loans will mature on July 12, 2023, the same maturity date as the Incremental Term Loans, Repricing Term Loans and prior senior secured term loans under the Credit Agreement.

The 2019 Incremental Term Loans will bear interest at a rate per annum that is the same as the Repricing Term Loans under the senior credit facility. The 2019 Incremental Term Loans will mature on July 12, 2023, the same maturity date as the Term Loans. The borrower may voluntarily repay the 2019 Incremental Term Loans at any time, without prepayment premium or penalty, subject to customary "breakage" costs with respect to LIBOR rate loans.

Other than as described above, the terms, conditions and covenants applicable to the 2019 Incremental Term Loans are consistent with the terms, conditions and covenants that are applicable to the Repricing Term Loans and 2018 Incremental Term Loans under the Credit Agreement. The Repricing and issuance of the 2018 and 2019 Incremental Term Loans resulted in a partial debt extinguishment, for which Exela recognized \$1.4 million in debt extinguishment costs during the year ended December 31, 2019, reported within Debt modification and extinguishment costs (gain), net within our consolidated statements of operations.

Third Amendment

On May 18, 2020, subsidiaries of the Company amended the Credit Agreement (the Third Amendment to First Lien Credit Agreement (the "Third Amendment") to, among other things, extend the time for delivery of its audited financial statements for the year ended December 31, 2019 and its financial statements for the quarter ended March 31, 2020. Upon the Company's delivery of the annual and quarterly financial statements within the time frames stated therein (which the Company satisfied during the month of June 2020), the borrower became in compliance with respect to the financial statement delivery requirements set forth in the Credit Agreement. Pursuant to the Third Amendment, the borrowers also amended the Credit Agreement to, among other things: restrict the borrower and its subsidiaries' ability to designate or invest in unrestricted subsidiaries; incur certain debt; create certain liens; make certain investments; pay certain dividends or other distributions on account of its equity interests; make certain asset sales or other dispositions (or utilize the proceeds of certain asset sales to reinvest in the business); or enter into certain affiliate transactions pursuant to the negative covenants under the Credit Agreement. Further, pursuant to the amendment, the borrower under the Credit Agreement was also required to maintain a minimum Liquidity (as defined in the amendment) of \$35.0 million. In connection with this amendment, the borrower paid a forbearance fee of \$5 million to the consenting lenders. The Company concluded that the amendment represents modification of debt under ASC 470-50. Accordingly, the forbearance fee paid was added to unamortized debt issuance cost which shall be amortized using updated effective interest rate based on modified cash flows.

Private Exchange

On December 9, 2021, in a separate transaction referred to as "Private Exchange" (outside of the Public Exchange as discussed below), subsidiaries of the Company agreed with three (3) of their term loan lenders for partial repayment and partial exchange of their outstanding balance of senior secured term loan under Credit Agreement for the new 2026 Notes. The borrower agreed with these participating lenders to repay outstanding balance of \$212.1 million of senior secured term loan under Credit Agreement payable to them in cash consideration of \$84.3 million and in new 2026 Notes of \$127.8 million. In connection with the Private Exchange transaction, the exchanging lenders provided consents to amend the Credit Agreement to (i) eliminate all affirmative covenants, (ii) eliminate all negative covenants and (iii) eliminate certain events of default (other than events of default relating to payment obligations). The Company concluded that the exchange of senior secured term loan for 2026 Notes and cash under Private Exchange represented modification of debt under ASC 470-50. Accordingly, \$1.0 million of the fees paid to third parties was charged to consolidated statement of operations and reported within Debt modification and extinguishment costs (gain), net within our consolidated statements of operations for the year ended December 31, 2021.

As a result of the Private Exchange, repurchases (as discussed below) and periodic principal repayments, \$93.2 million aggregate principal amount of the senior secured term loan remains outstanding as of December 31, 2021.

Revolving Credit Facility; Letters of Credit

As of December 31, 2021 and December 31, 2020, our \$100 million Revolving Credit Facility was fully drawn taking into account letters of credit issued thereunder. As of December 31, 2021 and December 31, 2020, there were outstanding irrevocable letters of credit totaling approximately \$0.5 million and \$19.5 million, respectively, under the Revolving Credit Facility.

Senior Secured 2023 Notes

On July 12, 2017, subsidiaries of the Company issued \$1.0 billion in aggregate principal amount of 10.0% First Priority Senior Secured Notes due 2023 (the "2023 Notes"). The 2023 Notes are guaranteed by nearly all U.S. subsidiaries of the Company. The 2023 Notes bear interest at a rate of 10.0% per year. The issuers pay interest on the 2023 Notes on January 15 and July 15 of each year, commencing on January 15, 2018. The 2023 Notes will mature on July 15, 2023. As of December 31, 2021, the Company was in compliance with all covenants required under the 2023 Notes.

Public Exchange

On October 27, 2021, the Company launched an offer to exchange (the "Public Exchange") up to \$225.0 million in cash and new 11.500% First-Priority Senior Secured Notes due 2026 (the "2026 Notes") for the Company's outstanding 2023 Notes. The Public Exchange was for \$900 in cash per \$1,000 principal amount of 2023 Notes tendered subject to proration. The maximum amount of cash to be paid was \$225.0 million and the offer was not subject to any minimum participation condition. In case of oversubscription to the cash offer, tendered 2023 Notes would be accepted for cash on a pro rata basis (as a single class). The balance of any tendered 2023 Notes not accepted for cash would be exchanged into 2026 Notes on the basis of \$1,000 principal amount of new 2026 Notes for each \$1,000 principal amount of outstanding 2023 Notes tendered.

As of the expiration time of the Public Exchange, \$912,660,000 aggregate principal amount, or approximately 91.3%, of the 2023 Notes were validly tendered pursuant to the Public Exchange. On December 9, 2021, upon the settlement of the Public Exchange, \$662,660,000 aggregate principal amount of the 2026 Notes were issued and an aggregate \$225.0 million in cash (plus accrued but unpaid interest) was paid to participating holders in respect of the validly tendered 2023 Notes. The Company concluded that the exchange of notes under Public Exchange represented modification of debt under ASC 470-50. Accordingly, \$12.9 million of the fees paid to third parties was charged to consolidated statement of operations and reported within Debt modification and extinguishment costs (gain), net within our consolidated statements of operations for the year ended December 31, 2021.

As a result of the Public Exchange and repurchases (as discussed below), \$22.8 million aggregate principal amount of the 2023 Notes remains outstanding as of December 31, 2021.

Third Supplemental Indenture

In conjunction with the Public Exchange, the Company also solicited consents to amend certain provisions in the indenture governing the 2023 Notes ("Notes Amendments"). On December 1, 2021, on receipt of the requisite consents to the Notes Amendments, the Company, and Wilmington Trust, National Association, as trustee (the "2023 Notes Trustee"), entered into a third supplemental indenture (the "Third Supplemental Indenture") to the indenture, dated as of July 12, 2017 (as amended and supplemented by (i) the first supplemental indenture, dated as of July 12, 2017 and (ii) the second supplemental indenture, dated as of May 20, 2020, the "2023 Notes Indenture") governing the outstanding 2023 Notes. The Third Supplemental Indenture amends the 2023 Notes Indenture and the 2023 Notes to eliminate substantially all of the restrictive covenants, eliminate certain events of default, modify covenants regarding mergers and consolidations and modify or eliminate certain other provisions, including certain provisions relating to

future guarantors and defeasance, contained in the 2023 Notes Indenture and the 2023 Notes. In addition, all of the collateral securing the 2023 Notes was released pursuant to the Third Supplemental Indenture.

Senior Secured 2026 Notes

On December 9, 2021, subsidiaries of the Company issued \$790.5 million in aggregate principal amount of 11.5% First Priority Senior Secured Notes due 2026 under certain Public Exchange and Private Exchange transactions as discussed above. Apart from this, during December 2021 the Company issued and sold \$4.5 million in aggregate principal amount of 2026 Notes generating net proceeds of \$3.6 million. The 2026 Notes are guaranteed by nearly all U.S. subsidiaries of the Company. The 2026 Notes bear interest at a rate of 11.5% per year. The issuers shall pay interest on the 2026 Notes on January 15 and July 15 of each year, commencing on July 15, 2022. The 2026 Notes will mature on July 12, 2026. As of December 31, 2021, the Company was in compliance with all covenants required under the 2026 Notes.

On or after December 1, 2022, the issuers may redeem the 2026 Notes in whole or in part from time to time, at a redemption price of 100%, plus accrued and unpaid interest, if any, to, but excluding, the applicable redemption date. In addition, prior to December 1, 2022, the issuers may redeem the 2026 Notes in whole or in part from time to time, at a redemption price equal to 100% of the principal amount of the 2026 Notes redeemed, plus the Applicable Premium as of, and accrued and unpaid interest, if any, to, but excluding, the applicable redemption date. "Applicable Premium" means, with respect to any 2026 Note on any applicable redemption date, as determined by the issuers, the greater of: (1) 1% of the then outstanding principal amount of the 2026 Note; and (2) the excess of: (a) the present value at such redemption date of (i) the redemption price of the 2026 Note, at December 1, 2022 plus (ii) all required interest payments due on the 2026 Note through December 1, 2022 (excluding accrued but unpaid interest), computed using a discount rate equal to the treasury rate as of such redemption date plus 50 basis points; over (b) the then outstanding principal amount of the 2026 Note.

Repurchases

In July 2021 the Company commenced a debt buyback program to repurchase 2023 Notes and senior secured term loans under the Credit Agreement, which is ongoing. During the year ended December 31, 2021, we repurchased \$64.5 million of the outstanding principal amount of our 2023 Notes for a net cash consideration of \$48.4 million. The gain on early extinguishment of debt for the 2023 Notes during the year ended December 31, 2021 totaled \$15.3 million and is inclusive of \$0.6 million and \$0.2 million write off of original issue discount and debt issuance costs, respectively. During the year ended December 31, 2021, we also repurchased \$40.0 million of the outstanding principal amount of our senior secured term loans under the Credit Agreement for a net cash consideration of \$22.8 million. The gain on early extinguishment of debt for the senior secured term loans during the year ended December 31, 2021 totaled \$15.3 million and is inclusive of \$0.4 million and \$1.5 million write off of original issue discount and debt issuance costs, respectively. Gain on the early extinguishment of debt during the year ended December 31, 2021 is reported within Debt modification and extinguishment costs (gain), net within our consolidated statements of operations.

BRCC Facility

On November 17, 2021, GP2 XCV, LLC, a subsidiary of the Company ("GP2 XCV"), entered into a borrowing facility with B. Riley Commercial Capital, LLC pursuant to which the Company was able to borrow an original principal amount of \$75.0 million, which was later increased to \$115.0 million as of December 7, 2021 (as the same may be amended from time to time, the "BRCC Facility"). The BRCC Facility is secured by a lien on all the assets of GP2 XCV and by a pledge of the equity of GP2 XCV. GP2 XCV is a bankruptcy-remote entity and as such its assets are not available to other creditors of the Company or any of its subsidiaries other than GP2 XCV. The BRCC Facility will mature on March 31, 2023. Interest under the BRCC Facility accrues at a rate of 11.5% per annum and is payable quarterly on the last business day of each March, June, September and December. The purpose of this facility was to fund certain repurchases of senior secured term loan under the Credit Agreement and to provide funding of Public Exchange transaction and Private Exchange transaction as discussed above. As of December 31, 2021, there were borrowings of \$115.0 million outstanding under the BRCC Facility. As of December 31, 2021, the Company was in compliance with all covenants required under the BRCC Facility.

Securitization Facilities

On January 10, 2020, certain subsidiaries of the Company entered into a \$160.0 million accounts receivable securitization facility with a five year term ("A/R Facility"). In the A/R Facility, (i) Exela Receivables 1, LLC (the "A/R Borrower"), a wholly-owned indirect subsidiary of the Company, entered into a Loan and Security Agreement (the "A/R Loan Agreement"), dated as of January 10, 2020, with TPG Specialty Lending, Inc., as administrative agent (the "A/R Administrative Agent"), PNC Bank National Association, as LC Bank (the "A/R LC Bank"), the lenders (each, an "A/R Lender" and collectively the "A/R Lenders") and the Company, as initial servicer, pursuant to which the A/R Lenders made loans (the "A/R Loan") to the A/R Borrower used to purchase certain receivables and related assets from its sole member, Exela Receivables Holdco, LLC (the "A/R Parent SPE"), a wholly-owned indirect subsidiary of the Company, (ii) sixteen other indirect, wholly-owned U.S. subsidiaries of the Company (collectively, the "A/R Originators") sold or contributed to the A/R Parent SPE certain receivables and related assets in consideration for a combination of cash, equity in the A/R Parent SPE and/or letters of credit issued by the A/R LC Bank to the A/R Originators; and (iii) the A/R Parent SPE sold or contributed to the Borrower certain receivables and related assets in consideration for a combination of cash, equity in the A/R Borrower and/or letters of credit issued by the LC Bank to the beneficiaries elected by A/R Parent SPE.

The Company used the proceeds of the initial borrowings under the A/R Facility to repay outstanding revolving borrowings under the Company's senior credit facility and to provide additional liquidity and funding for the ongoing business needs of the Company and its subsidiaries.

The A/R Borrower and A/R Parent SPE were formed in December 2019, and are identified as variable interest entities ("VIEs") and consolidated into the Company's financial statements following variable interest entities ("VIE") consolidation model under ASC 810. The A/R Borrower and A/R Parent SPE are bankruptcy remote entities and as such their assets are not available to creditors of the Company or any of its subsidiaries. Since January 10, 2020, the parties amended and waived the A/R Facility several times to address contractually, the occurrence of certain events, including among other things, the delay in delivery of annual financial statements for the fiscal year ended 2019, financial statements for the quarter ended March 31, 2020, and the Initial Servicer's Liquidity (as defined in the A/R Facility) falling below \$60.0 million. In connection with these amendments a forbearance fee of \$4.8 million was due and added to the outstanding principal balance of the loans. The Company concluded that the amendment represented modification of debt under ASC 470-50. Accordingly, the forbearance fee paid was added to unamortized debt issuance cost and amortized ratably over the remaining term of the A/R facility.

Each loan under the A/R Facility originally bore interest on the unpaid principal amount as follows: (1) if a Base Rate Loan, at 3.75% plus a rate equal to the greater of (a) the Prime Rate in effect on such day, (b) the Federal Funds Effective Rate in effect on such day plus 0.50%, (c) the Adjusted LIBOR Rate (calculated based upon an Interest Period of one month and determined on a daily basis) plus 1.00%, and (d) 4.50% per annum and (2) if a LIBOR Rate Loan, 4.75% plus a floating LIBOR Rate with a 1.00% LIBOR floor. In connection with the above described amendments to the A/R Facility, the applicable margin of the Base Rate Loans was increased to 5.75% and the LIBOR Rate Loans was increased to 6.75%.

On December 17, 2020, the Company repaid in full the loans outstanding under the A/R Facility. The aggregate outstanding principal amount of loans under the A/R Facility as of such date was approximately \$83.0 million. The early termination of the A/R Facility triggered an early termination fee of \$0.8 million and required repayment of approximately \$0.5 million in respect of principal, accrued interest and fees. All obligations under the A/R Facility (other than contingent indemnification obligations that expressly survive termination) terminated upon repayment. The A/R Facility was replaced by the Securitization Facility as described below. Repayment of A/R Facility was treated as an extinguishment of debt under ASC 470-50. Accordingly, the Company wrote off the unamortized balance of \$8.2 million of debt issuance costs related to A/R facility. These early termination charges and unamortized balance of the debt issuance cost written off during the year ended December 31, 2020 are reported within Debt modification and extinguishment costs (gain), net within our consolidated statements of operations.

On December 17, 2020, certain subsidiaries of Company closed on the \$145.0 million Securitization Facility with a five year term. Borrowings under the Securitization Facility are subject to an improved borrowing base definition

over the A/R Facility that consists of receivables and, subject to contribution, further supported by inventory and intellectual property, in each case, subject to certain eligibility criteria, concentration limits and reserves.

The Securitization Facility provided for an initial funding of approximately \$92.0 million supported by the receivables portion of the borrowing base and, subject to contribution, a further funding of approximately \$53.0 million supported by inventory and intellectual property. On December 17, 2020, Exela Receivables 3, LLC (the "Securitization Borrower") made the initial borrowing of approximately \$92.0 million under the Securitization Facility and used a portion of the proceeds to repay the A/R Facility and used the remaining proceeds for general corporate purposes. On April 11, 2021, the Company amended the Securitization Loan Agreement and agreed to, among other things, extend the option to access further funding of approximately \$53.0 million in additional borrowings from April 10, 2021 to September 30, 2021 upon the contribution of inventory and intellectual property to support the borrowing base.

The initial documentation for the Securitization Facility includes (i) a Loan and Security Agreement (the "Securitization Loan Agreement"), dated as of December 10, 2020, by and among the Securitization Borrower, a wholly-owned indirect subsidiary of the Company, the lenders (each, a "Securitization Lender" and collectively the "Securitization Lenders"), Alter Domus (US), LLC, as administrative agent (the "Securitization Administrative Agent") and the Company, as initial servicer, pursuant to which the Securitization Lenders will make loans to the Securitization Borrower to be used to purchase receivables and related assets from the Securitization Parent SPE (as defined below), (ii) a First Tier Receivables Purchase and Sale Agreement (the, dated as of December 17, 2020, by and among Exela Receivables 3 Holdco, LLC (the "Securitization Parent SPE"), a wholly-owned indirect subsidiary of the Company, and certain other indirect, wholly-owned subsidiaries of the Company listed therein (collectively, the "Securitization" Originators"), and the Company, as initial servicer, pursuant to which each Securitization Originator has sold or contributed and will sell or contribute to the Securitization Parent SPE certain receivables and related assets in consideration for a combination of cash and equity in the Securitization Parent SPE, (iii) a Second Tier Receivables Purchase and Sale Agreement, dated as of December 17, 2020, by and among, the Securitization Borrower, the Securitization Parent SPE and the Company, as initial servicer, pursuant to which Securitization Parent SPE has sold or contributed and will sell or contribute to the Securitization Borrower certain receivables and related assets in consideration for a combination of cash and equity in the Securitization Borrower, (iv) the Sub-Servicing Agreement, dated as of December 17, 2020, by and among the Company and each Securitization Originator, (v) the Pledge and Guaranty, dated as of the December 10, 2020, between the Securitization Parent SPE and the Administrative Agent, and (vi) the Performance Guaranty, dated as of December 17, 2020, between the Company, as performance guarantor, and the Securitization Administrative Agent (and together with all other certificates, instruments, UCC financing statements, reports, notices, agreements and documents executed or delivered in connection with the Securitization Loan Agreement, the "Securitization Agreements").

The Securitization Borrower, the Company, the Securitization Parent SPE and the Securitization Originators provide customary representations and covenants under the Securitization Agreements. The Securitization Loan Agreement provides for certain events of default upon the occurrence of which the Securitization Administrative Agent may declare the facility's termination date to have occurred and declare the outstanding Securitization Loan and all other obligations of the Securitization Borrower to be immediately due and payable, however the Securitization Facility does not include an ongoing liquidity covenant like the A/R Facility and aligns reporting obligations with the Company's other material indebtedness agreements.

The Securitization Borrower and Securitization Parent SPE were formed in December 2020, and are identified as VIEs and consolidated into the Company's financial statements following VIE consolidation model under ASC 810. The Securitization Borrower and Securitization Parent SPE are bankruptcy remote entities and as such their assets are not available to creditors of the Company or any of its subsidiaries. Each loan under the Securitization Facility bears interest on the unpaid principal amount as follows: (i) if a Base Rate Loan, at a rate per annum equal to (x) the greatest of (a) the Prime Rate in effect on such day, (b) the Federal Funds Effective Rate in effect on such day plus 0.50% and (c) the Adjusted LIBOR Rate (as defined in the Securitization Loan Agreement) plus 1.00%, plus (y) 8.75%; or (ii) if a LIBOR Rate Loan, at the Adjusted LIBOR Rate plus 9.75%. As of December 31, 2021, there were borrowings of \$91.9 million outstanding under the Securitization Facility. As of December 31, 2021, the Company was in compliance with all covenants required under the Securitization Facility.

Long-Term Debt Outstanding

As of December 31, 2021 and 2020, the following long-term debt instruments were outstanding:

	De	ecember 31, 2021	De	cember 31, 2020
Other (a)	\$	29,296		37,653
Term loan under first lien credit agreement (b)		89,585		343,597
Senior secured 2023 notes (c)		22,616		984,216
Senior secured 2026 notes (d)		801,306		
Secured borrowings under BRCC Facility		115,000		_
Secured borrowings under Securitization Facility		91,947		91,947
Revolver		99,477		80,543
Total debt	<u> </u>	1,249,227		1,537,956
Less: Current portion of long-term debt		(144,828)		(39,952)
Long-term debt, net of current maturities	\$	1,104,399	\$	1,498,004

- (a) Other debt represents outstanding loan balances associated with various hardware, software purchases, maintenance and leasehold improvements along with loans and receivables factoring arrangement entered into by subsidiaries of the Company.
- (b) Net of unamortized original issue discount and debt issuance costs of \$0.8 million and \$2.8 million as of December 31, 2021 and \$4.8 million and \$17.1 million as of December 31, 2020.
- (c) Net of unamortized original issue discount and debt issuance costs of \$0.2 million and \$0.1 million as of December 31, 2021 and \$11.3 million and \$4.5 million as of December 31, 2020.
- (d) Net of unamortized debt exchange premium and carried forward debt issuance costs of \$15.4 million and \$9.0 million as of December 31, 2021.

As of December 31, 2021, maturities of long-term debt are as follows:

		Maturity
2022	\$	144,828
2023		211,988
2024		3,005
2025		91,947
2026		794,952
Thereafter		
Total long-term debt	1	1,246,720
Less: Unamortized discount and debt issuance costs		2,507
	\$ 1	1,249,227

12. Income Taxes

The Company provides for income taxes using an asset and liability approach, under which deferred income taxes are provided for based upon enacted tax laws and rates applicable to periods in which the taxes become payable.

For financial reporting purposes, income/ (loss) before income taxes includes the following components:

	Year Ended December 31,				
	2021	2020	2019		
United States	\$ (135,299)	\$ (158,186)	\$ (511,165)		
Foreign	4,565	(6,760)	9,691		
	\$ (130,734)	\$ (164,946)	\$ (501,474)		

The provision for federal, state, and foreign income taxes consists of the following:

		Year Ended December 31,				
	20	2021 2020			2019	
Federal						
Current	\$	_	\$	_	\$	(1,308)
Deferred		5		480		(3,879)
State						
Current	1	,232		1,325		2,255
Deferred		351		1,542		(807)
Foreign						
Current	3	,775		4,318		5,770
Deferred	6	,293		5,919		5,611
Income Tax Expense	\$ 11	,656	\$	13,584	\$	7,642

The differences between income taxes expected by applying the U.S. federal statutory tax rate of 21% and the amount of income taxes provided for are as follows:

	Year Ended December 31,				
	2021	2020	2019		
Tax at statutory rate	\$ (27,454)	\$ (34,639)	\$ (105,310)		
Add (deduct)					
State income taxes	(1,626)	(5,234)	(7,666)		
Foreign income taxes	1,567	(516)	4,390		
Nondeductible goodwill impairment	_	_	61,699		
Cancellation of debt income	(6,429)	_	_		
Permanent differences	359	218	1,275		
Litigation settlement	2	71	3,310		
Changes in valuation allowance	11,857	53,115	30,064		
Unremitted earnings	1,072	(275)	1,604		
GILTI Inclusion	_	(4,996)	3,772		
Expiration and reduction of tax attributes	31,014	4,944	10,807		
Other	1,294	896	3,697		
Income Tax Expense	\$ 11,656	\$ 13,584	\$ 7,642		

The Tax Cuts and Jobs Act ("TCJA") was signed by the President of the United States and enacted into law on December 22, 2017. This overhaul of the U.S. tax law made a number of substantial changes, including the reduction of the corporate tax rate from 35% to 21%, establishing a dividends received deduction for dividends paid by foreign subsidiaries to the U.S., elimination or limitation of certain deductions (interest, domestic production activities and executive compensation), imposing a mandatory tax on previously unrepatriated earnings accumulated offshore since 1986 and establishing global minimum income tax and base erosion tax provisions related to offshore activities and affiliated party payments.

The TCJA subjects a U.S. shareholder to tax on Global Intangible Low-taxed Income ("GILTI") earned by certain foreign subsidiaries. The FASB Staff Q&A, Topic 740, No. 5, Accounting for GILTI, states that an entity can make an accounting policy election to either recognize deferred taxes for temporary basis differences expected to reverse

as GILTI in future years or provide for the tax expense related to GILTI in the year the tax is incurred as a period expense only. The Company has elected the accounting policy to recognize the tax expense related to GILTI in the year the tax is incurred as a period expense. At December 31, 2021, the Company has no GILTI inclusion related to current-year operations.

On July 20, 2020, the U.S. Treasury and the Internal Revenue Service issued Final Regulations which will allow an annual election to exclude from the U.S. tax return certain GILTI amounts when the taxes paid by a foreign affiliate exceed 18.9% (90% of U.S. statutory rate of 21%) of the GILTI amount for that foreign affiliate (the "high-tax exception"). These regulations are effective for the 2021 taxable year with an election to apply to any taxable year beginning after 2017. In many of the countries in which the Company operates there are differences between local tax rules used to determine the tax base and the U.S. tax principles used to determine GILTI. Therefore, while many of the countries have a statutory tax rate above the 18.9% threshold, separate affiliates may not meet the 18.9% threshold each year and, as such, may not qualify for this exclusion. The Company plans to make the high-tax exception election for the 2021 tax year resulting in no GILTI inclusion for the 2021 tax year. Additionally, the Company made the high-tax exception election for 2020 and 2019 on its 2020 and 2019 tax returns and plans to make the election for 2018 by filing an amended tax return. The 2018 return once amended is expected to result in an estimated income tax benefit of \$5.0 million recorded in 2020.

Beginning in 2018, the TCJA also subjects a U.S. shareholder of a controlled foreign corporation to current tax on certain payments from corporations subject to U.S. tax to related foreign persons, also referred to as base erosion and anti-abuse tax ("BEAT"). The BEAT provisions in the Tax Reform Act eliminates the deduction of certain base-erosion payments made to related foreign corporations and impose a minimum tax if greater than regular tax. The Company has recorded no tax liability related to BEAT for the years ended December 31, 2021 and 2020.

On March 27, 2020, Congress enacted the Coronavirus Aid Relief and Economic Security Act ("CARES Act"), in response to the COVID-19 pandemic. The CARES Act contain numerous income tax provisions, including refundable payroll tax credits, 100% utilization of net operating loss (NOL) for taxable income in 2018, 2019 and 2020, 5 years NOL carryback from 2018, 2019 and 2020, interest limitation increase to 50% adjusted taxable income from 30% for tax years beginning January 1, 2019 and 2020, and immediate deduction on qualified improvement costs instead of depreciating them over 39 years. The Company has benefited from the increase of 50% adjusted taxable income limitation on net interest expense deduction, as well as the refundable payroll tax credit for the year ended December 31, 2020.

The components of deferred income tax liabilities and assets are as follows:

	Year Ended December 31,			
		2021		2020
Deferred income tax liabilities:				
Book over tax basis of intangible assets and fixed assets	\$	(55,449)	\$	(65,724)
Unremitted foreign earnings		(7,135)		(6,063)
Operating lease and finance lease right-of-use assets		(9,573)		(11,597)
Other, net	\$	(1,584)	\$	(2,604)
Total deferred income tax liabilities		(73,741)		(85,988)
Deferred income tax assets:				
Allowance for doubtful accounts and receivable adjustments	\$	1,816	\$	1,704
Inventory		2,362		1,677
Accrued liabilities		12,606		15,345
Net operating loss and tax credit carryforwards		141,946		171,148
Tax deductible goodwill		4,424		6,171
Disallowed interest deduction		106,449		74,672
Operating lease and finance lease liabilities		10,211		13,004
Other, net		18,197		19,334
Total deferred income tax assets	\$	298,011	\$	303,055
Valuation allowance		(233,755)		(220,030)
Total net deferred income tax assets (liabilities)	\$	(9,485)	\$	(2,963)

Gross deferred tax assets are reduced by valuation allowances to the extent the Company determines it is not more-likely-than-not that the deferred tax assets are expected to be realized. At December 31, 2021, the Company recognized \$233.8 million of valuation allowances against gross deferred tax assets primarily related to net operating loss and tax credit carryforwards. Of this amount, approximately \$60.4 million and \$4.7 million of the total valuation allowance relates to U.S. federal and state limitations, respectively, on the utilization of net operating loss carryforwards due to numerous changes in ownership. Approximately \$89.0 million and \$12.2 million of the total valuation allowance relates to U.S. federal disallowed interest deductions and state disallowed interest deductions, respectively, pursuant to the TCJA. The remaining \$67.5 million of the valuation allowance relates to non-limited U.S. and non-U.S. net operating losses, capital losses, and tax credits that are not expected to be realizable.

The net change during the year in the total valuation allowance was an increase of \$13.7 million primarily related to the increase of net regular deferred tax assets and increase of deferred tax assets related to disallowed interest deduction.

Section 382 of the Code, limits the amount of U.S. tax attributes (net operating losses and tax credit carryforwards) following a change in ownership. The Company has determined that for the purpose of these provisions an ownership change occurred under Section 382 on April 3, 2014 and October 31, 2014 for BancTec, Inc. and its subsidiaries and RC4Capital, LLC and its subsidiaries (collectively, the "Pangea Group") and on October 31, 2014 for the historic SourceHOV group (the "2014 Reorganization"). The Section 382 limitations significantly limit the pre-acquisition Pangea Group net operating losses. Accordingly, upon the October 31, 2014 change in control, most of the historic Pangea Group federal net operating losses were limited and a valuation allowance has been established against the related deferred tax assets. With regard to Pangea Group's foreign subsidiaries, it was determined that most deferred tax assets are not likely to be realized and valuation allowances have been established. The Section 382 limit that applied to the historic SourceHOV group is greater than the net operating losses and tax credits generated in the predecessor periods. For the year ended December 31, 2021, the Company determined an ownership change occurred on March 15, 2021 and another successive ownership change occurred on December 8, 2021. The Company can increase its annual Section 382 limitation for the amount of recognized built-in gain ("RBIG") pursuant to the application of Notice 2003-65. The Company determined the annual Section 382 limitation should enable the Company to utilize all its NOL and

credit carryforwards, therefore, no additional valuation allowances were established relating to Section 382 limitations other than the pre-2014 Section 382 limitations that applied.

Under the debt buy-back program and debt exchange transaction a substantial amount of the Company's debt was extinguished. Absent an exception, a debtor recognizes cancellation of debt income ("CODI") upon discharge of its outstanding indebtedness for an amount of consideration that is less than the outstanding debt. The Internal Revenue Code of 1986, as amended, (the Code), provides that a debtor may exclude CODI from taxable income but must reduce certain of its tax attributes by the amount of CODI. For the year ended December 31, 2021 the Company excluded \$147.1 million of CODI from taxable income and reduced the gross U.S. federal net operating loss by the corresponding amount.

Included in deferred tax assets are federal, foreign and state net operating loss carryforwards, federal capital loss carryforwards, federal general business credit carryforwards and state tax credit carryforwards due to expire beginning in 2022 through 2041. As of December 31, 2021, the Company has federal and state income tax net operating loss (NOL) carryforwards of \$459.2 million and \$377.2 million, respectively, which will expire at various dates from 2022 through 2041. Such NOL carryforwards expire as follows:

		Sta	te and Local
	Federal NOL		NOL
2022 - 2026	\$ 118,277	\$	68,462
2027 - 2031	134,410		100,595
2032 - 2038	206,502		208,164
	\$ 459,189	\$	377,221

As of December 31, 2021, the Company has foreign net operating loss carryforwards of \$76.6 million, \$0.6 million of which were generated by Exela's Polish subsidiary, \$0.7 million were generated in Hungary and Serbia, \$2.3 million is generated in the Netherlands, \$1.0 million is generated in Finland, and will expire in 2024, 2026, 2027 and 2031 respectively. The remainder of the foreign net operating losses will be carried forward indefinitely.

The Company adopted the provision of accounting for uncertainty in income taxes in ASC Topic 740. ASC 740 clarifies the accounting for uncertain tax positions in the Company's financial statements and prescribes a recognition threshold and measurement attribute for financial statement disclosure of tax positions taken or expected to be taken on tax returns. The total amount of unrecognized tax benefits, exclusive of interest and penalties, is \$2.1 million, \$1.8 million and \$4.3 million at December 31, 2021, 2020 and 2019, respectively. Included in the balance of unrecognized tax benefits as of December 31, 2021, 2020 and 2019 are \$0.8 million, \$0.7 million and \$0.7 million, respectively, of tax benefits that, if recognized would benefit the effective tax rate. Total accrued interest and penalties recorded on the Consolidated Balance Sheet were \$2.4 million, \$2.1 million and \$2.1 million at December 31, 2021, 2020 and 2019, respectively. The total amount of interest and penalties recognized in the consolidated statement of operations during the years ended December 31, 2021, 2020 and 2019 was \$(0.3) million, \$(0.0) million and \$(0.2) million, respectively.

The following is a tabular reconciliation of the total amounts of unrecognized tax benefits:

	Year Ended December 31,			
	2021	2020	2019	
Unrecognized tax benefits—January 1	\$ 1,836	\$ 4,314	\$ 1,476	
Gross increases—tax positions in prior period	_	(21)	1,378	
Gross decreases—tax positions in prior period	(129)	(2,608)	(10)	
Gross increases—tax positions in current period	460	151	1,470	
Settlement	(90)	_	_	
Unrecognized tax benefits—December 31	\$ 2,077	\$ 1,836	\$ 4,314	

The Company files income tax returns in the U.S. and various state and foreign jurisdictions. The statute of limitations for U.S. purposes is open for tax years ending on or after December 31, 2016, However, NOLs generated in years prior to 2016 and utilized in future periods may be subject to examination by U.S. tax authorities. State

jurisdictions that remain subject to examination are not considered significant. The Company has significant foreign operations in India and EMEA. The Company may be subject to examination by the India tax authorities for tax periods ending on or after March 31, 2014.

At December 31, 2021, the Company maintains its prior indefinite reinvestment assertion on undistributed earnings related to certain foreign subsidiaries. Accordingly, no deferred taxes have been provided for withholding taxes or other taxes that would result upon repatriation of approximately \$132.9 million of undistributed earnings from these foreign subsidiaries as those earnings continue to be permanently reinvested. However, the Company does not indefinitely reinvest earnings in Canada, China, India, Mexico and Philippines. The Company recorded \$7.1 million and \$6.0 million of foreign withholding taxes on the undistributed earnings of these jurisdictions at December 31, 2021 and 2020, respectively. The Company recorded \$1.1 million of deferred expense, \$0.3 million of deferred benefit, and \$1.6 million of deferred expense in the consolidated statement of operations during the years ended December 31, 2021, 2020 and 2019, respectively. The foreign withholding taxes deferred expense recorded in the current year is attributable to the current year undistributed earnings.

13. Employee Benefit Plans

German Pension Plan

The Company's subsidiary in Germany provides pension benefits to certain retirees. Employees eligible for participation include all employees who started working for the Company or its predecessors prior to September 30, 1987 and have finished a qualifying period of at least 10 years. The Company accrues the cost of these benefits over the service lives of the covered employees based on an actuarial calculation. The Company uses a December 31 measurement date for this plan. The German pension plan is an unfunded plan and therefore has no plan assets. No new employees are registered under this plan and the participants who are already eligible to receive benefits under this plan are no longer employees of the Company.

U.K. Pension Plan

The Company's subsidiary in the United Kingdom provides pension benefits to certain retirees and eligible dependents. Employees eligible for participation included all full-time regular employees who were more than three years from retirement prior to October 2001. A retirement pension or a lump-sum payment may be paid dependent upon length of service at the mandatory retirement age. The Company accrues the cost of these benefits over the service lives of the covered employees based on an actuarial calculation. The Company uses a December 31 measurement date for this plan. No new employees are registered under this plan and the pension obligation for the existing participants of the plan is calculated based on actual salary of the participants as at the earlier of two dates, the participants leaving the Company or December 31, 2015.

The expected rate of return assumptions for plan assets relate solely to the UK plan and are based mainly on historical performance achieved over a long period of time (15 to 20 years) encompassing many business and economic cycles. The Company assumed a weighted average expected long-term rate on plan assets of 2.72%.

Norway Pension Plan

The Company's subsidiary in Norway provides pension benefits to eligible retirees and eligible dependents. Employees eligible for participation include all employees who were more than three years from retirement prior to March 2018. The Company accrues the cost of these benefits over the service lives of the covered employees based on an actuarial calculation. The Company uses a December 31 measurement date for this plan. No new employees are registered under this plan and the pension obligation for the existing participants of the plan is calculated based on actual salary of the participants as at the later of two dates, the participants leaving the Company or April 30, 2018.

Asterion Pension Plan

The Company acquired in 2018 through the Asterion Business Combination the obligation to provide pension benefits to eligible retirees and eligible dependents. Employees eligible for participation included all full-time regular employees who were more than three years from retirement prior to July 2003. A retirement pension or a lump-sum payment may be paid dependent upon length of service at the mandatory retirement age. The Company accrues the cost of these benefits over the service lives of the covered employees based on an actuarial calculation. The Company uses a December 31 measurement date for this plan. No new employees are registered under this plan and the pension obligation for the existing participants of the plan is calculated based on actual salary of the participants as at the earlier of two dates, the participants leaving the Company or April 10, 2018.

Funded Status

The change in benefit obligations, the change in the fair value of the plan assets and the funded status of the Company's pension plans (except for the German pension plan which is unfunded) and the amounts recognized in the Company's consolidated financial statements are as follows:

		Year ended	Dec		
	_	2021		2020	
Change in Benefit Obligation:					
Benefit obligation at beginning of period	\$	122,011	\$	100,961	
Service cost		68		69	
Interest cost		1,686		1,984	
Actuarial loss (gain)		(2,296)		18,861	
Plan amendments		(28)		(10)	
Plan curtailment		98		_	
Benefits paid		(2,497)		(4,745)	
Foreign-exchange rate changes		(1,570)		4,891	
Benefit obligation at end of year	\$	117,472	\$	122,011	
Change in Plan Assets:					
Fair value of plan assets at beginning of period	\$	87,215	\$	75,875	
Actual return on plan assets		2,950		10,755	
Employer contributions		3,189		2,052	
Plan participants' contributions		16		_	
Benefits paid		(2,393)		(4,651)	
Foreign-exchange rate changes		(1,005)		3,184	
Fair value of plan assets at end of year		89,972		87,215	
Funded status at end of year	\$	(27,500)	\$	(34,796)	
Net amount recognized in the Consolidated Balance Sheets:					
Pension liability, net (a)	\$	(28,383)	\$	(35,515)	
Amounts recognized in accumulated other comprehensive loss, net of tax consist of:					
Net actuarial loss		(10,946)		(17,064)	
Net amount recognized in accumulated other comprehensive loss, net of tax	\$	(10,946)	\$	(17,064)	
·	_				
Plans with underfunded or non-funded accumulated benefit obligation:					
Aggregate projected benefit obligation	\$	117,472	\$	122,010	
Aggregate accumulated benefit obligation	\$	117,472	\$		
Aggregate fair value of plan assets	\$	89,972	\$	87,215	

(a) Consolidated balance of \$28.4 million as of December 31, 2021 includes pension liabilities of \$23.0 million, \$2.5 million, \$2.1 million and less than \$0.1 million under U.K., Asterion, German and Norway pension plans, respectively, and minimum regulatory benefit for a Philippines legal entity of \$0.7 million. Consolidated balance of

\$35.5 million as of December 31, 2020 includes pension liabilities of \$29.7 million, \$2.7 million, \$2.4 million and less than \$0.1 million under U.K., Asterion, German and Norway pension plans, respectively, and minimum regulatory benefit for a Philippines legal entity of \$0.6 million.

Tax Effect on Accumulated Other Comprehensive Loss

As of December 31, 2021 and 2020, the Company recorded actuarial losses of \$10.9 million and \$17.1 million, respectively, which is net of a deferred tax benefit of \$2.0 million for each period.

Pension and Postretirement Expense

The components of the net periodic benefit cost are as follows:

	Year ended December 31,							
	2021			2020		2019		
Service cost	\$	68	\$	74	\$	80		
Interest cost		1,686		1,984		2,448		
Expected return on plan assets		(2,410)		(2,530)		(2,460)		
Amortization:								
Amortization of prior service cost		224		150		(169)		
Amortization of net loss		3,340		1,739		1,768		
Settlement loss				552		_		
Net periodic benefit cost	\$	2,908	\$	1,969	\$	1,667		

Valuation

The Company uses the corridor approach and projected unit credit method in the valuation of its defined benefit plans for the UK, Germany, and Norway respectively. The corridor approach defers all actuarial gains and losses resulting from variances between actual results and economic estimates or actuarial assumptions. For defined benefit pension plans, these unrecognized gains and losses are amortized when the net gains and losses exceed 10% of the greater of the market-related value of plan assets or the projected benefit obligation at the beginning of the year. The amount in excess of the corridor is amortized over 15 years. Similarly, the Company used the Projected Unit Credit Method for the German Plan, and evaluated the assumptions used to derive the related benefit obligations consisting primarily of financial and demographic assumptions including commencement of employment, biometric decrement tables, retirement age, staff turnover. The projected unit credit method determines the present value of the Company's defined benefit obligations and related service costs by taking into account each period of service as giving rise to an additional unit of benefit entitlement and measures each unit separately in building up the final obligation. Benefit is attributed to periods of service using the plan's benefit formula, unless an employee's service in later years will lead to a materially higher of benefit than in earlier years, in which case a straight-line basis is used.

The following tables set forth the principal actuarial assumptions used to determine benefit obligation and net periodic benefit costs:

	December 31,							
	2021	2020	2021	2020	2021	2020	2021	2020
	UK		Germ	any	Norw	ay	Asteri	ion
Weighted-average assumptions used to								
determine benefit obligations:								
Discount rate	1.80 %	1.40 %	1.00 %	0.75 %	1.90 %	1.70 %	1.13 %	0.79
Rate of compensation increase	N/A	N/A	N/A	N/A	2.75 %	2.25 %	N/A %	N/A
Weighted-average assumptions used to								
determine net periodic benefit cost:								
Discount rate	1.40 %	2.10 %	1.00 %	0.75 %	1.90 %	1.70 %	1.13 %	0.79
Expected asset return	2.72 %	3.47 %	N/A %	N/A %	3.10 %	2.70 %	1.13 %	0.79
Rate of compensation increase	N/A	N/A	N/A	N/A	2.75 %	2.25 %	N/A %	N/A

The Germany plan is an unfunded plan and therefore has no plan assets. The expected rate of return assumptions for plan assets are based mainly on historical performance achieved over a long period of time (10 to 20 years) encompassing many business and economic cycles. Adjustments, upward and downward, may be made to those historical returns to reflect future capital market expectations; these expectations are typically derived from expert advice from the investment community and surveys of peer company assumptions.

The Company assumed a weighted average expected long-term rate of return on plan assets for the overall scheme of 2.73%. The Company's long-term expected rate of return on cash is determined by reference to UK government 10 year bond yields at the balance sheet dates. The long-term expected return on bonds is determined by reference to corporate bond yields at the balance sheet date. The long-term expected rate of return on equities and diversified growth funds is based on the rate of return on UK long dated government bonds with an allowance for out-performance. The long-term expected rate of return on the liability driven investments holdings is determined by reference to UK government 20 year bond yields at the balance sheet date.

The discount rate assumption was developed considering the current yield on an investment grade non-gilt index with an adjustment to the yield to match the average duration of the index with the average duration of the plan's liabilities. The index utilized reflected the market's yield requirements for these types of investments.

The inflation rate assumption was developed considering the difference in yields between a long-term government stocks index and a long-term index-linked stocks index. This difference was modified to consider the depression of the yield on index-linked stocks due to the shortage of supply and high demand, the premium for inflation above the expectation built into the yield on fixed-interest stocks and the government's target rate for inflation (CPI) at 2.4%. The assumptions used are the best estimates chosen from a range of possible actuarial assumptions which, due to the time scale covered, may not necessarily be borne out in practice.

Plan Assets

The investment objective for the plan is to earn, over moving fifteen to twenty year periods, the long-term expected rate of return, net of investment fees and transaction costs, to satisfy the benefit obligations of the plan, while at the same time maintaining sufficient liquidity to pay benefit obligations and proper expenses, and meet any other cash needs, in the short-to medium-term.

The Company's investment policy related to the defined benefit plan is to continue to maintain investments in government gilts and highly rated bonds as a means to reduce the overall risk of assets held in the fund. No specific

targeted allocation percentages have been set by category, but are set at the direction and discretion of the plan trustees. The weighted average allocation of plan assets by asset category is as follows:

	December 31,				
	2021	2020	2019		
U.K. and other international equities	32.8 %	31.4 %	29.9 %		
U.K. government and corporate bonds	2.5	2.7	12.5		
Diversified growth fund	25.7	21.0	41.3		
Liability driven investments	34.6	40.6	16.3		
Multi-asset credit fund	4.4	4.3	_		
Total	100.0 %	100.0 %	100.0 %		

The following tables set forth, by category and within the fair value hierarchy, the fair value of the Company's pension assets at December 31, 2021 and 2020:

	December 31, 2021							
	T	otal	L	evel 1	Le	evel 2	Le	evel 3
Asset Category:								
Cash	\$	149	\$	149	\$	_	\$	_
Equity funds:								
U.K.	17	7,423		_	1	7,423		_
Other international	11	1,909		_	1	1,909		_
Fixed income securities:								
Corporate bonds / U.K. Gilts	2	2,292		_		2,292		_
Other investments:								
Diversified growth fund	23	3,122		_	2	3,122		_
Liability driven investments	31	1,158			3	1,158		_
Multi-asset credit fund	3	3,919		_		3,919		_
Total fair value	\$ 89	9,972	\$	149	\$ 8	9,823	\$	_
	-							
]	Decembe	r 31, 2	020		
	To	otal		Decembe evel 1		020 evel 2	Le	evel 3
Asset Category:	To		_L	evel 1				evel 3
Cash		430						evel 3
			_L	evel 1	Le			evel 3
Cash Equity funds: U.K.	\$		_L	evel 1	\$			evel 3
Cash Equity funds:	\$ 16	430	_L	evel 1	\$ \$	evel 2		evel 3
Cash Equity funds: U.K.	\$ 16	430	_L	evel 1	\$ \$	6,201		evel 3
Cash Equity funds: U.K. Other international	\$ 16	430	_L	evel 1	\$ 1	6,201		
Cash Equity funds: U.K. Other international Fixed income securities:	\$ 16	430 6,201 0,802	_L	evel 1	\$ 1	6,201 0,802		
Cash Equity funds: U.K. Other international Fixed income securities: Corporate bonds / U.K. Gilts	\$ 16 10	430 6,201 0,802	_L	evel 1	\$ 1 1	6,201 0,802		
Cash Equity funds: U.K. Other international Fixed income securities: Corporate bonds / U.K. Gilts Other investments:	\$ 16 10 2	430 6,201 0,802 2,353	_L	evel 1	\$ 1 1 1	6,201 0,802 2,353		
Cash Equity funds: U.K. Other international Fixed income securities: Corporate bonds / U.K. Gilts Other investments: Diversified growth fund	\$ 16 10 2 18 35	430 5,201 0,802 2,353 3,313	_L	evel 1	\$ 1 1 3	6,201 0,802 2,353 8,313		——————————————————————————————————————

The plan assets are categorized as follows, as applicable:

Level 1: Any asset for which a unit price is available and used without adjustment, cash balances, etc.

Level 2: Any asset for which the amount disclosed is based on market data, for example a fair value measurement based on a present value technique (where all calculation inputs are based on data).

Level 3: Other assets. For example, any asset value with a fair value adjustment made not based on available indices or data.

Employer Contributions

The Company's funding is based on governmental requirements and differs from those methods used to recognize pension expense. The Company made contributions of \$3.2 million and \$2.1 million to its pension plans during the years ended December 31, 2021 and 2020, respectively. The Company has fully funded the pension plans for 2021 based on current plan provisions. The Company expects to contribute \$2.6 million to the pension plans during 2022, based on current plan provisions.

Estimated Future Benefit Payments

The estimated future pension benefit payments expected to be paid to plan participants are as follows:

	Estimated Benefit Payments
Year ended December 31,	
2022	\$ 2,120
2023	2,069
2024	2,878
2025	2,959
2026	3,071
2027 - 2031	18,999
Total	\$ 32,096

14. Commitments and Contingencies

Litigation

The Company is, from time to time, involved in certain legal proceedings, inquiries, claims and disputes, which arise in the ordinary course of business. Although management cannot predict the outcomes of these matters, management does not believe these actions will have a material, adverse effect on the Company's consolidated balance sheets, consolidated statements of operations or consolidated statements of cash flows.

Appraisal Action

On September 21, 2017, former stockholders of SourceHOV Holdings, Inc. ("SourceHOV"), who owned 10,304 shares of SourceHOV common stock, filed a petition for appraisal pursuant to 8 Del. C. § 262 in the Delaware Court of Chancery (the "Court"), captioned Manichaean Capital, LLC, et al. v. SourceHOV Holdings, Inc., C.A. No. 2017 0673 JRS (the "Appraisal Action"). The Appraisal Action arose out of a preliminary transaction in connection with the acquisition of SourceHOV and Novitex Holdings, Inc., by Quinpario in July 2017 ("Novitex Business Combination"), and the petitioners sought, among other things, a determination of the fair value of their SourceHOV shares at the time of the Novitex Business Combination; an order that SourceHOV pay that value to the petitioners, together with interest at the statutory rate; and an award of costs, attorneys' fees, and other expenses. During the trial the parties and their experts offered competing valuations of the SourceHOV shares as of the date of the Novitex Business Combination. SourceHOV argued the value was no more than \$1,633.85 per share and the petitioners argued the value was at least \$5,079.28 per share. On January 30, 2020, the Court issued its post-trial Memorandum Opinion in the Appraisal Action, in which it found that the fair value of SourceHOV as of the date of the Novitex Business Combination was \$4,591 per share, and on March 26, 2020, the Court issued its final order awarding the petitioners \$57,698,426 inclusive of costs and interest. Per the Court's opinion, the legal rate of interest, compounded quarterly, accrues on the per share value from the July 2017 closing date of the Novitex Business Combination until the date of payment to petitioners.

On December 31 2021, we agreed to settle the Appraisal Action along with a separate case brought by the same plaintiffs for \$63.4 million. Accordingly, as of December 31, 2021, the Company accrued a liability of \$63.4 million for

these matters, all of which is expected to be paid during the first half of 2022 (\$40 million having already been paid as of March 16, 2022).

As a result of the Appraisal Action and following repayment of the Margin Loan (as defined below) by Ex-Sigma 2, 1,523,578 shares of our Common Stock issued to Ex-Sigma 2 (the "Ex-Sigma 2"), our largest shareholder following the Novitex Business Combination, were returned to the Company during the first quarter of 2020.

Adverse Arbitration Order

In April 2020, one of the Company's Nordic subsidiaries commenced an arbitration in Finland against a customer alleging breach of contract and other damages in connection with an outsourcing services agreement and transition services agreement executed in 2017. In September 2020, the customer submitted counterclaims against the Company in an aggregate amount in excess of €10.0 million. Following an expedited arbitration, in late November 2020, the arbitrator awarded the customer approximately \$13.0 million in the aggregate for the counterclaimed damages and costs. The Company filed an application to annul the award in late January 2021 with the relevant court asserting, among other bases, that the arbitrator violated due process and procedural rules by disallowing the Company's witness and expert testimony and maintaining the expedited format following the assertion of significant counterclaims which would ordinarily have required the application of normal rather than expedited rules. On May 28, 2021, the parties entered into a settlement agreement resolving this dispute for a total of \$8.8 million including the reimbursement of certain third party charges. The Company had accrued a liability balance of \$9.7 million for this matter as of the settlement date. Accordingly, on settlement the Company reversed the additional \$0.9 million accrued for the matter. As of December 31, 2021, there was a net outstanding balance of \$3.3 million for this matter included in Accrued liabilities on the Condensed Consolidated Balance Sheet.

Contract-Related Contingencies

The Company has certain contingent obligations that arise in the ordinary course of providing services to its customers. These contingencies are generally the result of contracts that require the Company to comply with certain performance measurements or the delivery of certain services to customers by a specified deadline. The Company believes the adjustments to the transaction price, if any, under these contract provisions will not result in a significant revenue reversal or have a material adverse effect on the Company's consolidated balance sheets, consolidated statements of operations or consolidated statements of cash flows.

15. Fair Value Measurement

Assets and Liabilities Measured at Fair Value

The carrying amount of assets and liabilities including cash and cash equivalents, accounts receivable, accounts payable and current portion of long-term debt approximated their fair value as of December 31, 2021 and 2020, due to the relative short maturity of these instruments. Management estimates the fair values of the secured term loan, secured 2023 notes and secured 2026 notes at approximately 80.0%, 79.0% and 77.0% respectively, of the respective principal balance outstanding as of December 31, 2021. The fair values of secured borrowings under the Company's securitization facility, BRCC facility and senior secured revolving credit facility are equal to the respective carrying values. Other debt represents the Company's outstanding loan balances associated with various hardware, software purchases, maintenance and leasehold improvements along with loans and receivables factoring arrangement entered into by subsidiaries of the Company and as such, the cost incurred would approximate fair value. Property and equipment, intangible assets, capital lease obligations, and goodwill are not required to be re-measured to fair value on a recurring basis. These assets are evaluated for impairment if certain triggering events occur. If such evaluation indicates that impairment exists, the respective asset is written down to its fair value.

The Company determined the fair value of its long-term debt using Level 2 inputs including the recent issue of the debt, the Company's credit rating, and the current risk-free rate. The Company's contingent liabilities related to prior acquisitions are re-measured each period and represent a Level 3 measurement as it is based on the settlement amount based on the settlement agreement terms less amount already paid.

The Company determined the fair value of the interest rate swap using Level 2 inputs. The Company used closing prices as provided by a third party institution. (Refer to Note 2 - Basis of Presentation and Summary of Significant Accounting Policies).

The following table provides the carrying amounts and estimated fair values of the Company's financial instruments as of December 31, 2021 and December 31, 2020:

	Carrying		Fair	Fair Value Measurements					i
As of December 31, 2021	Amount		Value		Level 1		Level 2		Level 3
Recurring assets and liabilities:									
Long-term debt	\$ 1,104,399	\$	895,615	\$		\$	895,615	\$	_
Nonrecurring assets and liabilities:									
Goodwill	358,323		358,323		_		_		358,323
	Carrying		Fair		Fair	·Val	lue Measuren	nents	<u> </u>
4 CD 1 21 2020			Value				~		T 12
As of December 31, 2020	Amount		Value		Level 1		Level 2		Level 3
Recurring assets and liabilities:	Amount	_	Value	_	Level 1	_	Level 2		Level 3
,	\$ 1,498,004	\$	Value 604,775	\$	Level 1	\$	604,775	\$	Level 3
Recurring assets and liabilities:		\$		\$	Level 1	\$		\$	Level 3
Recurring assets and liabilities: Long-term debt	\$ 1,498,004	\$	604,775	\$		\$	604,775	\$	
Recurring assets and liabilities: Long-term debt Interest rate swap liability	\$ 1,498,004 125	\$	604,775 125	\$		\$	604,775	\$	_

The following table reconciles the beginning and ending balances of net assets and liabilities classified as Level 3 for which a reconciliation is required:

	mber 31, 2021	Dec	ember 31, 2020
Balance as of Beginning of Period	\$ 300	\$	721
Earn-out Adjustment	_		279
Payments	 (300)		(700)
Balance as of End of Period	\$ 	\$	300

16. Stock-Based Compensation

At Closing, SourceHOV had 24,535 restricted stock units ("RSUs") outstanding under its 2013 Long Term Incentive Plan ("2013 Plan"). Simultaneous with the Closing, the 2013 Plan, as well as all vested and unvested RSUs under the 2013 Plan, were assumed by Ex-Sigma (the sole equityholder of Ex-Sigma 2), an entity formed by the former SourceHOV equity holders. In accordance with U.S. GAAP, the Company incurred compensation expenses related to the 9,880 unvested RSUs as of July 12, 2017 on a straight-line basis until fully vested, because the recipients of the RSUs were employees of the Company. All unvested RSUs under the 2013 Plan were vested by April 2019. As of December 31, 2021, there were no outstanding obligations under the 2013 Plan.

Exela 2018 Stock Incentive Plan

On January 17, 2018, Exela's 2018 Stock Incentive Plan (the "2018 Plan") became effective. The 2018 Plan provides for the grant of incentive and nonqualified stock options, restricted stock, restricted stock units, stock appreciation rights, performance awards, and other stock-based compensation to eligible participants. The Company was initially authorized to issue up to 2,774,588 shares of Common Stock under the 2018 Plan. On December 31, 2021, the shareholders of the Company approved our Amended and Restated 2018 Stock Incentive Plan increasing the number of shares of Common Stock reserved for issuance from an original 2,774,589 shares to 17,848,076.

Restricted Stock Unit Grants

Restricted stock unit awards generally vest ratably over a one to two year period. Restricted stock units are subject to forfeiture if employment terminates prior to vesting and are expensed ratably over the vesting period.

A summary of restricted stock unit activities under the 2018 Plan for the year ended December 31, 2021 is summarized in the following table:

	Number of Units	Weighted Average Grant Date Fair Value		Average Remaining Contractual Life (Years)	ggregate nsic Value
Outstanding Balance as of December 31, 2020	26,455	\$	3.78	0.91	\$ 50
Granted	1,466,084		1.78		
Forfeited	(80,001)		2.73		
Vested	(43,530)		2.30		
Outstanding Balance as of December 31, 2021	1,369,008	\$	1.75	0.11	\$ 2,393

Options

Under the 2018 Plan, stock options are granted at a price per share not less than 100% of the fair market value per share of the underlying stock at the grant date. The vesting period for each option award is established on the grant date, and the options generally expire 10 years from the grant date. Options granted under the 2018 Plan generally require no less than a two or four year ratable vesting period. Stock option activity for the year 2021 is summarized in the following table:

	Outstanding	Weigh Average Date Fair	Grant	Av	eighted verage cise Price	Average Remaining Vesting Period (Years)	Aggr Intrinsic	0
Outstanding Balance as of December 31, 2020	1,635,700	\$	5.67	\$	11.89	1.42	\$	_
Granted	_		_					
Exercised	_		_					
Forfeited	(190,401)		5.97					
Expired			_					
Outstanding Balance as of December 31, 2021 (1)	1,445,299	\$	5.63	\$	11.78	0.69	\$	

- (1) 569,880 of the outstanding options are exercisable as of December 31, 2021.
- (2) Exercise prices of all of the outstanding options as of December 31, 2021 were higher than the market price of the shares of the Company. Therefore, aggregate intrinsic value was zero.

As of December 31, 2021, there was approximately \$1.4 million of total unrecognized compensation expense related to non-vested restricted stock unit awards and stock option awards under the 2018 Plan, which will be recognized over the respective service period. Stock-based compensation expense is recorded within Selling, general, and administrative expenses. The Company incurred total compensation expense of \$2.7 million, \$2.8 million, and \$7.8 million related to restricted stock unit awards and stock option awards under the 2013 Plan and 2018 Plan awards for the years ended December 31, 2021, 2020, and 2019, respectively.

Market Performance Units

On September 14, 2021, the Company granted its Executive Chairman performance units with a market performance condition, which are notional units representing the right to receive one share of Common Stock (or the cash value of one share of Common Stock). Until such time that the Company obtained the approval of the stockholders of the Company regarding an increase to the number of shares authorized for issuance under its 2018 Plan in accordance with Nasdaq Listing Rule 5635(a), these performance units would be settled in cash, and following such shareholder approval, at the election of the compensation committee of the Company, might be settled in cash or in shares of

Common Stock. The performance units provide that until an increase to the share reserve is approved, such performance units are subject to the terms and conditions of the 2018 Plan as though granted thereunder, but not be considered an award that is outstanding under the plan, and following such time that the plan amendment is approved, constitute an award under the 2018 Plan.

Fifty percent of the performance units covered by the award will vest if, at any time during the period commencing September 14, 2021 and ending June 30, 2024, the volume weighted average of the reported closing price of the Company's Common Stock is \$10 per share or greater on (x) 60 consecutive trading days or (y) 90 non-consecutive trading days in any 180 day period (the "Tranche 1"). In addition, the remaining 50% of the performance units will vest if, at any time during the period commencing September 14, 2021 and ending June 30, 2025. the volume weighted average of the reported closing prices of the Company's Common Stock is \$20 per share or greater on (x) 60 consecutive trading days or (y) 90 non-consecutive trading days in any 180 day period (the "Tranche 2"). Any Tranche 1 and Tranche 2 units that are not earned by June 30, 2024 and June 30, 2025 (the "Expiration date"), respectively, will be forfeited for no consideration and will no longer be eligible to vest. In addition, if a change in control occurs prior to the applicable expiration date, if the performance units are assumed by the acquirer, the units will remain outstanding and eligible to vest based solely on his continued service to the Company. If in connection with such change in control the performance units are not assumed by an acquirer, a number of performance units will vest based on the per share price paid in the transaction, with 0% vesting if the per share price is equal to or less than \$2.00 per share, and 100% of the Tranche 1 vesting if the per share price is equal to or greater than \$10 and 100% of the Tranche 2 vesting if the per share price is equal to or greater than \$20, and a number of Tranche 1 and Tranche 2 vesting determined based on a straight line interpolation if the share price is between \$2.00 and \$10.00 or \$20.00, respectively. In addition, if there is a change in control that is principally negotiated and approved by, and recommended to the Company's shareholders by, a special committee of independent directors which committee does not include the Executive Chairman, and neither he nor any of his affiliates is directly or indirectly an equity holder of the acquiring Company, and the Tranche 1 are not assumed by an acquirer in connection with such transaction, all of his then unvested Tranche 1 will vest, and the Tranche 2 would be eligible for the pro rata vesting described above. The Executive Chairman will remain eligible to earn his performance units so long as he remains employed with the Company as Executive Chairman through December 31, 2023 and following such date he remains engaged with the Company in any capacity, including as a non-employee director.

On December 31, 2021, the Company obtained the approval of the stockholders of the Company for the 2018 Plan amendment regarding an increase to the number of shares authorized for issuance under its 2018 Plan. After approval of the amended and restated 2018 Plan, the performance units are an award that is outstanding under the amended and restated 2018 Plan. Therefore, the performance units may be settled in cash or in shares of Common Stock of the Company at the election of the compensation committee of the Company.

The fair value of the awards was determined to be \$1.48 and \$1.51 for Tranche 1 and Tranche 2, respectively, on the grant date by application of the Monte Carlo simulation model. Until December 31, 2021, the performance units were cash-settled awards and therefore accounted for as a liability classified award. On December 31, 2021, upon the approval of the amended and restated 2018 Plan, the performance units may be settled in cash or in shares of Common Stock of the Company at the election of the compensation committee of the Company, therefore the award was reclassified to equity. On December 31, 2021, the modification date fair value of the awards was determined to be \$0.44 and \$0.47 for Tranche 1 and Tranche 2, respectively, by application of the Monte Carlo simulation model.

The following table summarizes the activity for the market performance restricted stock units for the year ended December 31, 2021:

	Number of Units	 Weighted Average Fair Value	Weighted Average Period Over Which Expected to be Recognized			
Outstanding Balance as of December 31, 2020	_	\$ _	_			
Granted	8,500,000	1.50				
Forfeited	_	_				
Vested	_	_				
Outstanding Balance as of December 31, 2021	8,500,000	\$ 0.46	2.98			

As of December 31, 2021, there was approximately \$2.7 million of total unrecognized compensation expense related to non-vested performance unit awards, which will be recognized over the remaining requisite service period. We recognized \$1.2 million compensation expense associated with the performance unit award for the year ended December 31, 2021.

17. Stockholders' Equity

The following description summarizes the material terms and provisions of the securities that the Company has authorized.

Common Stock

The Company is authorized to issue 1,600,000,000 shares of Common Stock. Except as otherwise required by law or as otherwise provided in any certificate of designation for any series of preferred stock or as provided for in the Director Nomination Agreements, the holders of our Common Stock possess all voting power for the election of our board of directors and all other matters requiring stockholder action and will at all times vote together as one class on all matters submitted to a vote of Exela stockholders. Holders of our Common Stock are entitled to one vote per share on matters to be voted on by stockholders. Holders of our Common Stock will be entitled to receive such dividends and other distributions, if any, as may be declared from time to time by the board of directors in its discretion out of funds legally available therefor and shall share equally on a per share basis in such dividends and distributions. The holders of the Common Stock have no conversion, preemptive or other subscription rights and there are no sinking fund or redemption provisions applicable to the Common Stock. During fiscal 2021, 511,939 shares of Series A Preferred Stock were converted into 223,977 shares of Common Stock. As of December 31, 2021 and December 31, 2020, there were 265,194,961 and 49,242,225 shares outstanding, respectively.

Reverse Stock Split

On January 25, 2021, we effected a one-for-three reverse split (the "Reverse Stock Split") of our issued and outstanding shares of Common Stock. As a result of the Reverse Split every three (3) shares of Common Stock issued and outstanding were automatically combined into one (1) share of issued and outstanding Common Stock, without any change in the par value per share. All information related to Common Stock, stock options, restricted stock units, warrants and earnings per share have been retroactively adjusted to give effect to the Reverse Stock Split for all periods presented. Giving effect to the Reverse Split the Company's issued and outstanding stock decreased from 147,511,430 to 49,242,225 as of December 31, 2020.

Common Stock At-The-Market Sales Program

On May 27, 2021, the Company entered into an At Market Issuance Sales Agreement ("First ATM Agreement") with B. Riley Securities, Inc. ("B. Riley") and Cantor Fitzgerald & Co. ("Cantor"), as distribution agents under which the Company may offer and sell shares of the Company's Common Stock from time to time through the Distribution Agents, acting as sales agent or principal. On September 30, 2021, the Company entered into a second At

Market Issuance Sales Agreement with B. Riley, BNP Paribas Securities Corp., Cantor, Mizuho Securities USA LLC and Needham & Company, LLC, as distribution agents (together with the First ATM Agreement, the "ATM Agreement").

Sales of the shares of Common Stock under the ATM Agreement, will be in "at the market offerings" as defined in Rule 415 under the Securities Act, including, without limitation, sales made directly on or through the Nasdaq or on any other existing trading market for the Common Stock, as applicable, or to or through a market maker or any other method permitted by law, including, without limitation, negotiated transactions and block trades. Shares of Common Stock sold under the ATM Agreement are offered pursuant to the Company's Registration Statement on Form S-3 (File No. 333-255707), filed with the SEC on May 3, 2021, and declared effective on May 12, 2021 (the "2021 Registration Statement"), and the prospectus dated May 12, 2021 included in the 2021 Registration Statement and the related prospectus supplements for sales of shares of Common Stock as follows:

			Weighted		
	ъ	Number of	Average Price	Gross	Net
Supplement	Period	Shares Sold	Per Share	Proceeds	Proceeds
Prospectus supplement dated May 27, 2021 with an aggregate offering price of up to \$100 million ("Common ATM Program—1")	May 28, 2021 and through July 1, 2021	49,423,706	\$2.008	\$99.3 million	\$95.7 million
Prospectus supplement dated June 30, 2021 with an aggregate offering price of up to \$150 million ("Common ATM Program-2")	June 30, 2021 and through September 2, 2021	57,580,463	\$2.603	\$149.9 million	\$144.4 million
Prospectus supplement dated September 30, 2021 with an aggregate offering price of up to \$250.0 million ("Common ATM Program-3")	October 6, 2021 through December 31, 2021	98,594,447	\$1.327	\$130.8 million	\$126.4 million

Preferred Stock

The Company is authorized to issue 20,000,000 shares of preferred stock with such designations, voting and other rights and preferences as may be determined from time to time by the board of directors. At December 31, 2021 and December 31, 2020, the Company had 2,778,111 shares and 3,290,050 shares of Series A Preferred Stock outstanding, respectively. The par value of the Series A Preferred Stock is \$0.0001 per share. Each share of Series A Preferred Stock is convertible at the holder's option, at any time into the number of shares of Common Stock determined as of the date of conversion using a certain conversion formula that takes into account the amount of Liquidation Preference per share as adjusted for accrued but unpaid dividends, as described below. As of December 31, 2021, after taking into account the effect of the Reverse Stock Split, each outstanding shares of Series A Preferred Stock was convertible into 0.4713 shares of Common Stock using this conversion formula. Accordingly, as of December 31, 2021, 1,309,187 shares of Common Stock were issuable upon conversion of the remaining 2,778,111 shares of Series A Preferred Stock.

Holders of the Series A Preferred Stock are entitled to receive cumulative dividends at a rate per annum of 10% of the dollar amount of per share liquidation preference (plus accumulated but unpaid dividends, the "Liquidation Preference") per share of Series A Preferred Stock, paid or accrued quarterly in arrears. From the issue date through December 31, 2021 the amount of all accrued but unpaid dividends on the Series A Preferred Stock have been added to the Liquidation Preference. The Company shall add the amount of all accrued but unpaid dividends on each quarterly dividend payment date to the Liquidation Preference, except to the extent the Company elects to make all or any portion of such payment in cash on or prior to the applicable dividend payment date, in which case, the amount of the accrued but unpaid dividends that is added to the Liquidation Preference shall be reduced on a dollar-for-dollar basis by the amount of any such cash payment. The Company is not required to make any payment or allowance for unpaid dividends, whether or not in arrears, on converted shares of Series A Preferred Stock or for dividends on the shares of Common Stock issued upon conversion of such shares. The dividend accumulation for the years ended December 31, 2021 and 2020 was \$1.6 million and \$1.3 million, respectively as reflected on the Consolidated Statement of Operations.

As of December 31, 2021, the total accumulated but unpaid dividends on the Series A Preferred Stock since inception on July 12, 2017 was \$12.3 million. The per share average of cumulative preferred dividends is \$4.4.

In addition, holders of the Series A Preferred Stock will participate in any dividend or distribution of cash or other property paid in respect of the Common Stock pro rata with the holders of the Common Stock (other than certain dividends or distributions that trigger an adjustment to the conversion rate, as described in the Certificate of Designations), as if all shares of Series A Preferred Stock had been converted into Common Stock immediately prior to the date on which such holders of the Common Stock became entitled to such dividend or distribution.

Treasury Stock

On November 8, 2017, the Company's board of directors authorized a share buyback program (the "Share Buyback Program"), pursuant to which the Company was permitted to purchase up to 1,666,667 shares of Common Stock. The Share Buyback Program has expired. As of December 31, 2021, 929,049 shares had been repurchased under the Share Buyback Program and they are held in treasury stock. The Company records treasury stock using the cost method.

During the first quarter of 2020, 1,523,578 shares of Common Stock were returned to the Company by Ex-Sigma 2 in connection with the Appraisal Action. These shares are also included in treasury stock.

Warrants

At December 31, 2021, there were warrants outstanding to purchase 15,565,152 shares of our Common Stock, consisting of 35,000,000 warrants to purchase one-sixth of one share outstanding from our 2015 IPO and 9,731,819 warrants to purchase one share from the private placement that was completed in March 2021.

IPO Warrants

As part of its IPO, Quinpario had issued 35,000,000 units comprising one share of Common Stock and one warrant of which 34,986,302 have been separated from the original unit and 13,698 warrants remain an unseparated part of the originally issued units (the Common Stock included in these originally issued units (adjusted to reflect the Reverse Split) have been accounted for in the number of shares of Common Stock outstanding referred to above). The warrants traded on the OTC Pink under the symbol "XELAW" as of December 31, 2021.

Each IPO warrant entitles the holder to purchase one-sixth of one share of Common Stock at a price of \$5.75 per one-sixth share (\$34.50 per whole share). IPO Warrants may be exercised only for a whole number of shares of Common Stock. No fractional shares will be issued upon exercise of the warrants. Each IPO warrant is currently exercisable and will expire July 12, 2022 (five years after the completion of the Novitex Business Combination), or earlier upon redemption.

The Company may call the IPO warrants for redemption at a price of \$0.01 per warrant upon a minimum of 30 days' prior written notice of redemption, if, and only if, the last sales price of the shares of Common Stock equals or exceeds \$72.00 per share for any 20 trading days within a 30 trading day period (the "30-day trading period") ending three business days before the Company sends the notice of redemption, and if, and only if, there is a current registration statement in effect with respect to the shares of Common Stock underlying such warrants commencing five business days prior to the 30-day trading period and continuing each day thereafter until the date of redemption.

Private Placement of Unregistered Shares and Warrants

On March 15, 2021, the Company, entered into a securities purchase agreement with certain accredited institutional investors pursuant to which the Company issued and sold to ten accredited institutional investors in a private placement an aggregate of 9,731,819 unregistered shares of the Company's Common Stock at a price of \$2.75 per share and an equal number of warrants, generating gross proceeds to the Company of \$26.8 million. Cantor Fitzgerald acted as underwriter in connection with such sale of unregistered securities and received a placement fee of 5.5% of gross

proceeds in connection with such service. In selling the shares without registration, the Company relied on exemptions from registration available under Section 4(a)(2) of the Securities Act of 1933 and Rule 506 promulgated thereunder. The shares of Common Stock sold together with these warrants are included in the Company's calculation of total shares outstanding. The Company filed a registration statement on Form S-3 on May 3, 2021 that registered these shares and the shares underlying these private placement warrants.

Each private placement warrant entitles the holder to purchase one share of Common Stock, at an exercise price of \$4.00 per share and will expire on September 19, 2026. The private placement warrants are not traded as of December 31, 2021 and are not subject to redemption by the Company.

18. Related-Party Transactions

Relationship with HandsOn Global Management

The Company incurred reimbursable travel expenses to HOVS LLC and HandsOn Fund 4 I, LLC (collectively, together with certain affiliated entities controlled by HandsOn Global Management LLC, "HGM") of less than \$0.1 million, \$0.1 million and \$0.6 million for the years ended December 31, 2021, 2020 and 2019, respectively. As of December 31, 2021, HGM beneficially owned approximately 9.2% of the Company's Common Stock, including shares controlled pursuant to voting agreements (as described below) and shares issuable upon conversion of Series A Preferred Stock. Certain members of our Board of Directors, including our Executive Chairman, are also affiliated with HGM.

Pursuant to a master agreement dated January 1, 2015 between Rule 14, LLC and a subsidiary of the Company, the Company incurs marketing fees to Rule 14, LLC, a portfolio company of HGM. Similarly, the Company is party to ten master agreements with entities affiliated with HGM's managed funds, each of which were entered into during 2015 and 2016. Each master agreement provides the Company with use of certain technology and includes a reseller arrangement pursuant to which the Company is entitled to sell these services to third parties. Any revenue earned by the Company in such third-party sale is shared 75%/25% with each of HGM's venture affiliates in favor of the Company. The brands are Zuma, Athena, Peri, BancMate, Spring, Jet, Teletype and CourtQ. The Company has the license to use and resell such brands, as described in the applicable master service agreements. The Company incurred fees relating to these agreements of \$5.7 million, \$1.9 million, and \$1.0 million for the years ended December 31, 2021, 2020 and 2019, respectively.

Certain operating companies lease their operating facilities from HOV RE, LLC and HOV Services Limited, which are affiliates under common control with HGM. The rental expense for these operating leases was \$0.2 million, \$0.2 million, and \$0.4 million for the years ended December 31, 2021, 2020, and 2019, respectively. In addition, HOV Services, Ltd. provides the Company data capture and technology services. The expense recognized for these services was approximately \$1.3 million, \$1.4 million, and \$1.5 million for the years ended December 31, 2021, 2020, and 2019, respectively. These expenses are included in cost of revenue in the consolidated statements of operations.

Certain premium payments, secondary offering fees and legal expenses were reimbursed to Ex-Sigma 2 pursuant to the terms of the Consent, Waiver and Amendment dated June 15, 2017, by and among the Company, Quinpario Merger Sub I, Inc., Quinpario Merger Sub II, Inc., SourceHOV, Novitex, Novitex Parent, L.P., Ex Sigma LLC, HOVS LLC and HandsOn Fund 4 I, LLC, amending the Novitex Business Combination agreement (the "Consent, Waiver and Amendment"). These expenses are included in related party expense in the consolidated statements of operations. The Company recorded related party expenses of \$1.7 million during the year ended December 31, 2019 related to the Company's obligation to reimburse Ex-Sigma 2 for premium payments on the \$55.8 million margin loan obtained by Ex-Sigma 2 to purchase additional common and preferred shares from the Company to help meet the minimum cash requirements needed to close the Novitex Business Combination (the "Margin Loan"). The Company recorded related party expenses of \$2.1 million for the year ended December 31, 2019 for reimbursable expenses related to secondary offerings of shares by Ex-Sigma 2, the proceeds of which were used to repay the Margin Loan. The reimbursement payments were made in the second half of 2019. The Company recorded related party expenses of \$0.3 million and \$0.6 million for the years ended December 31, 2020 and 2019, respectively, for reimbursable legal expenses of Ex-Sigma 2.

The Company made payments totaling \$5.6 million to Ex-Sigma 2 during the fourth quarter of 2019. Separately, the Company determined it was obligated to reimburse premium payments of \$6.9 million made by Ex-Sigma 2 on the Margin Loan under the terms of the Consent, Waiver and Amendment. Pursuant to a written settlement agreement entered into in June 2020, Ex-Sigma, SourceHOV and the Company agreed that the \$5.6 million of payments made during the fourth quarter of 2019 would be accepted to fully discharge the Company's obligation to reimburse Ex-Sigma 2 for the \$6.9 million of premium payments. The Company recorded the difference of \$1.3 million between the obligation amount and the settlement amount as an increase to additional paid in capital in the consolidated statements of stockholders' deficit for the year ended December 31, 2020.

In addition, in October 2019, the Company awarded \$6.3 million in bonuses to certain employees who were also indirect equity holders of Ex-Sigma 2 through their holdings of Ex-Sigma that had been issued upon the vesting of RSUs granted under the 2013 Plan. Ex-Sigma 2 pledged all of its capital stock in the Company as collateral for the Margin Loan. The Company remitted the net amount of \$4.6 million (after withholding payroll taxes of \$1.7 million) toward the outstanding balance on the Margin Loan in order to benefit such employees. The bonus amount remitted by the Company was originally determined by Ex-Sigma management based on such employees' over-all equity ownership of Ex-Sigma. Following payment in full of the Margin Loan, during the first quarter of 2020, Ex-Sigma 2 distributed the shares of the Company's capital stock held by it to its sole equity holder, Ex-Sigma, who distributed the shares to its equity holders, including the bonus recipients. Many recipients of these shares have entered into voting agreements in respect of those shares with HGM. These bonus payments were not processed or approved according to the Company's internal control policies. In May 2020, each employee that received the bonus countersigned an authorization letter confirming their authorization for the Company to remit the amount of their net bonus to pay a portion of the Margin Loan. The Company recorded the \$6.3 million bonus payments as compensation expense in selling, general and administrative expenses in the accompanying statements of operations for the year ended December 31, 2019.

Consulting Agreement

The Company receives services from Oakana Holdings, Inc. The Company and Oakana Holdings, Inc. are related through a family relationship between certain shareholders and the president of Oakana Holdings, Inc. The expense recognized for these services was approximately \$0.2 million, \$0.2 million and \$0.2 million for the years ended December 31, 2021, 2020 and 2019, respectively.

Subscription Agreements

During November 2021 and December 2021, the Company entered into separate subscription agreements with five of its directors. Pursuant to these subscription agreements, the Company issued and sold 62,500, 158,730, 63,492, 79,365 and 39,682 shares of Common Stock of the Company to Sharon Chadha, Par Chadha, Martin Akins, J. Coley Clark and John Rexford, respectively, for a purchase price of \$0.1 million, \$0.2 million, less than \$0.1 million, \$0.1 million, respectively.

Relationship with Apollo Global Management, LLC

The Company provided services to and received services from certain Apollo Global Management, LLC ("Apollo") affiliated companies. Funds managed by Apollo held the second largest position in our Common Stock following the Novitex Business Combination and had the right to designate two of the Company's directors pursuant to a director nomination agreement. Apollo has announced that its affiliated funds ceased being shareholders on March 11, 2020. The Company excluded disclosure of transactions related to Apollo after March 31, 2020 as the related party relationship with Apollo ceased during the first quarter of 2020.

On November 18, 2014, one of the Company's subsidiaries entered into a master services agreement with an indirect wholly owned subsidiary of Apollo. Pursuant to this master services agreement, the Company provided printer supplies and maintenance services, including toner maintenance, training, quarterly business review and printer procurement. The Company recognized revenue of \$0.1 million and \$0.6 million under this agreement for the years ended December 31, 2020 and 2019, respectively, in its consolidated statements of operations.

In April 2016, one of the Company's subsidiaries entered into a master services agreement with Presidio Networked Solutions Group, LLC ("Presidio Group"), a wholly owned subsidiary of Presidio, Inc., a portion of which is owned by affiliates of Apollo. Pursuant to this master services agreement, Presidio Group provided the Company with employees, subcontractors, and/or goods and services. For the years ended December 31, 2020 and 2019 there were related party expenses of \$0.2 million and \$1.0 million, respectively, for this service.

On January 18, 2017, one of the Company's subsidiaries entered into a master purchase and professional services agreement with Caesars Enterprise Services, LLC ("Caesars"). Caesars is controlled by investment funds affiliated with Apollo. Pursuant to this master purchase and professional services agreement, the Company provided managed print services to Caesars, including general equipment operation, supply management, support services and technical support. The Company recognized revenue of \$0.9 million and \$4.4 million for years ended December 31, 2020 and 2019.

On May 5, 2017, one of the Company's subsidiaries entered into a master services agreement with ADT LLC. ADT LLC is controlled by investment funds affiliated with Apollo. Pursuant to this master services agreement, the Company provided ADT LLC with mailroom and onsite mail delivery services at an ADT LLC office location and managed print services, including supply management, equipment maintenance and technical support services. The Company recognized revenue of \$0.3 million and \$1.2 million in our consolidated statements of operations from ADT LLC under this master services agreement for the years ended December 31, 2020 and 2019.

On July 20, 2017, one of the Company's subsidiaries entered into a master services agreement with Diamond Resorts Centralized Services Company. Diamond Resorts Centralized Services Company is controlled by investment funds affiliated with Apollo. Pursuant to this master services agreement, the Company provided commercial print and promotional product procurement services to Diamond Resorts Centralized Services Company, including sourcing, inventory management and fulfillment services. The Company recognized revenue of \$0.9 million and \$5.4 million for the year ended December 31, 2020 and 2019 and cost of revenue of less than \$0.1 million for each of the years ended December 31, 2020 and 2019 from Diamond Resorts Centralized Services Company under this master services agreement.

Payable and Receivable/Prepayment Balances with Affiliates

Payable and receivable/prepayment balances with affiliates as of December 31, 2021 and December 31, 2020 are as follows below:

	December 31, 2021				December 31, 2020			
	Receivables and Prepaid				eivables and epaid			
	Ex	penses	Payables	Ex	penses	Payables		
HOV Services, Ltd	\$	708	\$ —	\$	711	\$	_	
Rule 14		_	1,483		_		44	
HGM		7	_		—		52	
Oakana			1				1	
	\$	715	\$ 1,484	\$	711	\$	97	

19. Segment and Geographic Area Information

The Company's operating segments are significant strategic business units that align its products and services with how it manages its business, approaches the markets and interacts with its clients. The Company is organized into three segments: ITPS, HS, and LLPS.

ITPS: The ITPS segment provides a wide range of solutions and services designed to aid businesses in information capture, processing, decisioning and distribution to customers primarily in the financial services, commercial, public sector and legal industries.

HS: The HS segment operates and maintains a consulting and outsourcing business specializing in both the healthcare provider and payer markets.

LLPS: The LLPS segment provides a broad and active array of legal services in connection with class action, bankruptcy labor, claims adjudication and employment and other legal matters.

The chief operating decision maker reviews segment profit to evaluate operating segment performance and determine how to allocate resources to operating segments. "Segment profit" is defined as revenue less cost of revenue (exclusive of depreciation and amortization). The Company does not allocate Selling, general, and administrative expenses, depreciation and amortization, interest expense and sundry, net. The Company manages assets on a total company basis, not by operating segment, and therefore asset information and capital expenditures by operating segments are not presented. A reconciliation of segment profit to net loss before income taxes is presented below.

	Year ended December 31, 2021							
	ITPS		HS			LLPS		Total
Revenue	\$	874,126	\$	217,839	\$	74,641	\$	1,166,606
Cost of revenue (exclusive of depreciation and								
amortization)		672,191		163,445		53,459		889,095
Segment profit		201,935		54,394		21,182		277,511
Selling, general and administrative expenses								
(exclusive of depreciation and amortization)								169,781
Depreciation and amortization								77,150
Related party expense								9,191
Interest expense, net								168,048
Debt modification and extinguishment costs (gain),								
net								(16,689)
Sundry expense, net								363
Other expense, net								401
Net loss before income taxes							\$	(130,734)

	Year ended December 31, 2020							
	ITPS			HS		LLPS		Total
Revenue	\$	1,005,043	\$	219,047	\$	68,472	\$	1,292,562
Cost of revenue (exclusive of depreciation and								
amortization)		815,013		159,917		48,614		1,023,544
Segment profit		190,030		59,130		19,858		269,018
Selling, general and administrative expenses								
(exclusive of depreciation and amortization)								186,104
Depreciation and amortization								93,953
Related party expense								5,381
Interest expense, net								173,878
Debt modification and extinguishment costs (gain),								
net								9,589
Sundry income, net								(153)
Other income, net								(34,788)
Net loss before income taxes							\$	(164,946)

	Year ended December 31, 2019							
	ITPS		HS		LLPS			Total
Revenue	\$	1,234,284	\$	256,721	\$	71,332	\$	1,562,337
Cost of revenue (exclusive of depreciation and								
amortization)		1,001,655		180,045		43,035		1,224,735
Segment profit		232,629		76,676		28,297		337,602
Selling, general and administrative expenses								
(exclusive of depreciation and amortization)								198,864
Depreciation and amortization								100,903
Impairment of goodwill and other intangible assets								349,557
Related party expense								9,501
Interest expense, net								163,449
Debt modification and extinguishment costs (gain),								
net								1,404
Sundry expense, net								969
Other expense, net								14,429
Net loss before income taxes							\$	(501,474)

The following table presents revenues by principal geographic area where the Company's customers are located for the years ended December 31, 2021, 2020, and 2019.

	Y	Years ended December 31,					
	2021	2021 2020					
United States	\$ 941,98	\$ 1,057,006	\$ 1,286,678				
EMEA	205,772	2 213,418	248,466				
Other	18,84	22,138	27,193				
Total Consolidated Revenue	\$ 1,166,60	\$ 1,292,562	\$ 1,562,337				

20. Selected Quarterly Financial Results (Unaudited)

The following tables show a summary of the Company's quarterly financial information for each of the four quarters of 2021 and 2020 (dollars in thousands, except per share data):

	Q1 2021		Q2 2021		Q3 2021		Q4 2021	
Revenue:								
ITPS	\$	231,875	\$	217,260	\$	208,304	\$	216,687
HS		51,093		56,204		53,995		56,547
LLPS		17,088		19,545		16,930		21,078
Total Revenue		300,056		293,009		279,229		294,312
Cost of revenue:								
ITPS		185,502		156,669		157,721		172,299
HS		35,818		38,973		41,945		46,709
LLPS		11,267		13,438		12,065		16,689
Cost of revenue (exclusive of depreciation and								
amortization)		232,587		209,080		211,731		235,697
Selling, general and administrative expenses (exclusive								
of depreciation and amortization)		41,885		36,390		43,244		48,262
Depreciation and amortization		19,599		19,420		19,094		19,037
Related party expense		1,707		2,748		2,744		1,992
Operating income (loss)		4,278		25,371		2,416		(10,676)
Other expense (income), net:								
Interest expense, net		43,131		42,867		41,757		40,293
Debt modification and extinguishment costs (gain)						(28,070)		11,381
Sundry expense (income), net		213		(787)		136		801
Other expense (income), net		152		651		366		(768)
Net loss before income taxes		(39,218)		(17,360)		(11,773)		(62,383)
Income tax (expense) benefit		18		(2,007)		(1,441)		(8,226)
Net loss	_	(39,200)		(19,367)		(13,214)	_	(70,609)
Cumulative dividends for Series A Preferred Stock		896		(798)		(822)		(852)
Net loss attributable to common stockholders	\$	(38,304)	\$	(20,165)	\$	(14,036)	\$	(71,461)
Weighted average outstanding common shares (Refer					-			
to Net Loss per Share discussion in Note 2)	50	0,646,482	6	1,474,020	1.	50,655,012	20	07,150,475
Earnings per share:								
Basic and diluted	\$	(0.76)	\$	(0.33)	\$	(0.09)	\$	(0.34)

	Q1 2020			Q2 2020 Q		Q3 2020		Q4 2020
Revenue:								
ITPS	\$	284,112	\$	243,029	\$	234,365	\$	243,537
HS		64,049		49,166		54,209		51,623
LLPS		17,290		15,527		16,706		18,949
Total Revenue		365,451		307,722		305,280		314,109
Cost of revenue:								
ITPS		235,120		195,835		183,671		200,387
HS		44,931		36,148		39,444		39,394
LLPS		12,488		9,805		11,107		15,214
Cost of revenue (exclusive of depreciation and								
amortization)		292,539		241,788		234,222		254,995
Selling, general and administrative expenses (exclusive								
of depreciation and amortization)		50,374		47,014		42,837		45,879
Depreciation and amortization		23,185		22,847		22,095		25,826
Related party expense		1,551		1,146		1,360		1,324
Operating income (loss)		(2,198)		(5,073)		4,766		(13,915)
Other expense (income), net:								
Interest expense, net		41,588		44,440		43,612		44,238
Debt modification and extinguishment costs (gain)								9,589
Sundry expense (income), net		1,082		(899)		(434)		98
Other expense, net		(34,657)		(584)		(10,414)		10,867
Net loss before income taxes		(10,211)		(48,030)		(27,998)		(78,707)
Income tax (expense) benefit		(2,459)		(661)		(320)		(10,144)
Net loss		(12,670)		(48,691)		(28,318)		(88,851)
Cumulative dividends for Series A Preferred Stock		1,440		(858)		(976)		(915)
Net loss attributable to common stockholders	\$	(11,230)	\$	(49,549)	\$	(29,294)	\$	(89,766)
Weighted average outstanding common shares (Refer		-						
to Net Loss per Share discussion in Note 2)	49	9,065,055	4	9,169,556	4	19,170,477	4	9,172,037
Earnings per share:		, ,		, ,				, , ,
Basic and diluted	\$	(0.23)	\$	(1.01)	\$	(0.60)	\$	(1.82)

21. Subsequent Events

Common Stock At-The-Market Sales Program

During January 1, 2022 through March 15, 2022, we issued an aggregate of 131,798,802 shares of Common Stock under the Common ATM Program–3 at a weighted average price of \$0.554 per share, generating gross proceeds of \$73.0 million and net proceeds of \$70.3 million, after offering expenses.

A portion of the proceeds from the ATM Program-3 will be used to satisfy the cash payment under the terms of the Revolver Exchange Agreement as discussed below.

Issuance of 2026 Notes

During January 1, 2022 through March 15, 2022, we sold \$81,500,000 in aggregate of principal amount of the 2026 Notes generating net proceeds of \$49.8 million.

A portion of the proceeds from the Issuance of the 2026 Notes will be used to satisfy the cash payment under the terms of the Revolver Exchange Agreement as discussed below.

Repayments on BRCC Facility

During January 2022, we repaid \$22.7 million of outstanding principal amount under the BRCC Facility.

Revolving Credit Facility Exchange and Prepayment

On March 7, 2022, subsidiaries of the Company entered into a Revolving Loan Exchange and Prepayment Agreement with Royal Bank of Canada, Credit Suisse AG, Cayman Islands Branch, KKR Corporate Lending LLC, Granite State Capital Master Fund LP, Credit Suisse Loan Funding LLC and Revolvercap Partners Fund LP (the "Revolver Exchange Agreement") exchanging \$100.0 million of outstanding Revolving Credit Facility owed by Exela Intermediate LLC, a wholly owned subsidiary of the Company, upon the terms and subject to the conditions set forth in the Revolver Exchange Agreement, for (i) \$50.0 million in cash, and (ii) \$50.0 million of 2026 Notes.

The Company intends to use \$50.0 million of the proceeds raised in ATM Program-3 and from the issuance of 2026 Notes from January 1, 2022 to March 15, 2022 and issue \$50.0 million of the 2026 Notes to satisfy the exchange and prepayment obligation under the Revolver Exchange Agreement.

Share Exchange Offer

On March 11, 2022, the Company announced the final results of its offer to exchange shares of its Common Stock for its 6.00% Series B Cumulative Convertible Perpetual Preferred Stock (the "Series B Preferred Stock"), with each 20 shares of Common Stock being exchanged for one share of Series B Preferred Stock having a liquidation preference of \$25.00 per share (the "Share Exchange Offer"). The Share Exchange Offer expired on March 10, 2022. Pursuant to the Share Exchange Offer, 18,006,560 shares of Common Stock were validly tendered for exchange and not withdrawn as of the expiration date. Based on the foregoing, Exela will exchange all such shares of Common Stock for a total of 900,328 shares of Series B Preferred Stock, without prorating. Exela will promptly issue the shares of Series B Preferred Stock to holders of validly tendered and accepted shares of Common Stock, which shares will be cancelled. Exela has filed an application to list the Series B Preferred Stock on the Nasdaq under the symbol "XelaP".

ITEM 9. CHANGES IN AND DISAGREEMENTS WITH ACCOUNTANTS ON ACCOUNTING AND FINANCIAL DISCLOSURE

None.

ITEM 9A. CONTROLS AND PROCEDURES

Evaluation of Disclosure Controls and Procedures

Our management, with the participation of our Chief Executive Officer ("CEO") and our Chief Financial Officer ("CFO"), has evaluated the effectiveness of our disclosure controls and procedures (as defined in Rules 13a-15(e) and 15d-15(e) under the Securities Exchange Act of 1934, as amended (the "Exchange Act")) as of December 31, 2021. Disclosure controls and procedures include, without limitation, controls and procedures designed to ensure that information required to be disclosed by a company in the reports that it files or submits under the Exchange Act is accumulated and communicated to the company's management, including its principal executive officer and principal financial officer, as appropriate to allow timely decisions regarding required disclosure. In designing and evaluating the disclosure controls and procedures, management recognizes that any controls and procedures, no matter how well designed and operated, can provide only reasonable assurance of achieving the desired control objectives. Based upon that evaluation, as discussed below, our CEO and CFO have concluded that, as of the end of the period covered by this Annual Report, our disclosure controls and procedures were not effective because of the material weaknesses in internal control over financial reporting described below.

Notwithstanding such material weaknesses in internal control over financial reporting, our management, including our CEO and CFO, has concluded that our consolidated balance sheets as of and for the years ended December 31, 2021 and 2020 and the consolidated statements of operations, comprehensive loss, stockholders' deficit, and cash flows for each of the years in the three-year period ended December 31, 2021, present fairly, in all material respects, our financial position, results of our operations and our cash flows for the periods presented in this Annual Report, in conformity with U.S. GAAP.

Management's Report on Internal Control over Financial Reporting

Management, under the supervision of the board of directors, is responsible for establishing and maintaining adequate "internal control over financial reporting," as defined in Rules 13a-15(f) and 15d-15(f) of the Exchange Act. Our internal control over financial reporting is designed to provide reasonable assurance regarding the reliability of financial reporting and the preparation of financial statements for external purposes in accordance with U.S. GAAP and includes those policies and procedures that (1) pertain to the maintenance of records that, in reasonable detail, accurately and fairly reflect the transactions and dispositions of the assets of the Company; (2) provide reasonable assurance that transactions are recorded as necessary to permit preparation of financial statements in accordance with U.S. GAAP, and that receipts and expenditures of the Company are being made only in accordance with authorizations of management and directors of the Company; and (3) provide reasonable assurance regarding prevention or timely detection of unauthorized acquisition, use, or disposition of the Company's assets that could have a material effect on the financial statements. All internal control systems, no matter how well designed, have inherent limitations. Therefore, even those systems determined to be effective can provide only reasonable assurance with respect to financial statement preparation and presentation. Because of its inherent limitations, a system of internal control over financial reporting may not prevent or detect misstatements.

A material weakness is a deficiency, or combination of deficiencies, in internal control over financial reporting, such that there is a reasonable possibility that a material misstatement of our annual or interim financial statements will not be prevented or detected on a timely basis.

Management, with participation of the CEO and CFO, under the oversight of our Board of Directors, assessed the effectiveness of our internal control over financial reporting as of December 31, 2021 using the criteria set forth by the Committee of Sponsoring Organizations of the Treadway Commission in Internal Control- Integrated Framework (2013)

(the "COSO 2013 Framework"). Based on its assessment, our management, including our CEO and CFO, has concluded that our internal control over financial reporting was not effective as of December 31, 2021 due to material weaknesses in our internal control over financial reporting described below.

The Company did not design, implement and operate effective process-level control activities related to order-to-cash (including revenue, customer deposits, accounts receivable and deferred revenue) and leases. The deficiencies related to the order-to-cash process also resulted in ineffective general information technology controls (GITCs) due to an incomplete understanding of the risks associated with relevant information technology (IT).

These deficiencies in process-level control activities were largely caused by an ineffective control environment as follows:

- The Company did not sufficiently establish structures, reporting lines and appropriate authorities and responsibilities; and
- The Company did not sufficiently attract, develop and retain competent resources and hold them accountable for their internal control responsibilities.

The deficiencies in the control environment also created deficiencies in the Company's information and communication activities as follows:

- Relevant and quality information to support the functioning of internal controls was not consistently generated or used by the Company to support the operation of internal controls; and
- Internal communication of information necessary to support the functioning of internal control was not sufficient.

There were no material misstatements identified as a result of these control deficiencies. However, because there is a reasonable possibility that material misstatement of the consolidated financial statements would not be prevented or detected on a timely basis, we concluded the deficiencies represent material weaknesses in our internal control over financial reporting and our internal control over financial reporting was not effective as of December 31, 2021.

Our independent registered public accounting firm, KPMG LLP, who audited the consolidated financial statements included in this Annual Report on Form 10-K, issued an adverse opinion on the effectiveness of the Company's internal control over financial reporting. KPMG LLP's report appears on page 67 – 68 of this Annual Report on Form 10-K.

Remediation Plan

We have identified and continue to implement several steps, as further described below, to remediate the material weaknesses described in this Item 9A and to enhance our overall control environment, control activities, and information and communication. We are committed to ensuring that our internal controls over financial reporting are designed and operating effectively.

- Further develop the detailed remediation plan, with appropriate executive sponsorship and with the assistance of third-party specialists, to specifically address the material weaknesses related to the control environment and information and communication.
- Establish adequate structures, reporting lines and appropriate authorities and responsibilities.
- Continue to hire, train, and retain individuals with appropriate skills and experience, assign responsibilities and hold individuals accountable for their roles related to internal control over financial reporting.
- For the order-to-cash and lease processes, enhance the design of existing control activities and implement additional process-level control activities, including related GITCs related to the order-to-cash process, and ensure they are operating effectively.
- Design and implement additional information and communications controls to ensure the ability to obtain and the use of relevant and quality information to allow the effective operation of control activities, including internal communication.

Although we intend to complete the remediation process as promptly as possible, we cannot at this time estimate how long it will take to remediate these material weaknesses. In addition, we may discover additional material weaknesses that require additional time and resources to remediate and we may decide to take additional measures to address the material weaknesses or modify the remediation steps described above. Until these weaknesses are remediated, we plan to continue to perform additional analyses and other procedures to ensure that our consolidated financial statements are prepared in accordance with U.S. GAAP.

Changes in Internal Controls over Financial Reporting

We made the following material changes in our internal control over financial reporting (as such term is defined in Rules 13a-15(f) and 15d-15(f) under the Exchange Act) during the quarter ended December 31, 2021 to remediate previously reported material weaknesses in our internal control over financial reporting:

- Established enhanced financial reporting objectives to enable the identification and assessment of risks, including complying with applicable accounting standards.
- Implemented an enhanced risk assessment process to identify and assess risks of misstatement, including fraud risks, to ensure controls were designed and implemented to responds to those risks, and to identify and assess changes that could impact the system of internal controls.
- Selected, developed and performed ongoing evaluations to determine the components of internal control are present and functioning.
- Enhanced communication with external parties on matters affecting the functioning of internal control
- Timely evaluated and communicated internal control deficiencies as well as monitored related corrective actions.
- Designed, implemented and effectively operated process-level control activities related to journal entries, the preparation of consolidated financial statements, and significant unusual transactions.

There were no other changes in our internal control over financial reporting (as defined in Rules 13a-15(f) and 15d-15(f) under the Exchange Act) during the quarter ended December 31, 2021 that have materially affected, or are reasonably likely to materially affect, our internal control over financial reporting.

ITEM 9B. OTHER INFORMATION

None.

ITEM 9C. DISCLOSURE REGARDING FOREIGN JURISDICTIONS THAT PREVENT INSPECTION

Not applicable.

PART III

ITEM 10. DIRECTORS, EXECUTIVE OFFICERS, AND CORPORATE GOVERNANCE

Information about our executive officers is contained in the section titled "Executive Officers" in Part I of this Annual Report.

The other information required by this Item will be included in our Proxy Statement for the 2022 Annual General Meeting of Shareholders under the captions "Director Nominees," "Continuing Members of the Board of Directors," "Additional Information Concerning the Board of Directors of the Company," Committees of the Board of Directors" and "Section 16(a) Beneficial Ownership Reporting Compliance," which will be filed with the SEC no later than 120 days after the close of the fiscal year ended December 31, 2021 and is incorporated by reference in this Annual Report.

ITEM 11. EXECUTIVE COMPENSATION

The information required by this Item will be included in our Proxy Statement for the 2022 Annual General Meeting of Shareholders under the captions "Executive Compensation" and "Director Remuneration," which will be filed with the SEC no later than 120 days after the close of the fiscal year ended December 31, 2021 and is incorporated by reference in this Annual Report.

ITEM 12. SECURITY OWNERSHIP OF CERTAIN BENEFICIAL OWNERS AND MANAGEMENT AND RELATED STOCKHOLDER MATTERS

The information required by this Item will be included in our Proxy Statement for the 2022 Annual General Meeting of Shareholders under the caption "Security Ownership of Certain Beneficial Owners and Management" and "Securities Authorized for Issuance under Equity Compensation Plans," which will be filed with the SEC no later than 120 days after the close of the fiscal year ended December 31, 2021 and is incorporated by reference in this Annual Report.

ITEM 13. CERTAIN RELATIONSHIPS AND RELATED TRANSACTIONS, AND DIRECTOR INDEPENDENCE

The information required by this Item will be included in our Proxy Statement for the 2022 Annual General Meeting of Shareholders under the captions "Certain Relationships and Related Party Transactions" and "Director Independence," which will be filed with the SEC no later than 120 days after the close of the fiscal year ended December 31, 2021 and is incorporated by reference in this Annual Report.

ITEM 14. PRINCIPAL ACCOUNTANT FEES AND SERVICES

The information required by this Item will be included in our Proxy Statement for the 2022 Annual General Meeting of Shareholders under the caption "Independent Registered Public Accounting Firm Fees" which will be filed with the SEC no later than 120 days after the close of the fiscal year ended December 31, 2021 and is incorporated by reference in this Annual Report.

ITEM 15. EXHIBIT AND FINANCIAL STATEMENT SCHEDULES

a) (1) Financial Statements

Report of In	dependent Registered Public Accounting Firm	65
Consolidate	d Balance Sheets as of December 31, 2021 and 2020	69
Consolidate	d Statements of Operations for the years ended December 31, 2021, 2020, and 2019	70
Consolidate	d Statements of Comprehensive Loss for the years ended December 31, 2021, 2020, and 2019	71
Consolidate	d Statements of Stockholders' Deficit for the years ended December 31, 2021, 2020, and 2019	72
Consolidate	d Statements of Cash Flows for the years ended December 31, 2021, 2020, and 2019	75
Notes to the	Consolidated Financial Statements	76
(a)(3) Exhil	pits	
Exhibit No.	Description	Filed or Furnished Herewith
2.1	Novitex Business Combination Agreement, dated as of February 21, 2017, by and among Quinpario Acquisition Corp. 2, Quinpario Merger Sub I, Inc., Quinpario Merger Sub II, Inc., Novitex Holdings, Inc., SourceHOV Holdings, Inc., Novitex Parent, L.P., HOVS LLC and HandsOn Fund 4 I, LLC (2)	
3.1	Restated Certificate of Incorporation, dated July 12, 2017 (4)	
3.2	Certificate of Amendment to the Second Amended and Restated Certificate of Incorporation of Exela Technologies, Inc., effective January 25, 2021 (13)	
3.3	Second Amended and Restated Bylaws, dated November 6, 2019 (9)	
3.4	Certificate of Designations, Preferences, Rights and Limitations of Series A Perpetual Convertible Preferred Stock (4)	
3.5	Certificate of Amendment to Bylaws of Exela Technologies, Inc., dated October 11, 2021 (18)	
3.6	Certificate of Amendment No. 2 to Bylaws of Exela Technologies, Inc., dated December 27, 2021 (21)	
3.7	Waiver of Bylaws (5)	
4.1	Specimen Common Stock Certificate (1)	
4.2	Specimen Warrant Certificate (1)	
4.3	Form of Warrant Agreement between Continental Stock Transfer & Trust Company and the Registrant (1)	
4.4	Form of Common Stock Purchase Warrant (14)	
4.5	Indenture, dated July 12, 2017, by and among Exela Intermediate LLC and Exela Finance Inc. as Issuers, the Subsidiary Guarantors set forth therein and Wilmington Trust, National Association, as Trustee (4)	
4.6	First Supplemental Indenture, dated July 12, 2017, by and among Exela Intermediate LLC and Exela Finance Inc., as Issuers, the Subsidiary Guarantors set forth therein and Wilmington Trust, National Association, as Trustee (4)	

Exhibit		Filed or Furnished
No. 4.7	Second Supplemental Indenture, dated May 20, 2020, by and among Exela Intermediate	Herewith
7.7	LLC and Exela Finance Inc., as Issuers, Merco Holdings, LLC as Subsidiary Guarantor and Wilmington Trust, National Association, as Trustee. (11)	
4.8	Third Supplemental Indenture, dated as of December 1, 2021, by and among Exela Intermediate LLC, Exela Finance Inc. and Wilmington Trust, National Association, as trustee (20)	
4.9	Indenture, dated December 9, 2021, by and among Exela Intermediate LLC and Exela Finance Inc. as Issuers, the Subsidiary Guarantors set forth therein and U.S.Bank, National Association, as Trustee	Filed
4.10	Supplemental Indenture, dated December 20, 2021, by and among Exela Intermediate LLC and Exela Finance Inc. as Issuers, and U.S. Bank, National Association, as Trustee	Filed
4.11	Second Supplemental Indenture, dated February 24, 2022, by and among Exela Intermediate LLC and Exela Finance Inc. as Issuers, and U.S. Bank, National Association, as Trustee	Filed
4.12	At Market Issuance Sales Agreement, dated September 30, 2021, by and among Exela Technologies, Inc. and B. Riley Securities, Inc., BNP Paribas Securities Corp., Cantor Fitzgerald & Co., Mizuho Securities USA LLC and Needham & Company, LLC (17) Description of Securities (1)	
10.1	Modification Agreement, dated as of June 15, 2017 (3)	
	Amended & Restated Registration Rights Agreement, dated July 12, 2017, by and among the Company and the Holders (4)	
10.3	Exela Technologies, Inc. Director Nomination Agreement, dated July 12, 2017, by and among the Company, the HGM Group and Ex-Sigma 2 LLC (4)	
10.4	Securities Purchase Agreement (14)	
10.5	Registration Rights Agreement (14)	
10.6	First Lien Credit Agreement, dated July 12, 2017, by and among Exela Intermediate Holdings LLC, Exela Intermediate LLC, the Lenders Party Thereto, Royal Bank of Canada, RBC Capital Markets, Credit Suisse Securities (USA) LLC, Natixis, New York Branch and KKR Capital Markets LLC (4)	
10.7	First Amendment to First Lien Credit Agreement, dated July 13, 2018, by and among Exela Intermediate Holdings LLC, Exela Intermediate LLC, the Lenders Party Thereto, Royal Bank of Canada, RBC Capital Markets, Credit Suisse Securities (USA) LLC, Natixis, New York Branch and KKR Capital Markets LLC (6)	
10.8	Second Amendment to First Lien Credit Agreement, dated as of April, 16, 2019, by and among Exela Intermediate Holdings LLC, Exela Intermediate, LLC, each Subsidiary Loan Party listed on the signature pages thereto, Royal Bank of Canada, as administrative agent, and each of the lenders party thereto. (7)	
10.9	Transition Agreement, dated as of May 15, 2020, by and between Exela Technologies, Inc. and James G. Reynolds.(11)	
10.10	Third Amendment to First Lien Credit Agreement and First Amendment to Collateral Agency and Security Agreement (First Lien), dated as of May 15, 2020, by and among Exela Intermediate Holdings LLC, Exela Intermediate LLC, each Subsidiary Loan Party thereto, the Lenders party thereto and Wilmington Savings Fund Society, FSB (10)	
10.11	Fourth Amendment to First Lien Credit Agreement, dated as of December 9, 2021	Filed
10.12	Revolving Loan Exchange and Prepayment Agreement, dated March 7, 2022, by and among Exela Intermediate Holdings, LLC, Exela Intermediate LLC, and the revolving lenders party thereto	Filed

Exhibit No.	Description	Filed or Furnished Herewith
10.13	Loan and Security Agreement, dated as of December 10, 2020, by and among the Borrower, the Company, as initial servicer, Alter Domus (US) LLC, as administrative agent and the lenders from time to time party thereto. (12)	Herewith
10.14	First Tier Receivables Purchase and Sale Agreement, dated as of December 17, 2020, by and among Parent SPE, and certain other indirect, wholly-owned subsidiaries of the Company listed therein, and the Company, as initial servicer. (12)	
10.15	Second Tier Receivables Purchase and Sale Agreement, dated as of December 17, 2020, by and among, the Borrower, the Parent SPE and the Company, as initial servicer, pursuant to which the Parent SPE has sold or contributed and will sell or contribute to the Borrower certain receivables and related assets in consideration for a combination of cash and equity in the Borrower SPE (12)	
10.16	Sub-Servicing Agreement, dated as of December 17, 2020, by and among the Company, as initial servicer, and BancTec, Inc., SourceHOV, LLC, Economic Research Services, Inc., Exela Enterprise Solutions, Inc., SourceHOV Healthcare, Inc., United Information Services, Inc., HOV Enterprise Services, Inc., HOV Services, Inc., HOV Services, LLC, J&B Software, Inc., Novitex Government Solutions, LLC, Regulus Group II LLC, Regulus Group LLC, Regulus Integrated Solutions LLC, SourceCorp BPS Inc., Sourcecorp Management, Inc., as sub-servicers. (12)	
10.17	Pledge and Guaranty Agreement, dated as of December 10, 2020, between Parent SPE and Alter Domus (US) LLC. (12)	
10.18	Performance Guaranty, dated as of December 17, 2020, between the Company, as performance guarantor, and Alter Domus (US) LLC, as the administrative agent. (12)	
10.19	Second Amendment to Loan Agreement, dated April 11, 2021 (15)	
10.20 10.21	Secured Promissory Note dated as of November 17, 2021 by and between GP 2XCV LLC and B. Riley Commercial Capital, LLC (19) Amended and Restated Exela Technologies Inc. 2018 Stock Incentive Plan.(22)	
10.23	Form of Restricted Stock Unit Grant and Agreement under the Exela Technologies Inc. 2018 Stock Incentive Plan.(8)	
10.24	Exela Technologies, Inc. Executive Officer Annual Bonus Plan.(9)	
10.25	Letter Agreement dated as of September 14, 2021 by and between Exela Technologies, Inc. and Par Chadha. (16)	
21.1	Subsidiaries of Exela Technologies Inc.	Filed
23.1	Consent of KPMG LLP	Filed
31.1	Certification of the Principal Executive Officer required by Rule 13a-14(a) and Rule 15d-14(a) under the Securities Exchange Act of 1934, as amended, as adopted pursuant to Section 302 of the Sarbanes Oxley Act of 2002	Filed
31.2	Certification of the Principal Financial and Accounting Officer required by Rule 13a-14(a) and Rule 15d-14(a) under the Securities Exchange Act of 1934, as amended, as adopted pursuant to Section 302 of the Sarbanes Oxley Act of 2002	Filed
32.1	Certification of the Principal Executive Officer required by 18 U.S.C. Section 1350, as adopted pursuant to Section 906 of the Sarbanes Oxley Act of 2002	Furnished
32.2	Certification of the Principal Financial and Accounting Officer required by 18 U.S.C. Section 1350, as adopted pursuant to Section 906 of the Sarbanes Oxley Act of 2002	Furnished

Exhibit		Filed or Furnished
No.	Description	Herewith
101.INS	Inline XBRL Instance Document	Filed
101.SCH	Inline XBRL Taxonomy Extension Schema	Filed
101.CAL	Inline XBRL Taxonomy Extension Calculation Linkbase	Filed
101.DEF	Inline XBRL Taxonomy Extension Definition Linkbase	Filed
101.LAB	Inline XBRL Taxonomy Extension Label Linkbase	Filed
101.PRE	Inline XBRL Taxonomy Extension Presentation Linkbase	Filed
104	Cover Page Interactive Data File (embedded within the Inline XBRL document and included in Exhibit 101)	

- (1) Incorporated by reference to the Registrant's Registration Statement on Form S-1 (SEC File No. 333-198988).
- (2) Incorporated by reference to the Registrant's Current Report on Form 8-K filed on February 22, 2017.
- (3) Incorporated by reference to the Registrants' Current Report on Form 8-K, filed on June 21, 2017.
- (4) Incorporated by reference to the Registrants' Current Report on Form 8-K, filed on July 18, 2017.
- (5) Incorporated by reference to the Registrants' Current Report on Form 8-K, filed on December 21, 2017.
- (6) Incorporated by reference to the Registrants' Current Report on Form 8-K, filed on July 17, 2018.
- (7) Incorporated by reference to the Registrants' Current Report on Form 8-K, filed on April 17, 2019.
- (8) Incorporated by reference to the Registrants' Quarterly Report on Form 10-Q, filed on May 10, 2019.
- (9) Incorporated by reference to the Registrants' Quarterly Report on Form 10-Q, filed on November 12, 2019.
- (10) Incorporated by reference to the Registrants' Current Report on Form 8-K, filed on May 21, 2020.
- (11) Incorporated by reference to the Registrants' Quarterly Report on Form 10-Q, filed on August 10, 2020.
- (12) Incorporated by reference to the Registrants' Current Report on Form 8 K, filed on December 17, 2021.
- (13) Incorporated by reference to the Registrants' Current Report on Form 8 K, filed on January 25, 2021.
- (14) Incorporated by reference to the Registrant's Current Report on Form 8-K, filed on March 19, 2021.
- (15) Incorporated by reference to the Registrant's Current Report on Form 8-K, filed on April 15, 2021.
- (16) Incorporated by reference to the Registrant's Current Report on Form 8-K, filed on September 16, 2021.
- (17) Incorporated by reference to the Registrant's Current Report on Form 8-K, filed on September 30, 2021.
- (18) Incorporated by reference to the Registrant's Current Report on Form 8-K, filed on October 12, 2021.
- (19) Incorporated by reference to the Registrant's Current Report on Form 8-K, filed on November 18, 2021.
- (20) Incorporated by reference to the Registrant's Current Report on Form 8-K, filed on December 2, 2021.
- (21) Incorporated by reference to the Registrant's Current Report on Form 8-K, filed on December 27, 2021.
- (22) Incorporated by reference to the Registrant's Registration Statement on Form S-8, filed on February 16, 2022.

SIGNATURES

Pursuant to the requirements of Section 13 or 15(d) of the Securities Exchange Act of 1934, as amended, the Registrant has duly caused this report to be signed on its behalf by the undersigned, thereunto duly authorized.

Dated:

By: /s/ Ronald Cogburn

March 16, 2022

Ronald Cogburn, Chief Executive Officer

Pursuant to the requirements of the Securities Exchange Act of 1934, as amended, this report has been signed below by the following persons on behalf of the Registrant and in the capacities and on the dates indicated.

Dated:

By: /s/ Ronald Cogburn

March 16, 2022

Ronald Cogburn, Chief Executive Officer (Principal Executive Officer) and Director

Dated:

By: /s/ Shrikant Sortur

March 16, 2022

Shrikant Sortur, Chief Financial Officer

(Principal Financial Officer and Principal Accounting

Officer.

Dated:

By: /s/ Par Chadha

March 16, 2022

Par Chadha, Executive Chairman

Dated:

By: /s/ Martin P. Akins

March 16, 2022

Martin P. Akins, Director

Dated:

By: /s/ Marc A. Beilinson

March 16, 2022

Marc A. Beilinson, Director

Dated:

By: /s/ Sharon Chadha

March 16, 2022

Sharon Chadha, Director

Dated:

By: /s/ J. Coley Clark

March 16, 2022

J. Coley Clark, Director

Dated:

By: /s/ John H. Rexford

March 16, 2022

John H. Rexford, *Director*

Dated:

By: /s/ James G. Reynolds

March 16, 2022

James G. Reynolds, Director

Dated:

By: /s/ William L. Transier

March 16, 2022

William L. Transier, Director

UNITED STATES SECURITIES AND EXCHANGE COMMISSION

WASHINGTON, D.C. 20549

Form 10-K/A (Amendment No. 1)

ANNUAL REPORT PURSUANT TO SECTION 13 OR 15(d) OF THE SECURITIES EXCHANGE ACT OF 1934 \times

For the fiscal year ended December 31, 2021

TRANSITION REPORT PURSUANT TO SECTION 13 OR 15(d) OF THE SECURITIES EXCHANGE ACT OF 1934

For the Transition Period from to Commission File Number: 001-36788

EXELA TECHNOLOGIES, INC.

(Exact name of registrant specified in its charter)

Delaware

(State of or other Jurisdiction Incorporation or Organization)

47-1347291 (I.R.S. Employer Identification No.)

2701 E. Grauwyler Rd. Irving, TX

closing price of \$2.39).

75061

(Address of Principal Executive Offices)

(Zip Code)

Registrant's Telephone Number, Including Area Code: (844) 935-2832

Securities Registered Pursuant to Section 12(b) of the Act:

Title of Each Class	Trading Symbol	Name of Each Exchang	e On Which Registered				
Common Stock, par value \$0.0001 per share	XELA	The Nasdaq Sto	ck Market LLC				
6.00% Series B Cumulative Convertible Perpetual Preferred Stock, par value \$0.0001 per share							
Indicate by check mark if the Registrant is	a well-known seasoned	ssuer, as defined in Rule 405 of	the Securities Act. "				
Yes ⊠ No							
Indicate by check mark if the Registrant is	not required to file repor	ts pursuant to Section 13 or Sect	ion 15(d) of the Act. "□				
Yes ⊠ No							
Indicate by check mark whether the Regist Act of 1934 during the preceding 12 months (or for s							
been subject to such filing requirements for the past	90 days. ⊠ Yes □ No						
Indicate by check mark whether the Regist pursuant to Rule 405 of Regulation S-T (§ 232.405 c							
Registrant was required to submit such files). Yes	s "□No						
Indicate by check mark whether the Regist reporting company. See definitions of "large acceler company" in Rule 12b-2 of the Exchange Act.							
Large accelerated filer ☐ Accelerate	ed filer 🗵 No	n-accelerated filer Sma	ller reporting company 🗵				
		Eme	erging growth company \square				
Indicate by check mark whether the Regist	trant is a shell company (as defined in Rule 12b-2 of the A	act). "Yes x No				
Indicate by check mark whether the registr effectiveness of its internal control over financial rep							
registered public accounting firm that prepared or iss	sued its audit report. □"						
The aggregate market value of the Registra	ant's voting common equ	ity held by non-affiliates of the I	Registrant, computed by				

reference to the price at which such voting common equity was last sold as of June 30, 2021, was approximately \$111,882,262 (based on a

As of April 29, 2022 the registrant had 484,557,092 shares of common stock outstanding.

EXPLANATORY NOTE

This Amendment No. 1 on Form 10-K/A (the "Amendment") amends the Annual Report on Form 10-K of Exela Technologies, Inc. (the "Company") for the fiscal year ended December 31, 2021, which was originally filed with the Securities and Exchange Commission (the "SEC") on March 16, 2022 (the "Original Report") to include the information omitted from the Original Report in reliance on General Instruction G(3) to Form 10-K (the "Part III Information"). This Amendment is being filed because the Company has determined to delay the filing of its definitive proxy statement for its 2022 annual meeting of stockholders (the "Definitive Proxy Statement"). The Company expects to hold its 2022 annual meeting early during the third quarter of the year.

In addition, in accordance with Rules 12b-15 and 13a-14 under the Securities Exchange Act of 1934, as amended (the "Exchange Act"), the Company is amending Part IV, Item 15 to include currently dated certifications pursuant to Section 302 of the Sarbanes-Oxley Act of 2002 from the Company's principal executive officer and principal financial officer. Because no financial statements have been included in this Amendment, and this Amendment does not contain or amend any disclosure with respect to Items 307 and 308 of Regulation S-K, paragraphs 3, 4 and 5 of the certifications have been omitted. Similarly, because no financial statements have been included in this Amendment, certifications pursuant to Section 906 of Sarbanes-Oxley Act of 2002 have been omitted.

Except as described above, this Amendment does not amend, modify or update the information in, or exhibits to, the Original Report in any way, and we have not updated disclosures included therein to reflect any subsequent developments or events. This Amendment should be read in conjunction with the Original Report and with our other filings made with the SEC subsequent to the filing of the Original Report.

PART III

Item 10. Directors, Executive Officers and Corporate Governance

Directors

The Company has three classes of directors serving staggered three-year terms, with each of Class A, Class B and Class C consisting of three directorships. The terms of the Class A, B and C directorships expire on the date of the Annual Meeting in 2024, 2022, and 2023, respectively.

Name	Age	Class	Positions and Offices Held With the Company
Sharon Chadha	67	A	Director
J. Coley Clark	76	A	Director
Ronald C. Cogburn	66	A	Director, Chief Executive Officer
Marc A. Beilinson	63	В	Director
John H. Rexford	65	В	Director
James G. Reynolds	53	В	Director
Martin P. Akins	55	C	Director
Par S. Chadha	67	C	Director, Executive Chairman
William L. Transier	67	C	Director

Class A Directors—Term Expiring in 2024

Sharon Chadha

Age: 67

Director Since: October 2021

Class: Class A

Business Experience: Sharon Chadha is the co-founder of Rule14 LLC, a leading big data-mining company which offers a suite of solutions and services powered by predictive analytics, and has led that company since 2011. Mrs. Chadha has been involved in technology companies throughout her career as a founder, investor, and c-level officer. Mrs. Chadha has invested in and built technology companies by providing vision, setting expectations and accountability standards, motivating and mentoring employees to balance the needs of employees and stakeholders to achieve investment goals. She holds fourteen key patents in Real Time Adaptive machines in artificial intelligence along with Mr. Chadha and Dr. Xin Cheng. She has published various articles and a book on the topic of international security. Mrs. Chadha is the wife of Par Chadha, our Executive Chairman and a director. Mrs. Chadha holds a B.S. in Mathematics from the Massachusetts Institute of Technology. We believe that Mrs. Chadha's significant experience in the technology industry makes her well-qualified to serve as a director of Exela.

J. Coley Clark

Age: 76

Director Since: December 2019

Class: Class A

Business Experience: J. Coley Clark is the retired Chief Executive Officer and Chairman of the Board of BancTec, Inc., a global provider of document and payment processing solutions, and former member of the board of directors of Moneygram International, Inc. At BancTec, Inc., Mr. Clark was Co-Chairman of the Board from 2014 to December 2016, and Chairman of the Board and Chief Executive Officer from September 2004 to 2014. In 2004, Mr. Clark retired from Electronic Data Systems Corporation, or EDS, an outsourcing services company that was acquired by Hewlett-Packard in 2008, as Senior Vice President and head of the Financial and Transportation Industry Group. Mr. Clark joined EDS in 1971 in the Systems Engineering Development Program and progressed through a variety of technical, sales and management roles related to the financial and insurance industries. Prior to his time at EDS, Mr. Clark served three years in the U.S. Army, attaining the rank of Captain, and served as a company commander in Europe and Southeast Asia. Mr. Clark received a Bachelor of Arts in Sociology from the University of Texas. We believe that Mr. Clark's significant, diversified business experience in Exela's industry makes him well-qualified to serve as a director of Exela.

Ronald C. Cogburn

Age: 66

Director Since: July 2017

Class: Class A

Business Experience: Mr. Cogburn is our Chief Executive Officer. He served as Chief Executive Officer of SourceHOV from 2013 until the closing of the business combination among Exela, SourceHOV Holdings, Inc. ("SourceHOV"), and Novitex Holdings, Inc. ("Novitex") on July 12, 2017, which resulted in SourceHOV and Novitex becoming our wholly owned subsidiaries (the "Novitex Business Combination"). Mr. Cogburn has been part of companies that were predecessors to SourceHOV since 1993, bringing over 30 years of diversified experience in executive management, construction claims consulting, litigation support, program management project management, cost estimating, damages assessment and general building construction. Mr. Cogburn has also been a principal of HandsOn Global Management ("HGM") since 2003. Prior to his role as Chief Executive Officer of SourceHOV, Mr. Cogburn was SourceHOV's President, KPO from March 2011 to July 2013. Prior to this role, Mr. Cogburn was the President of HOV Services, LLC from January 2005 to September 2007,

providing executive leadership during the company's growth to its IPO on the India Stock Exchange in September 2006. The Company has previously announced that Mr. Cogburn will step down as Chief Executive Officer on April 30, 2022, however, based on mutual agreement, that date has been changed to May 15, 2022, following which Mr. Cogburn will be a non-employee director of the Company. Mr. Cogburn holds a BSCE in Structural Design/Construction Management from Texas A&M University and is a registered Professional Engineer. We believe that Mr. Cogburn's significant, diversified business experience in Exela's industry makes him well-qualified to serve as a director of Exela.

Class B Directors—Term Expiring in 2022

Marc A. Beilinson

Age: 63

Director since April 2020

Class: Class B

Business Experience: Marc Beilinson has served as a director of Athene Annuity, a global annuity company, since 2013. Mr. Beilinson has been serving on the boards of directors of Apollo Global Management, Inc. and Playtika Holding Corp, since January 2022 and June 2020, respectively. Mr. Beilinson has previously served on the boards of directors and audit committees of a number of public and privately held companies, including Westinghouse Electric, Caesars Acquisition Company, Wyndham International, Inc., Apollo Commercial Real Estate Finance, Inc., Innkeepers USA Trust, Gastar Inc., American Tire, Kingfisher Midstream LLC and Monitronics. Since August 2011, Mr. Beilinson has been the Managing Partner of Beilinson Advisory Group, a financial restructuring and hospitality advisory group that specializes in assisting distressed companies. Mr. Beilinson served as Chief Restructuring Officer of Newbury Common Associates LLC (and certain affiliates) from December 2016 to June 2017. Mr. Beilinson previously served as Chief Restructuring Officer of Fisker Automotive from November 2013 to August 2014 and as Chief Restructuring Officer and Chief Executive Officer of Eagle Hospitality Properties Trust, Inc. from August 2011 to December 2014 and Innkeepers USA Trust from November 2008 to March 2012. Mr. Beilinson oversaw the Chapter 11 reorganization of Innkeepers USA, Fisker Automotive and Newbury Common Associates in his interim management roles as the Chief Restructuring Officer of those companies. Mr. Beilinson graduated from UCLA, magna cum laude. We believe Mr. Beilinson's extensive experience resulting from over thirty years of service to the boards of both public and private companies, and his deep knowledge of legal and compliance issues, including the Sarbanes-Oxley Act of 2002, makes him well-qualified to serve as a director of Exela.

John H. Rexford

Age: 65

Director since July 2017

Class: Class B

Business Experience: Mr. Rexford is the Managing Director of Ramona Park Consulting LLC, which he founded in 2016. Mr. Rexford has been serving as a board member and audit committee chair of Verra mobility (VRRM) since 2018. Since February 2022, he has been a trustee at Ronald McDonald House. Mr. Rexford has over 36 years of finance experience that includes serving as Global M&A Head from 2010 to 2015 at the Xerox Corporation and serving in various positions at Affiliated Computer Services, Inc. (which was acquired by the Xerox Corporation), including Chief Financial Officer from 2006 to 2007, Executive Vice President from 2001 to 2009 and Senior Vice President of Mergers and Acquisitions from 1996 to 2001. Mr. Rexford holds a B.S. and a M.B.A. from Southern Methodist University. We believe that Mr. Rexford's prior experiences give him an understanding of the business models, structures and attributes of Exela, as well as the risks and operating environment of Exela, which make him well-qualified to serve as a director of Exela.

James G. Reynolds

Age: 53

Director since July 2017

Class: Class B

Business Experience: Mr. Reynolds was our Chief Financial Officer from the closing of the Novitex Business Combination until May 2020. Mr. Reynolds served as Co-Chairman of SourceHOV from 2014 until the closing of the Novitex Business Combination in 2017. Mr. Reynolds is also the Chief Operating Officer and a Partner at HGM, bringing over 25 years of industry experience to the team. Prior to HGM Mr. Reynolds held numerous executive management or senior advisory positions at SourceHOV and its related subsidiaries and predecessor companies, including serving as Chief Financial Officer for HOV Services, LLC from 2007 to 2011 and Vice President and Corporate Controller for Lason from 2001 to 2006. Mr. Reynolds was a Senior Manager in the Business Advisory Services Practice at PricewaterhouseCoopers from 1990 to 2001. Mr. Reynolds is a C.P.A. and holds a B.S. in Accounting from Michigan State University. We believe that Mr. Reynold's significant industry and management experience make him well-qualified to serve as a director of the Company.

Class C Directors—Term Expiring in 2023

Martin P. Akins

Age: 55

Director since July 2019

Class: Class C

Business Experience: Mr. Akins most recently worked at publicly traded Express Scripts Holding Company, a Fortune 25 company and the largest independent pharmacy benefit management company in the United States. In December of 2018, the Company merged with Cigna. As Senior Vice President and General Counsel, at Express Scripts Holding Company he served as the chief legal advisor and was also a member of Express Scripts' senior executive team where he advised the CEO and outlined strategy to the Board of Directors. He was at Express Scripts Holding Company from 2001 through 2019, serving in various legal capacities including Vice President, Deputy General Counsel and Associate General Counsel. Prior to his time at Express Scripts, Mr. Akins was with the Polsinelli law firm. Mr. Akins began his legal career with the firm Thompson Coburn LLP. He received his Juris Doctorate from the University of Illinois College of Law. We believe that Mr. Akins' significant, strategic, legal, regulatory and governance experience, make him well-qualified to serve as a director of Exela.

Par S. Chadha

Age: 67

Director since July 2017

Class: Class C

Business Experience: Mr. Chadha is our Executive Chairman and is the founder, Chief Executive Officer and Chief Investment Officer of HGM, a family office, formed in 2001. Mr. Chadha brings over 40 years of experience in building businesses in the Americas, Europe and Asia, including execution of mergers and acquisitions, integration of businesses and public offerings. Mr. Chadha served as our Chairman from the Closing of the Novitex Business Combination and most recently became Executive Chairman in September 2021. He also served as Chairman of SourceHOV Holdings, Inc. from 2011 to July 2017 when it was acquired by Exela, and was Chairman of Lason Inc. from 2007 to 2011 until its merger with SourceCorp, a predecessor company of SourceHOV. Mr. Chadha has served as a Director of HOV Services Limited (NSE:HOVS), a company listed on the National Stock exchange of India, since 2005, and served as its Chairman from 2009 to 2011. Mr. Chadha is co-founder of Rule 14, LLC, an artificial intelligence led automation company formed in 2011. During his career, Mr. Chadha has been a cofounder of technology companies in the fields of metro optical networks,

systems-on-silicon, and communications. Mr. Chadha previously participated in director and executive roles in portfolio companies of HGM, and currently holds and manages investments in evolving financial technology, health technology and AI industries. Mr. Chadha is the husband of Sharon Chadha, a director. Mr. Chadha holds a B.S. degree in Electrical Engineering from the Punjab Engineering College, India.

William L. Transier

Age: 67

Director since April 2020

Class: Class C

Business Experience: Mr. Transier has been a member of our board since April 2020. He currently serves as the Chairman of our audit committee and previously served as a member of the strategic transactions committee. Mr. Transier is Chief Executive Officer of Transier Advisors, LLC, an independent advisory firm providing services to companies facing stressed operational situations, turnaround, restructuring or in need of interim executive leadership. He was co-founder of Endeavour International Corporation, an international oil and gas exploration and production company. He served as non-executive Chairman of Endeavour's Board of Directors from December 2014 until November 2015. He served from September 2006 until December 2014 as Chairman, Chief Executive Officer and President of Endeavour and as its Chairman and Co-Chief Executive Officer from its formation in February 2004 through September 2006. Mr. Transier served as Executive Vice President and Chief Financial Officer of Ocean Energy, Inc. from March 1999 to April 2003 and prior to that, Mr. Transier served in various positions of increasing responsibility with Seagull Energy Corporation. Before his tenure with Seagull, Mr. Transier served in various roles including partner in the audit department and head of the Global Energy practice of KPMG LLP from June 1986 to April 1996. Mr. Transier has served as a director of Helix Energy Solutions Group, Inc since October 2000, and as Lead Independent Director from March 2016 through July 2017 when he was appointed Chairman of the Board. From October 2019 to May 2021, Mr. Transier served as the Chairman of the Board of Directors of Battalion Oil Corporation (which changed its name from Halcón Resources Corporation). In March 2019 Mr. Transier was elected to the Board of Directors of Teekay Offshore GP L.L.C. (the general partner of Teekay Offshore Partners L.P.) and as chairman of its audit committee. Teekay was taken private in January 2020. Since October 2018 Mr. Transier has served as a member of the Board of Directors of Sears Holding Corporation including the Board's Restructuring Committee and Restructuring Subcommittee. From August 2018 to February 2019, Mr. Transier served as a member of the Board of Directors of Gastar Exploration, Inc. From May 2016 to July 2017, Mr. Transier was a member of the Board of Directors of CHC Group Ltd. From August 2014 to July 2017, Mr. Transier was a member of the Board of Directors of Paragon Offshore plc. Mr. Transier graduated from the University of Texas with a B.B.A. in accounting, has an M.B.A. from Regis University and has a Master of Arts in Theological Studies from Dallas Baptist University. We believe that Mr. Transier's extensive audit, accounting and financial reporting experience and extensive professional background provide valuable contributions to the Company's board and make him well-qualified to serve as a director of Exela.

Audit Committee

Our board of directors has established an Audit Committee in accordance with Section 3(a)(58)(A) of the Exchange Act consisting of Messrs. Beilinson, Clark, and Transier (Chairman). Messrs. Beilinson, Clark, and Transier are each independent within the meaning of Section 5605(a)(2) of the NASDAQ Marketplace Rules and meet the additional test for independence for audit committee members imposed by the SEC, regulation and Section 5605(c)(2)(A) of the NASDAQ Marketplace Rules. Our board of directors has determined that Mr. Transier qualifies as a financial expert.

Executive Officers

The information for the Company's executive officers who are not members of the board of directors and set forth under the heading "Executive Officers" in the Company's Original Report amended by this Amendment No. 1 is incorporated by reference.

Code of Ethics

We make available our code of ethics entitled "Global Code of Ethics and Business Conduct" free of charge through our website. We intend to post on our website all disclosures that are required by law or Nasdaq listing standards concerning any amendments to, or waivers from, any provision of our code of ethics.

Board Diversity

Pursuant to Nasdaq's Board Diversity Rule 5605(f), which was approved by the SEC on August 6, 2021, we have taken steps to meet the diversity objective as set out in this rule within the applicable transition period. The following is our Board Diversity Matrix as of May 2, 2022:

Board Diversity Matrix				
Total Number of Directors		-	9	
Part I: Gender Identity	Female	Male	Non-Binary	Did Not Disclose Gender
Directors	1	8		
Part II: Demographic Background				
African American or Black				
Alaskan Native or American Indian				
Asian		1		
Hispanic or Latinx				
Native Hawaiian or Pacific Islander				
White	1	7		
Two or More Races or Ethnicities				
LGBTQ+				
Did Not Disclose Demographic Background		•		

Delinquent Section 16(a) Reports

Section 16(a) of the Securities Exchange Act of 1934 requires our executive officers, directors and persons who own more than 10% of our Common Stock to file reports with the SEC. Based on a review of the copies of reports furnished to us, Exela believes that, during 2021, HGM and Mr. Par S. Chadha were late one time in their Section 16(a) reporting obligations based upon shares sold by an affiliate entity in July 2021.

Item 11. Executive Compensation

This section discusses the material components of the executive compensation program for Exela's executive officers who are named in the "Summary Compensation Table" below. As a "smaller reporting company" as defined in Rule 12b-2 of the Exchange Act, Exela is not required to include a Compensation Discussion and Analysis and has elected to comply with the scaled disclosure requirements applicable to smaller reporting companies. Exela's named executive officers for the fiscal year ended December 31, 2021 were as follows:

- Ronald C. Cogburn, our Chief Executive Officer;
- Shrikant Sortur, our Chief Financial Officer; and
- Par S. Chadha, our Executive Chairman.

Summary Compensation Table

The following table sets forth compensation information for our named executive officers for services performed for the Company and its subsidiaries for the fiscal years ended December 31, 2021 and December 31, 2020.

Name and principal position Ronald C. Cogburn	<u>Year</u>	 Salary (\$)	 Bonus (\$)(1)	S	tock awards (\$)(2)	_	All other compensation (\$)(3)	 Total (\$)
Chief Executive Officer	2021	\$ 422,500	\$ _	\$	_	\$	_	\$ 422,500
emeg Executive Officer	2020	\$ 411,750	\$ 325,000	\$	_	\$		\$ 736,750
Shrikant Sortur								
Chief Financial Officer	2021	\$ 390,000	\$ 773,040	\$	77,700	\$	-	\$ 1,240,740
	2020	\$ 380,077	\$ 660,000	\$	_	\$	-	\$ 1,040,077
Par S. Chadha								
Executive Chairman	2021(4) 2020	\$ 561,424	\$ 1,622,000	\$	12,847,500	\$	1,080,000	\$ 16,110,925

- (1) In February 2021, the Compensation Committee approved bonuses to be paid to the named executive officers other than Mr. Cogburn in respect of their services in 2021. The Compensation Committee also approved transactions bonuses for the named executive officers in respect of their work relating to the debt exchanges consummated in December 2021 and certain other transactions of significance to the Company; such bonuses will be paid during 2022.
- (2) The amounts reported in this column represent the aggregate grant date fair value of the restricted stock units and performance units granted to the named executive officers during the applicable fiscal year, calculated in accordance with FASB ASC Topic 718, disregarding for this purpose the estimate of forfeitures related to service-based vesting conditions, and do not necessarily correspond to the actual value that might be realized by the named executive officers, which depends on the market value of our Common Stock on the date when, and if, the units are settled. Grants made during the fiscal year ended December 31, 2021 to Mr. Sortur, were restricted stock units subject to time-based vesting conditions. For such time-based vesting awards, the grant date fair value was calculated by multiplying the market closing price on the date of grant (\$2.59) by the number of shares of our Common Stock subject to the restricted stock units on the grant date (30,000).

Mr. Chadha was also granted restricted stock units having a value of \$140,000 on December 31, 2021 for his service as a non-employee director prior to his appointment as Executive Chairman. In addition, on September 14, 2021, the Company granted Mr. Chadha performance units with a market performance condition, which are notional units representing the right to receive one share of Common Stock (or the cash value of one share of Common Stock). Fifty percent of the performance units covered by the award will vest if, at any time during the period commencing September 14, 2021 and ending June 30, 2024, the volume weighted average of the reported closing price of the Company's Common Stock is \$10 per share or greater on (x) 60 consecutive trading days or (y) 90 non-consecutive trading days in any 180-day period (the "Tranche 1"). In addition, the remaining 50% of the performance units will vest if, at any time during the period commencing September 14, 2021 and ending June 30, 2025, the volume weighted average of the reported closing prices of the Company's Common Stock is \$20 per share or greater on (x) 60 consecutive trading days or (y) 90 non-consecutive trading days in any 180-day period (the "Tranche 2"). Any Tranche 1 and Tranche 2 units that are not earned by June 30, 2024 and June 30, 2025, respectively, will be forfeited for no consideration and will no longer be eligible to vest. The fair value of the awards as reported in the table and as accounted for in the Company's financial statements was determined to be \$1.48 and \$1.51 for Tranche 1 and Tranche 2, respectively, on the grant date by application of the Monte Carlo simulation model. On December 31, 2021, the modification date fair value of the awards was determined to be \$0.44 and \$0.47 for Tranche 1 and Tranche 2, respectively, by application of the Monte Carlo simulation model. Using the modification date fair values, the amount reported in the column for Mr. Chadha would have been nearly 1/3 of the amount reported. The grant date fair value based on the market closing price on September 14, 2021 (\$2.09) would be \$17,765,000.

For additional information, including a discussion of the assumptions used to calculate these values, please see the "— Outstanding Equity Awards at Fiscal Year End Table" below and note 16 to our consolidated financial statements included in our Original Report.

- (3) The amounts reported in this column reflect the amounts paid to Mr. Chadha for his service on the board of directors prior to becoming Executive Chairman in September 2014, other than base director fees. For a description of our non-employee director compensation policy, please see "—Director Remuneration" below.
- (4) On September 14, 2021, the Company appointed Par Chadha as its Executive Chairman. Mr. Chadha was not a named executive officer in the prior year and, therefore, in accordance with SEC regulations, only compensation information for the fiscal year in which he became a named executive officer is included in the Summary Compensation Table. The amount reported in the table for 2021 salary includes Mr. Chadha's prorated salary under the Letter Agreement and base director fees earned by him prior to becoming Executive Chairman in September 2021.

Narrative to Summary Compensation Table

Executive Employment Agreements

We have not entered into employment agreements with Messrs. Cogburn or Sortur. However, in March 2022, we entered into an agreement with Mr. Cogburn regarding his transition from the CEO role, and in September 2021 we entered into a letter agreement regarding Mr. Chadha's appointment as Executive Chairman. For a discussion of the severance pay and other benefits to be provided to our executive officers, including Mr. Sortur, generally in connection with a termination of employment and/or a change in control, please see "— *Potential Payments Upon Termination or Change In Control*" below. Please also refer to the discussion of Mr. Chadha's letter agreement and Mr. Cogburn's transition agreement immediately following. Note, the Summary Compensation Table does not include any amounts payable to Mr. Cogburn pursuant to his transition agreement.

Letter Agreement with Mr. Chadha

In connection with Mr. Chadha's appointment as Executive Chairman in September 2021, the Company entered into a letter agreement with Mr. Chadha, which provides for a term expiring on December 31, 2023. While employed, Mr. Chadha will be paid a base salary at an annual rate of \$1 million. During the term, Mr. Chadha is also eligible to earn an annual bonus equal to up to 200% of his base salary (pro-rated for 2021), subject to the achievement of applicable performance objectives, payable no later than March 15th of the year following the calendar year to which the bonus relates, and subject to his continued employment with the Company through the last day of the calendar year to which the bonus relates. Mr. Chadha's annual bonus may be payable in cash, common stock of the Company or a mix of cash and common stock. If Mr. Chadha's employment is terminated at any time by the Company without "cause" (as defined in the agreement), he will remain eligible to receive a non pro-rated bonus for the year in which such qualifying termination occurs, determined based on actual performance. The agreement also subjects Mr. Chadha to an indefinite confidentiality provision and covenant not to solicit the Company's employees or customers during the term of his employment. As Executive Chairman, Mr. Chadha will no longer be eligible to earn any cash fees under the Company's non-employee director compensation policy, but remained eligible to earn the equity award he would have received as non-employee director in respect of service during 2021.

Upon his appointment, Mr. Chadha also received 8,500,000 "performance units", which are notional units representing the right to receive one share of common stock of the Company (or the cash value of one share of common stock) which may be earned upon the achievement of the performance metrics described below. The acquisition of the performance units was unanimously approved by the Board of Directors of the Company other than Mr. Chadha, who recused himself from the discussion, including each of the independent directors. Until the approval of the stockholders of the Company regarding an increase to the number of shares authorized for issuance under its 2018 Stock Plan in accordance with NASDAQ Listing Rule 5635(a), the agreement provided that Mr. Chadha's performance units would be settled in cash, and following such shareholder approval, at the election of the Compensation Committee of the Company, may be settled in cash or in shares of common stock of the Company. Mr. Chadha is also entitled to dividend equivalents in respect of any dividends paid, which will be subject to the same vesting and settlement terms as the performance units to which they relate.

Mr. Chadha will vest in one-half of the performance units (the "Tranche 1 PSUs") if at any time following the appointment date and prior to June 30, 2024, the volume weighted average of the reported closing prices of the Company's common stock is \$10 per share of common stock or greater on (x) sixty (60) consecutive trading days or (y) ninety (90) non-consecutive trading days in any period of one hundred and eighty (180) days. In addition, Mr. Chadha will vest in the remaining one-half of the performance units (the "Tranche 2 PSUs") if at any time following the appointment date and prior to June 30, 2025, the volume weighted average of the reported closing prices of the Company's common stock is \$20 per share of common stock or greater on (x) sixty (60) consecutive trading days or (y) ninety (90) non-consecutive trading days

in any period of one hundred and eighty (180) days. Mr. Chadha will remain eligible to earn his performance units so long as he remains employed with the Company as Executive Chairman through December 31, 2023 and following such date he remains engaged with the Company in any capacity, including as a non-employee director. Any Tranche 1 Performance Units and Tranche 2 Performance Units that are not earned by June 30, 2024 and June 30, 2025, respectively, will be forfeited for no consideration and will no longer be eligible to vest.

Mr. Chadha's performance units will remain eligible to vest based on the stock price criteria above if his employment is terminated by the Company without "cause" prior to December 31, 2023, or his employment is terminated due to death or disability, in which case the requirement of continued service will be deemed met. In addition, if a "change in control" (as defined in the Equity Plan) occurs prior to the applicable expiration date, if the performance units are assumed by the acquiror, the units will remain outstanding and eligible to vest based solely on Mr. Chadha's continued service to the Company. If, in connection with such change in control, the performance units are not assumed by an acquiror, a number of performance units will vest based on the per share price paid in the transaction, with 0% vesting if the per share price is equal to or less than \$2.00 per share, and 100% of the Tranche 1 PSUs vesting if the per share price is equal to or greater than \$20, and a number of Tranche 1 PSUs and Tranche 2 PSUs vesting determined based on a straight line interpolation if the share price is between \$2.00 and \$10.00 or \$20.00, respectively. In addition, if there is a change in control that is principally negotiated and approved by, and recommended to the Company's shareholders by a special committee of independent directors which committee does not include Mr. Chadha, and neither Mr. Chadha or any of its affiliates is directly or indirectly an equity holder of the acquiring Company, and the Tranche 1 PSUs are not assumed by an acquiror in connection with such transaction, all of his then unvested Tranche 1 PSUs will vest, and the Tranche 2 PSUs would be eligible for the pro rata vesting described above.

Transition Agreement with Mr. Cogburn

The Company and Mr. Cogburn have entered into a transition agreement dated March 31, 2022, pursuant to which Mr. Cogburn will transition his role, and which provides for his entry into a consulting agreement whereby he will provide consulting services as may be reasonably requested by the Company from time to time through April 30, 2023. In consideration for these services among other things, Mr. Cogburn will be entitled to: (i) a cash severance payment of \$565,000.00, less all applicable withholdings and deductions payable within five business days, (ii) consulting fees to be paid in two installments of \$562,500.00 on the date that is six and twelve months following April 30, 2022 and (iii) reimbursement for certain insurance expenses for up to 24 months following Mr. Cogburn's last date of employment. The transition agreement also provides that Mr. Cogburn will not be deemed to have experienced a termination of service with respect to (and will continue to vest in) his outstanding stock options until such time as he ceases to serve as a member of the Board and the expiration date of such options will be extended until the earlier to occur of (x) two years following his last date of service on the Board, and (y) the original expiration date of such options. Following May 15, 2022, Mr. Cogburn will receive compensation materially consistent with the Company's previously disclosed director compensation policy for nonemployee (except that Mr. Cogburn will not be entitled to the initial equity grant that is provided to newly appointed nonemployee directors and his remuneration for 2022 will be pro-rated based on the number of days remaining in the year).

Short-Term Incentives

The Company has adopted the Executive Officer Annual Bonus Plan. The plan first became effective November 6, 2019 and provides for potential awards of up to 100% of a participant's base salary based on attainment of performance goals tied to Company performance and payable in the calendar year following the year in which performance is measured. With respect to our 2020 or 2021 fiscal years, none of our named executive officers received such a performance-based bonus under the Annual Bonus Plan.

In February 2022, the Compensation Committee approved bonuses of \$700,000 and \$312,000 to Messrs. Chadha and Sortur based on their performance during 2021. In addition, the Compensation Committee approved transaction bonuses of \$922,000 and \$461,040 for each of Messrs. Chadha and Sortur for their work on the debt exchange transactions that closed in December 2021 as well as certain other strategic initiatives on behalf of the Company. All of such bonus payments will be paid later in 2022.

2018 Stock Incentive Plan

The Company currently maintains the 2018 Stock Incentive Plan, which was approved by our Board of Directors on December 19, 2017 and subsequently approved by a majority of our stockholders by written consent on December 20, 2017. The 2018 Stock Incentive Plan became effective on January 17, 2018 and there were originally 2,774,589 shares of our Common Stock reserved for issuance under our 2018 Stock Incentive Plan. On December 31, 2021, the shareholders of the Company approved our Amended and Restated 2018 Stock Incentive Plan increasing the number of shares of Common Stock reserved for issuance from an original 2,774,589 shares to 17,848,076.

The 2018 Plan is administered by the Compensation Committee of our Board of Directors. Under the 2018 Plan, the Company is authorized to issue shares of our Common Stock to eligible participants in the form of stock options, restricted stock awards, restricted stock units, stock appreciation rights, performance awards and other awards that may be settled in or based on our Common Stock. During 2021, the Company issued to Mr. Chadha the performance units described above in "—Narrative to Summary Compensation Table – *Letter Agreement with Par Chadha*." In February 2021, the Company also issued to Mr. Sortur 30,000 restricted stock units, and on December 31, 2021, the Company issued restricted stock units to its directors, including 159,091 restricted stock units to Mr. Chadha.

Health and Welfare Plans

Our named executive officers are eligible to participate in our employee benefits plans, including our medical, dental, vision, life, disability, health and dependent care flexible spending accounts and accidental death and dismemberment benefit plans, in each case on the same basis as all of our other employees.

Retirement Plan

We sponsor a retirement plan intended to qualify for favorable tax treatment under Section 401(a) of the Internal Revenue Code of 1986, as amended, or the Code, containing a cash or deferred feature that is intended to meet the requirements of Section 401(k) of the Code. Employees who meet the eligibility requirements may make pre-tax contributions to the plan from their eligible earnings up to the statutorily prescribed annual limit on pre-tax contributions under the Code. Participants who are 50 years of age or older may contribute additional amounts based on the statutory limits for catch-up contributions. All employee and employer contributions are allocated to each participant's individual account and are then invested in selected investment alternatives according to the participant's directions. Pre-tax contributions by participants and contributions that we may make to the plan and the income earned on those contributions are generally not taxable to participants until withdrawn, and all contributions are generally deductible by us when made. Participant contributions are held in trust as required by law. No minimum benefit is provided under the plan. An employee is 100% vested in his or her pre-tax deferrals when contributed and any employer contributions vest ratably over four years. The plan provides for a discretionary employer matching contribution; however, we currently do not make any matching contributions to the plan and did not make any matching contributions with respect to the 2021 plan year.

Other Compensation Policies and Practices

Insider Trading Policy

Our Insider Trading Policy provides that employees, including our executive officers and the members of our Board of Directors, are prohibited from engaging in transactions in our securities if such employee possesses material, non-public information about the Company. In addition, certain persons covered by our Insider Trading Policy must advise our General Counsel before effectuating any transaction in our securities.

Stock Ownership Guidelines

On December 19, 2017, our Board of Directors adopted Stock Ownership Guidelines for our non-employee directors, Chief Executive Officer, Chief Financial Officer and our other executive officers who report directly to our Chief Executive Officer, which we refer to here as covered persons. Our Stock Ownership Guidelines provide that within five years after first becoming subject to the guidelines, each covered person should own shares of our Common Stock with a specified fair market value, which is three times the annual retainer fee in the case of non-employee directors, six times annual base salary in the case of our Chief Executive Officer, three times annual base salary in the case of our Chief Financial Officer and one and one-half times annual base salary in the case of all other covered persons. Covered persons must retain their equity

until their required ownership amount is met; provided that each covered person is at all times permitted to sell a portion of the shares of our Common Stock underlying his or her equity-based awards to the extent necessary to satisfy any withholding taxes due in connection with such awards. Included in a covered person's ownership amount for purposes of the Stock Ownership Guidelines are (i) one half of the fair market value of the shares of our Common Stock underlying vested stock options (to the extent the fair market value exceeds the applicable exercise price); and (ii) one half of the shares of our Common Stock subject to all vested and deferred restricted stock units. Shares of our Common Stock underlying unvested equity awards are not counted towards determining a covered person's stock ownership.

Outstanding Equity Awards at Fiscal Year End

The following table contains information regarding outstanding equity awards of Exela held by our named executive officers as of December 31, 2021.

	Number of securities underlying unexercised options (#) exercisable	Equity incentive plan awards: Number of securities underlying unexercised unearned options (#)	Option exercise price (\$)	Option expiration date	Number of shares or units of stock that have not vested (#)(3)	S S1	Market value of hares of units of tock that nave not vested (\$)(4)	Equity incentive plan awards: Number of unearned shares, units or other rights that have not vested (#)(3)	Equity incentive plan awards: Market or payout value of unearned shares, units or other rights that have not vested (\$)(4)
Ronald			•						
Cogburn	14,800	22,200(1)	17.94	8/31/28	_		_	_	_
	14,800	22,200(2)	3.90	8/26/29	_		_	_	_
Shrikant									
Sortur	10,240	15,360(1)	17.94	8/31/28	30,000	\$	26,400	_	_
	10,240	15,360(2)	3.90	8/26/29	_		_		_
Par Chadha	_	_	_	_	159,091	\$	140,000	8,500,000	\$ 7,480,000

- (1) The unvested stock options will vest and become exercisable on August 31, 2022, subject to continued employment or service with us through such date.
- (2) The unvested stock options will vest and become exercisable on August 31, 2023, subject to continued employment or service with us through such date.
- (3) The Company issued 30,000 and 159,091 restricted stock units to Messrs. Sortur and Chadha, respectively during 2021. Each of those restricted stock units vested during the first quarter of 2022 and were net settled for tax purposes. As described above, the Company also issued 8,500,000 performance units to Mr. Chadha that have not vested. For a description of the vesting conditions for Mr. Chadha's performance units please see "— Narrative to Summary Compensation Table *Letter Agreement with Par Chadha*" above.
- (4) Based on \$0.88 closing share price of Common Stock on December 31, 2021.

Potential Payments Upon Termination or Change in Control

The following summaries describe the potential payments and benefits that we would provide to our named executive officers who do not have employment agreements or transition agreements with us in connection with a termination of employment and/or a change in control, assuming the applicable triggering event occurred on December 31, 2021.

For a description of the severance payments and benefits made available to each of Messrs. Chadha and Cogburn in connection with his termination of employment, please see "— Narrative to Summary Compensation Table – *Letter Agreement with Par Chadha*" and "— Narrative to Summary Compensation Table – *Transition Agreement with Ron Cogburn*" above.

Severance Benefits

Although we have not entered into a written agreement providing Mr. Sortur, severance benefits, upon a termination of his employment by us without cause, Mr. Sortur would be eligible for severance benefits pursuant to our current severance policy equal to continued payment of his base salary for a period of three weeks for each year of service, up to a maximum of 16 weeks. Our severance policy may be amended or terminated at any time in our sole discretion.

Vesting and Settlement of Outstanding Equity Awards

Our named executive officers hold vested and unvested stock options granted pursuant to our 2018 Plan. The 2018 Plan provides that in the event of a significant "corporate event," as defined therein, each outstanding award will be treated as the administrator determines. In addition, unless otherwise provided in an award agreement, with respect to each outstanding equity award under the 2018 Plan that is assumed or substituted in connection with a change in control, the vesting, payment, purchase or distribution of such award may not be accelerated by reason of the change in control for any award holder unless the award holder experiences an involuntary termination as a result of the change in control. For these purposes, an award holder will be deemed to experience an involuntary termination as a result of a change in control if the award holder experiences a termination other than for cause, or otherwise experiences a termination under circumstances which entitle the award holder to mandatory severance payment(s) pursuant to applicable law.

Director Remuneration

The following table sets forth information concerning director compensation for services performed during the year ended December 31, 2021.

	Fees ear	rned or paid in				
Name	(cash (\$)	Stock A	wards (\$) (1)	1	Total (\$)
Martin Akins	\$	150,333	\$	110,000	\$	260,333
Marc Beilinson	\$	288,333	\$	110,000	\$	398,333
Sharon Chadha (2)	\$	22,043	\$	174,361	\$	196,404
J. Coley Clark	\$	190,333	\$	110,000	\$	300,333
John Rexford	\$	130,333	\$	110,000	\$	240,333
James Reynolds	\$	380,958		-	\$	380,958
William Transier	\$	398,333		-	\$	398,333

- (1) Pursuant to the 2021 Non-Employee Director Compensation Policy, each of the above listed Directors was given the option, subject to the approval of the amendment to the 2018 Stock Plan, to receive equity valued at \$110,000 or an equivalent amount of cash for their 2021 service on the Board. Messrs. Reynolds and Transier elected to receive this amount in cash, which was paid in February 2022. The stock awards vested on the first business day of January 2022.
- (2) Mrs. Chadha received a prorated stock award with respect to the \$110,000 equity option. She also received a restricted stock award for 90,909 shares upon joining the Board, which vests in equal installments immediately prior to the first, second and third Annual Meetings subsequent to October 11, 2021 (thus one third of such shares have vested).

Ronald Cogburn did not receive additional compensation for his service as a director during 2021; a description of Mr. Cogburn's total compensation can be found under "Executive Compensation" above. In addition, the compensation received by Mr. Chadha under the non-employee director compensation policy prior to his becoming Executive Chairman can be found in the "Salary and All Other Compensation" columns of our Summary Compensation Table, above.

Name	December 31, 2021(1)
Martin Akins(2)	138,227
Marc Beilinson	125,000
Sharon Chadha (3)	88,346
J. Coley Clark	125,000
John Rexford	125,000

- (1) Includes shares issued in respect of the \$110,000 equity option which vested on the first business day of 2022.
- (2) Includes restricted stock units to receive 13,227 shares of our Common Stock which were part of Mr. Akins's sign-on grant and are scheduled to vest immediately prior to our 2022 annual meeting.
- (3) Includes restricted stock units to receive 60,606 shares of our Common Stock which were part of Mrs. Chadha's sign-on grant and are scheduled to vest in equal installments immediately prior to each of our annual meetings in 2022 and 2023.

In February 2020, our Compensation Committee retained the services of an independent compensation consultant, Pearl Meyer, to develop alternatives to granting equity awards as part of our non-employee director compensation policy given the significant decline to the per share price of our Common Stock since our non-employee director compensation policy was first adopted and the dilution that would be caused by adhering to our prior policy. Based on information provided by Pearl Meyer, the Board approved changes to our director compensation policy to provide that there would be no further equity awards granted to our non-employee directors and all compensation payable under our non-employee director compensation policy would be delivered solely in cash.

In March 2021, the Compensation Committee recommended and the Board approved a new non-employee director compensation policy for 2021 (which was amended with clarifying amendments in August 2021) designed to provide equity in lieu of cash once the shareholders approve additional shares for the 2018 Stock Plan and assuming reasonable equity pricing, having the following features in the final as adopted plan:

2021 Non-Employee Director Cash Compensation Policy

	N	Monthly	An	nualized (3)
Cash Retainer for Board Membership*	\$	8,333	\$	100,000
Cash Retainer for Board Chairman*	\$	20,417	\$	245,000
Cash Retainer for Audit Committee Member (other than the Chair)(1)	\$	1,667	\$	20,000
Cash Retainer for Audit Committee Chair (1)	\$	2,500	\$	30,000
Cash Retainer for Compensation Committee Member (other than the Chair)(1)	\$	1,042	\$	12,500
Cash Retainer for Compensation Committee Chair (1)	\$	1,667	\$	20,000
Cash Retainer for Nominating and Corporate Governance Committee (other than				
Chair)(1)	\$	1,042	\$	12,500
Cash Retainer for Nominating and Corporate Governance Committee Chair (1)	\$	1,667	\$	20,000
Cash Retainer for Strategic Transactions Committee (2)	\$	15,000	\$	180,000

^{*}Represents significant reduction from 2020 plan.

- (1) In addition to the compensation described above, during 2021, members of the Audit Committee, Compensation Committee, and Nominating and Corporate Governance Committee will be eligible to receive an additional fee of \$2,000 for each meeting attended following the first four meetings.
- (2) Notwithstanding the foregoing, and so long as there is a Strategic Transaction Committee, the members of the Strategic Transaction Committee shall receive the monthly fee of \$15,000 in lieu of all other committee compensation that might otherwise be payable to them in respect of committee service. Such amount shall satisfy the Company's obligations to such directors in respect of all other committees on which they may serve, so long as they are members of the Strategic Transactions Committee. The Strategic Transaction Committee was disbanded in December 2021.

(3) In addition, each non-employee director, including for the avoidance of doubt, at that time the Chairman, will receive a payment of (x) five thousand dollars (\$5,000) for each day in which such director is required to spend more than four (4) hours addressing matters that are outside of routine board matters and (y) an additional payment of two thousand five hundred dollars (\$2,500) for each day in which such director is required to spend more than eight (8) hours addressing matters that are outside of routine board matter.

Subject to approval of an amendment to the 2018 Stock Incentive Plan (or a replacement thereof replenishing the pool of shares available for issuance by the Company) at the 2021 Annual Meeting the Board agreed that each non-employee director shall be eligible to receive the following equity awards on an annual basis:

Initial Equity Award (other than the Chair)(1)	\$ 150,000
Initial Equity Award Chair(1)	\$ 200,000
Annual Equity Award (Other than the Chair)(2)(3)(4)	\$ 110,000
Annual Equity Award Chair(2)(3)(4)	\$ 140,000

- (1) Award to be delivered in the form of restricted stock units and vests ratably in three installments immediately prior to the first, second and third Annual Meetings subsequent to the date of grant.
- (2) Award to be delivered in the form of restricted stock units and vests on the first business day of 2022, subject to continued service with the Company through such date.
- (3) Subject to proration based on the date of joining the Board in the case of any new directors.
- (4) Should the Company elect to pay such amount in cash, or if there should not be sufficient shares available under an approved stock plan, or if a member requests payment in cash in lieu of restricted stock units, the Company shall make such payment in one lump sum before the end of February 2022 (but only to members remaining on the Board on the date of such payment).

Item 12. Security Ownership of Certain Beneficial Owners and Management and Related Shareholder Matters

Principal Holders of Common Stock

Based upon public filings and other information available to the Company, as of April 29, 2022, the Company is not aware of any person who may be deemed to be a beneficial owner of 5% or more of the outstanding shares of Common Stock because they possessed or shared voting or investment power with respect to the shares of Common Stock.

Stock Ownership by Directors and Executive Officers

Common Stock

The following table presents the number of shares of Common Stock beneficially owned by the directors, the named executive officers and all directors, named executive officers and executive officers as a group as of April 29, 2022. Individuals have sole voting and dispositive power over the stock unless otherwise indicated in the footnotes.

Name of Individual	Ownership(1)	Percent of Class (1)
Par S. Chadha(2)	11,871,554	2.4%
Sharon Chadha(3)	11,871,554	2.4%
James G. Reynolds(4)	1,169,143	*
Martin P. Akins(5)	240,901	*
Marc A. Beilinson(6)	225,324	*
John H. Rexford(7)	212,848	*
J. Coley Clark(8)	204,622	*
William L. Transier(9)	164,054	*
Ronald C. Cogburn(10)	154,917	*
Shrikant Sortur(11)	116,862	*
All directors, named executive officers and other		
executive officers as a group (14 persons)	14,952,339	3.1%

- * Represents holdings of less than one percent.
 - (1) Percent of class refers to percentage of class beneficially owned as the term "beneficial ownership" is defined in Rule 13d-3 under the Securities Exchange Act of 1934 and is based upon the 484,557,092 shares of Common Stock outstanding as of April 29, 2022. Shares of our Common Stock issuable upon exercise of options, warrants, vesting of restticted stock units or other rights or the conversion of other convertible securities beneficially owned that are exercisable or convertible within 60 days are deemed outstanding for the purpose of computing the percentage ownership of the person holding such securities and rights and all executive officers and directors as a group. For purposes of this table, Series A Perpetual Convertible Preferred Stock ("Series A Preferred Stock") converting at a rate of 0.49218 per share and 6.00% Series B Cumulative Convertible Perpetual Preferred Stock ("Series B Preferred Stock") converting at a rate of 20.2272 per share as of April 29, 2022 and held by the applicable holder are reported on an as converted to Common Stock basis.
 - (2) Mr. Chadha individually owns 302,672 shares. Mr. Chadha is a member of HGM or its affiliates and may be deemed to beneficially own the shares of Common Stock, Series A Preferred Stock and Series B Preferred Stock beneficially owned by HandsOn Global Management, LLC and its affiliates, including Adesi 234 LLC, HandsOn 3, LLC, HOF 2 LLC, and HOVS LLC (collectively, "HGM") under Rule 13d-3. By virtue of his control of HGM, Mr. Chadha, may be deemed to beneficially own, and the table above reflects, shares of Common Stock attributable to HGM, including 9,177,118 shares of Common Stock, shares of Common Stock issuable upon conversion of 1,412,897 shares of the Series A Preferred Stock and 76,408 shares of the Series B Preferred Stock held by the HGM. In addition, Mr. Chadha may also be deemed to beneficially own the shares beneficially owned by Mrs. Chadha, which shares are also included in his total in the table above.
 - (3) Mrs. Chadha individually owns 120,543 shares of Common Stock and is eligible to receive 30,303 shares upon vesting RSUs at the next annual meeting. Her shares may be deemed to be included in the numbers of shares attributed to Mr. Chadha due to their marriage (and have been included in his total above), and due to their marriage, Mrs. Chadha may be deemed to beneficially own the shares controlled by him, thus she reports the same number of shares as Mr. Chadha without duplication in the total.
 - (4) Mr. Reynolds is affiliated with HGM or its affiliates. Mr. Reynolds disclaims beneficial ownership of shares of Common Stock that are owned by HGM or its affiliates. Shares reported include shares issuable upon conversion of 114,770 shares of Series A Preferred Stock and 2,500 shares of Series B Preferred Stock. Except for 17,612 shares of common stock owned individually by Mr. Reynolds and vested options to purchase 29,600 shares of common stock, shares are held by SoNino LLC, which Mr. Reynolds controls.
 - (5) Shares reported include shares issuable upon conversion of 1,270 shares of Series B Preferred Stock and 13,228 shares Mr. Akins is eligible to receive upon vesting RSUs at the next annual meeting.
 - (6) Shares reported include shares issuable upon conversion of 1,425 shares of Series B Preferred Stock.
 - (7) Shares reported include shares issuable upon conversion of 1,250 shares of Series B Preferred Stock.
 - (8) Shares reported include shares issuable upon conversion of 1,131 shares of Series B Preferred Stock.
 - (9) Shares reported include shares issuable upon conversion of 2,000 shares of Series B Preferred Stock. Shares reported were purchased through T2 Interests, Ltd., a limited partnership of which Mr. Transier and his spouse are the sole limited partners and of which T2 GP, Inc., an entity wholly owned by them, is the sole general partner.

- (10) Mr. Cogburn is affiliated with HGM or its affiliates. Mr. Cogburn disclaims beneficial ownership of shares of Common Stock that are owned by HGM or its affiliates. Shares reported include vested options to purchase 29,600 shares of common stock and shares issuable upon conversion of 10,494 shares of Series A Preferred Stock and 1,706 shares of Series B Preferred Stock.
- (11) Shares reported include vested options to purchase 20,480 shares of common stock and shares issuable upon conversion of 393 shares of Series A Preferred Stock and 1,366 shares of Series B Preferred Stock.

Series A Preferred Stock

The following table presents the number of shares of Series A Preferred Stock beneficially owned by the directors, the named executive officers and all directors, named executive officers and executive officers as a group as of April 29, 2022. Individuals have sole voting and dispositive power over the stock unless otherwise indicated in the footnotes.

		Percent of
Name of Individual	Ownership	Class (1)
Par S. Chadha(2)	1,412,897	50.6%
Sharon Chadha(2)	1,412,897	50.6%
James G. Reynolds(3)	114,770	4.1%
Martin P. Akins	-	-
Marc A. Beilinson	-	-
John H. Rexford	-	-
J. Coley Clark	-	-
William L. Transier	-	-
Ronald C. Cogburn(4)	10,494	*
Shrikant Sortur	393	*
All directors, named executive officers and other executive		
officers as a group (14 persons)	1,559,795	56.1%

^{*} Represents holdings of less than one percent.

- (1) Percent of class refers to percentage of class beneficially owned as the term "beneficial ownership" is defined in Rule 13d-3 under the Securities Exchange Act of 1934 and is based upon the 2,778,111 shares of Series A Preferred Stock outstanding as of April 29, 2022.
- (2) Includes 1,412,897 shares owned by HGM.
- (3) Mr. Cogburn is affiliated with HGM or its affiliates. Mr. Cogburn disclaims beneficial ownership of shares of Common Stock that are owned by HGM or its affiliates.
- (4) Mr. Reynolds is affiliated with HGM or its affiliates. Mr. Reynolds disclaims beneficial ownership of shares of Common Stock that are owned by HGM or its affiliates.

Series B Preferred Stock

The following table presents the number of shares of Series B Preferred Stock beneficially owned by the directors, the named executive officers and all directors, named executive officers and executive officers as a group as of April 29, 2022. Individuals have sole voting and dispositive power over the stock unless otherwise indicated in the footnotes.

Name of Individual	Ownership(1)	Percent of Class (1)
Par S. Chadha(2)	76,408	8.5%
Sharon Chadha(3)	76,408	8.5%
James G. Reynolds(4)	2,500	*
Martin P. Akins(5)	1,270	*
Marc A. Beilinson(6)	1,425	*
John H. Rexford(7)	1,250	*
J. Coley Clark(8)	1,131	*
William L. Transier(9)	2,000	*

Name of Individual	Ownership(1)	Percent of Class (1)
Ronald C. Cogburn(10)	1,706	*
Shrikant Sortur(11)	1,366	*
All directors, named executive officers and other		
executive officers as a group (14 persons)	93,196	10.4%

- (1) Percent of class refers to percentage of class beneficially owned as the term "beneficial ownership" is defined in Rule 13d-3 under the Securities Exchange Act of 1934 and is based upon the 900,328 shares of Series B Preferred Stock outstanding as of April 29, 2022.
- (2) Includes 76,408 shares owned by HGM.
- (3) Mr. Cogburn is affiliated with HGM or its affiliates. Mr. Cogburn disclaims beneficial ownership of shares of Common Stock that are owned by HGM or its affiliates.
- (4) Mr. Reynolds is affiliated with HGM or its affiliates. Mr. Reynolds disclaims beneficial ownership of shares of Common Stock that are owned by HGM or its affiliates.

Equity Compensation Plan Information

Refer to Part II, Item 5 of the Original Report for information regarding the 2018 Stock Plan.

Item 13. Certain Relationships and Related Transactions and Director Independence

Certain Relationships and Related Transactions

We have adopted a written policy requiring that any related person transaction that would require disclosure under Item 404(a) of Regulation S-K under the Exchange Act be reviewed and approved by our audit committee or, if the audit committee is not able to review the transaction for any reason, the chairman of the audit committee. Compensation matters regarding our executive officers or directors are reviewed and approved by our compensation committee. All relevant factors with respect to a proposed related person transaction will be considered, and such a transaction will only be approved if it is in our and our stockholders' best interests. Related persons include our major stockholders and directors and officers, as well as immediate family members of directors and officers.

Since January 1, 2020, Exela participated in the following transactions with related persons that are required to be reported under the SEC's rules:

Registration Rights Agreement

The Company and certain stockholders, including certain entities affiliated with each of HGM and Apollo, entered into an Amended and Restated Registration Rights Agreement, which was subsequently amended on April 10, 2018 (the "Registration Rights Agreement"). Under the Registration Rights Agreement, certain stockholders, including affiliates of HGM, and their permitted transferees are entitled to certain registration rights described in the Registration Rights Agreement. Among other things, pursuant to the Registration Rights Agreement, affiliates of HGM are entitled to participate in five demand registrations, and also have certain "piggyback" registration rights with respect to registration statements filed subsequent to the Novitex Business Combination. Under the Registration Rights Agreement, we will bear certain expenses incurred in connection with the filing of any such registration statements.

Relationship with HGM and its Affiliates

As of April 29, 2022, HGM beneficially owned approximately 2.4% of the Company's common stock on an as converted basis. For additional information on HGM's beneficial ownership see the information provided for Mr. Chadha in "Item 12 Security Ownership of Certain Beneficial Owners and Management and Related Shareholder Matters." Messrs. Chadha, Cogburn, and Reynolds are each affiliated with HGM. Messrs. Chadha and Cogburn and formerly Mr. Reynolds received compensation from Exela as executive officers of Exela. See "Executive Compensation" above and "CFO Transition" below. Mrs. Chadha, by virtue of her relationship to Mr. Chadha, may also be deemed to be affiliated with HGM. As described below under "Executive Chairman Agreement" below, Mr. Chadha and the Company have entered into an agreement regarding his services to the Company.

The Company incurred reimbursable travel expenses to HOVS LLC and HandsOn Fund 4 I, LLC (affiliates of HGM) of less than \$0.1 million for the year ended December 31, 2021 and less than \$0.1 for the three months ended March 31, 2022.

Pursuant to a master agreement dated January 1, 2015 between Rule 14, LLC and a subsidiary of the Company, the Company incurs marketing fees to Rule 14, LLC, a portfolio company of HGM. Similarly, the Company is party to ten master agreements with entities affiliated with HGM's managed funds, each of which were entered into during 2015 and 2016. Each master agreement provides the Company with use of certain technology and includes a reseller arrangement pursuant to which the Company is entitled to sell these services to third parties. Any revenue earned by the Company in such third-party sale is shared 75%/25% with each of HGM's venture affiliates in favor of the Company. The brands Zuma, Athena, Peri, BancMate, Spring, Jet, Teletype, CourtQ and Rewardio are represented by these arrangements. The Company has the license to use and resell such brands, as described therein. The Company incurred fees relating to these agreements of \$5.7 million for the year ended December 31, 2021 and \$1.4 million for the three months ended March 31, 2022.

Certain operating companies lease their operating facilities from HOV RE, LLC and HOV Services Limited, which are affiliates under common control with HGM. The rental expense for these operating leases was \$0.2 million for the year ended December 31, 2021 and was less than \$0.1 million for the three months ended March 31, 2022. In addition, HOV Services, Ltd. provides the Company data capture and technology services. The expense recognized for these services was approximately \$1.3 million for the year ended December 31, 2021 and approximately \$0.3 million for the three months ended March 31, 2022.

Executive Chairman Agreement

On September 16, 2021, in connection with Mr. Chadha's appointment as Executive Chairman, the Company entered into a letter agreement with Mr. Chadha, which provides for a term expiring on December 31, 2023. The terms of Mr. Chadha's agreement are described above in "— Narrative to Summary Compensation Table – *Letter Agreement with Par Chadha*."

CEO Transition

On March 31, 2022, the Company and Mr. Cogburn entered into a transition agreement, pursuant to which Mr. Cogburn will transition his role as Chief Executive Officer of the Company, and which provides for his entry into a consulting agreement with the Company through April 30, 2023. For a description of the material terms of the separation agreement entered into with Mr. Cogburn in connection with his transition, please see — "Narrative to Summary Compensation Table – *Transition Agreement with Mr. Cogburn*" above.

CFO Transition

As previously reported in our Current Report on Form 8-K filed with the SEC on May 21, 2020, on May 15, 2020, Mr. Reynolds resigned as the Company's Chief Financial Officer, and remains a non-employee member of our Board of Directors. For a description of the material terms of the separation agreement entered into with Mr. Reynolds in connection with his departure, see our Current Report on Form 8-K filed with the SEC on May 21, 2020.

Consulting Agreement

The Company receives services from Oakana Holdings, Inc. The Company and Oakana Holdings, Inc. are related through a family relationship between Mr. and Mrs. Chadha and the president of Oakana Holdings, Inc. The expense recognized for these services was approximately \$0.2 million for the year ended December 31, 2021, and the expense recognized for these services was less than \$0.1 million for the three months ended March 31, 2022.

Subscription Agreements

During November 2021 and December 2021, the Company entered into separate subscription agreements with five of its directors. Pursuant to these subscription agreements, the Company issued and sold 62,500, 158,730, 63,492, 79,365 and 39,682 shares of Common Stock of the Company to Sharon Chadha, Par Chadha, Martin Akins, J. Coley Clark and John Rexford, respectively, for a purchase price of \$0.1 million, \$0.2 million, less than \$0.1 million, \$0.1 million, and less than \$0.1 million, respectively.

Director Nomination Agreement

At the closing of the Novitex Business Combination, the Company entered into a Director Nomination Agreement (the "Director Nomination Agreement") with each of Novitex Parent, L.P., an Apollo affiliate, and certain affiliates of HGM, including HOVS LLC and HandsOn Fund 4 I, LLC (each a "Nominating Stockholder"), which will remain in effect for so long as the applicable Nominating Stockholder (or its affiliates) continues to beneficially own at least 5% of the then outstanding shares of our Common Stock (without giving effect to the exercise of any outstanding warrants to purchase our Common Stock). As of March 11, 2020, Novitex Parent, L.P. no longer owned any stock, directly or indirectly, of the Company and is therefore no longer a Nominating Stockholder. As of May 2, 2022, the HGM Group no longer beneficially owned at least 5% of the then outstanding shares of our Common Stock, and accordingly ceased being a Nominating Stockholder.

The Director Nomination Agreement required that the individual nominated for election as a director by our Board of Directors shall include a number of individuals selected by each of the Nominating Stockholders such that, upon the election of each such individual, and each other individual nominated by or at the direction of our Board of Directors or a duly authorized committee of the Board, as a director of our Company, the individual selected by each Nominating Stockholder (or Nominating Stockholder's affiliate) shall be: for so long as the applicable Nominating Stockholder beneficially owns at least 35% of the then outstanding shares of our Common Stock (without giving effect to the exercise of any outstanding warrants to purchase our Common Stock), three directors; for so long as the applicable Nominating Stockholder beneficially owns at least 15%, but less than 35%, of the then outstanding shares of Common Stock (without giving effect to the exercise of any outstanding warrants to purchase our Common Stock), two directors; and for so long as the applicable Nominating Stockholder (or Nominating Stockholder's affiliate) beneficially owns at least 5%, but less than 15%, of the then outstanding shares of our Common Stock (without giving effect to the exercise of any outstanding warrants to purchase our Common Stock), one director. In the case of a vacancy on our Board of Directors created by the removal or resignation of an individual selected for nomination by a Nominating Stockholder (or Nominating Stockholder's affiliate), the Director Nomination Agreement required us to appoint another individual selected by the applicable Nominating Stockholder. The Director Nomination Agreement also provided for observation rights for each Nominating Stockholder (or Nominating Stockholder's Affiliate) to the extent that it has a right of nomination that it does not utilize.

In addition, the Director Nomination Agreement provided that for so long as a Nominating Stockholder continues to beneficially own at least 15% of the then outstanding shares of our Common Stock (without giving effect to the exercise of any outstanding warrants to purchase our Common Stock), we cannot, without the consent of such Nominating Stockholder, engage in certain related-party transactions, adopt an equity incentive plan or amend the same to increase the number of securities that may be granted thereunder, issue certain equity securities, including with a fair market value of more than \$100 million, amend our certificate of incorporation or bylaws in a manner that adversely affects such Nominating Stockholder's rights under the applicable Director Nomination Agreement or has a disproportionate impact on the interests of such Nominating Stockholder, enter into certain new lines of business, or increase or decrease the size of the Board of Directors or change the classes in which the members of the Board of Directors serve.

Employment Relationships

We have entered into the following related party employment relationships: Matt Reynolds, the brother of our former chief financial officer and current director, is employed as our Vice President—Finance, and receives a base salary of \$169,067 and is eligible to receive additional incentive compensation for 2021; Andrej Jonovic, the son-in-law of the Executive Chairman and Mrs. Chadha, is employed as our Executive Vice President, Business Strategy and Corporate Affairs, and receives a base salary of \$401,700 and received additional incentive compensation of \$390,000 for 2021. In addition, he was awarded a special transaction bonus of \$461,040 for his work on the debt exchange transactions that closed in December 2021. Each of Messrs. Reynolds and Jonovic are eligible for additional incentive compensation for 2022.

Director Independence

The Company's Common Stock is listed on Nasdaq, and the Company is required to comply with the Nasdaq listing requirements regarding independent directors. Under Nasdaq's Marketplace Rules, the definition of an "independent director" is a person other than an executive officer or employee of the company or any other individual having a relationship which, in the opinion of the issuer's Board of Directors, would interfere with the exercise of independent judgment in carrying out the responsibilities of a director. Our Board of Directors has reviewed such information as the Board has deemed appropriate for purposes of determining whether any of the directors has a relationship which, in the opinion of the Board, would interfere with the exercise of independent judgment in carrying out the responsibilities of a director, including the beneficial ownership by our directors of Common Stock (see "Ownership of Common Stock—Common Stock Ownership by

Directors and Executive Officers") and transactions between the Company, on the one hand, and our directors and their affiliates, on the other hand (see "Certain Relationships and Related Party Transactions"). Based on such review, the Board of Directors has determined that we have five "independent directors" as defined in the Nasdaq listing standards and applicable SEC rules: Messrs. Akins, Beilinson, Clark, Rexford and Transier. Accordingly, independent directors constitute a majority of our Board. Non-management directors meet periodically in executive session without members of the Company's management at the conclusion of regularly scheduled Board meetings. In addition, Messrs. Akins, Beilinson, Clark, Rexford and Transier qualify as independent directors for the purpose of serving on the audit committee of the Company under SEC rules if they are appointed to do so (Messrs. Transier, Beilinson, and Clark being the current members of the audit committee).

Item 14. Principal Accountant Fees and Services

KPMG has been our principal accountant for the last three fiscal years.

Pursuant to its charter, the Audit Committee is directly responsible for the appointment, retention, compensation and oversight of the Company's independent registered public accounting firm. In addition to assuring the regular rotation of the lead audit partner as required by law, the Audit Committee is involved in the evaluation of the lead audit partner and considers whether there should be regular rotation of the independent registered public accounting firm.

The Audit Committee is also required to review and pre-approve all of the audit and non-audit services to be performed by the Company's independent registered public accounting firm, including the firm's engagement letter for the annual audit of the consolidated financial statements and internal controls over financial reporting of the Company, the proposed fees in connection with such audit services, and any additional services that management chooses to hire the independent auditors to perform. Additionally, the Audit Committee can establish pre-approval policies and procedures with respect to the engagement of the Company's independent registered public accounting firm for non-audit services. In accordance with the Audit Committee Charter, all of the foregoing audit and non-audit fees paid to, and the related service provided by, KPMG were pre-approved by the Audit Committee.

Services

KPMG and its affiliates provided services consisting of the audit of the annual consolidated financial statements and internal controls over financial reporting of the Company, review of the quarterly financial statements of the Company, accounting consultations and consents and other services related to SEC filings by the Company and its subsidiaries and other pertinent matters and other permitted services to the Company.

Audit Fees

The aggregate fees billed or expected to be billed by KPMG for professional services rendered for the audit of the Company's annual consolidated financial statements for the fiscal years ended 2020 and 2021, for the audit of the Company's internal controls over financial reporting for the fiscal year ended 2021, for the reviews of the condensed consolidated financial statements included in the Company's Quarterly Reports on Form 10-Q for the 2020 and 2021 fiscal years and for accounting research and consultation related to the audits and reviews totaled approximately \$5.1 million and \$8.2 million for 2020 and 2021, respectively. These fees were pre-approved by the Audit Committee.

Audit-Related Fees

The aggregate fees billed by KPMG for audit-related services for the fiscal years ended 2020 and 2021 were \$0.6 million and \$0.5 million, respectively. These fees related to reimbursement of out-of-pocket expenses related to certain legal matters were pre-approved by the Audit Committee.

Tax Fees

The aggregate fees billed by KPMG for tax services for the fiscal year ended 2021 was less than \$0.1 million. These fees related to local tax compliance and consulting were pre-approved by the Audit Committee. There were no fees billed by KPMG for tax services for the fiscal year ended 2020.

All Other Fees

The aggregate fees billed by KPMG for services rendered to the Company other than the services described above under "Audit Fees," "Audit-Related Fees" and "Tax Fees" for the fiscal year ended 2020 and 2021 was less than \$0.1 million which were related to the Company's customer learning portal and financial due diligence advisory services in India.

In its approval of these non-audit services, the Audit Committee has considered whether the provision of non-audit services is compatible with maintaining KPMG's independence.

Auditor Name: KPMG LLP Auditor Location: Detroit, Michigan PCAOB ID: 185

* * *

PART IV

Item 15. Exhibits

Exhibits. The following exhibits are included herein or incorporated herein by reference:

Exhibit Filed or Furnished No. Description Herewith

- 2.1 Novitex Business Combination Agreement, dated as of February 21, 2017, by and among Quinpario Acquisition Corp. 2, Quinpario Merger Sub I, Inc., Quinpario Merger Sub II, Inc., Novitex Holdings, Inc., SourceHOV Holdings, Inc., Novitex Parent, L.P., HOVS LLC and HandsOn Fund 4 I, LLC (2)
- 3.1 Restated Certificate of Incorporation, dated July 12, 2017 (4)
- 3.2 Certificate of Amendment to the Second Amended and Restated Certificate of Incorporation of Exela Technologies, Inc., effective January 25, 2021 (13)
- 3.3 Second Amended and Restated Bylaws, dated November 6, 2019 (9)
- 3.4 Certificate of Amendment to Bylaws of Exela Technologies, Inc., dated October 11, 2021 (18)
- 3.5 Certificate of Amendment No. 2 to Bylaws of Exela Technologies, Inc., dated December 27, 2021 (21)
- 3.6 Waiver of Bylaws (5)
- 3.7 Certificate of Designations, Preferences, Rights and Limitations of Series A Perpetual Convertible
- 3.8 Preferred Stock (4)
 Certificate of Designations, Preferences, Rights and Limitations of Series B Cumulative Convertible
 Perpetual Preferred Stock, dated March 10, 2022(23)
- 4.1 Specimen Common Stock Certificate (1)
- 4.2 Specimen Warrant Certificate (1)
- 4.3 Form of Warrant Agreement between Continental Stock Transfer & Trust Company and the Registrant (1)
- 4.4 Form of Common Stock Purchase Warrant (14)
- 4.5 Indenture, dated July 12, 2017, by and among Exela Intermediate LLC and Exela Finance Inc. as Issuers, the Subsidiary Guarantors set forth therein and Wilmington Trust, National Association, as Trustee (4)
- 4.6 First Supplemental Indenture, dated July 12, 2017, by and among Exela Intermediate LLC and Exela Finance Inc., as Issuers, the Subsidiary Guarantors set forth therein and Wilmington Trust, National Association, as Trustee (4)
- 4.7 Second Supplemental Indenture, dated May 20, 2020, by and among Exela Intermediate LLC and Exela Finance Inc., as Issuers, Merco Holdings, LLC as Subsidiary Guarantor and Wilmington Trust, National Association, as Trustee. (11)
- 4.8 Third Supplemental Indenture, dated as of December 1, 2021, by and among Exela Intermediate LLC, Exela Finance Inc. and Wilmington Trust, National Association, as trustee (20)
- 4.9 Indenture, dated December 9, 2021, by and among Exela Intermediate LLC and Exela Finance Inc. as Filed Issuers, the Subsidiary Guarantors set forth therein and U.S.Bank, National Association, as Trustee
- 4.10 Supplemental Indenture, dated December 20, 2021, by and among Exela Intermediate LLC and Exela Filed Finance Inc. as Issuers, and U.S. Bank, National Association, as Trustee

- 4.11 Second Supplemental Indenture, dated February 24, 2022, by and among Exela Intermediate LLC and Filed Exela Finance Inc. as Issuers, and U.S. Bank, National Association, as Trustee
- 4.12 At Market Issuance Sales Agreement, dated September 30, 2021, by and among Exela Technologies, Inc. and B. Riley Securities, Inc., BNP Paribas Securities Corp., Cantor Fitzgerald & Co., Mizuho Securities USA LLC and Needham & Company, LLC (17)
- 4.13 Description of Securities (1)
- 10.1 Modification Agreement, dated as of June 15, 2017 (3)
- 10.2 Amended & Restated Registration Rights Agreement, dated July 12, 2017, by and among the Company and the Holders (4)
- 10.3 Exela Technologies, Inc. Director Nomination Agreement, dated July 12, 2017, by and among the Company, the HGM Group and Ex-Sigma 2 LLC (4)
- 10.4 Securities Purchase Agreement (14)
- 10.5 Registration Rights Agreement (14)
- 10.6 First Lien Credit Agreement, dated July 12, 2017, by and among Exela Intermediate Holdings LLC, Exela Intermediate LLC, the Lenders Party Thereto, Royal Bank of Canada, RBC Capital Markets, Credit Suisse Securities (USA) LLC, Natixis, New York Branch and KKR Capital Markets LLC (4)
- 10.7 First Amendment to First Lien Credit Agreement, dated July 13, 2018, by and among Exela Intermediate Holdings LLC, Exela Intermediate LLC, the Lenders Party Thereto, Royal Bank of Canada, RBC Capital Markets, Credit Suisse Securities (USA) LLC, Natixis, New York Branch and KKR Capital Markets LLC (6)
- 10.8 Second Amendment to First Lien Credit Agreement, dated as of April, 16, 2019, by and among Exela Intermediate Holdings LLC, Exela Intermediate, LLC, each Subsidiary Loan Party listed on the signature pages thereto, Royal Bank of Canada, as administrative agent, and each of the lenders party thereto. (7)
- 10.9 Third Amendment to First Lien Credit Agreement and First Amendment to Collateral Agency and Security Agreement (First Lien), dated as of May 15, 2020, by and among Exela Intermediate Holdings LLC, Exela Intermediate LLC, each Subsidiary Loan Party thereto, the Lenders party thereto and Wilmington Savings Fund Society, FSB (10)
- 10.10 Fourth Amendment to First Lien Credit Agreement, dated as of December 9, 2021

Filed Filed

- 10.11 Revolving Loan Exchange and Prepayment Agreement, dated March 7, 2022, by and among Exela Intermediate Holdings, LLC, Exela Intermediate LLC, and the revolving lenders party thereto
- 10.12 Loan and Security Agreement, dated as of December 10, 2020, by and among the Borrower, the Company, as initial servicer, Alter Domus (US) LLC, as administrative agent and the lenders from time to time party thereto. (12)
- 10.13 First Tier Receivables Purchase and Sale Agreement, dated as of December 17, 2020, by and among Parent SPE, and certain other indirect, wholly-owned subsidiaries of the Company listed therein, and the Company, as initial servicer. (12)
- 10.14 Second Tier Receivables Purchase and Sale Agreement, dated as of December 17, 2020, by and among, the Borrower, the Parent SPE and the Company, as initial servicer, pursuant to which the Parent SPE has sold or contributed and will sell or contribute to the Borrower certain receivables and related assets in consideration for a combination of cash and equity in the Borrower SPE (12)
- 10.15 Sub-Servicing Agreement, dated as of December 17, 2020, by and among the Company, as initial servicer, and BancTec, Inc., SourceHOV, LLC, Economic Research Services, Inc., Exela Enterprise Solutions, Inc., SourceHOV Healthcare, Inc., United Information Services, Inc., HOV Enterprise Services, Inc., HOV Services, Inc., HOV Services, LLC, J&B Software, Inc., Novitex Government Solutions, LLC, Regulus Group II LLC, Regulus Group LLC, Regulus Integrated Solutions LLC, SourceCorp BPS Inc., Sourcecorp Management, Inc., as sub-servicers. (12)
- 10.16 Pledge and Guaranty Agreement, dated as of December 10, 2020, between Parent SPE and Alter Domus (US) LLC. (12)
- 10.17 Performance Guaranty, dated as of December 17, 2020, between the Company, as performance guarantor, and Alter Domus (US) LLC, as the administrative agent. (12)
- 10.18 Second Amendment to Loan Agreement, dated April 11, 2021 (15)
- 10.19 Secured Promissory Note dated as of November 17, 2021 by and between GP 2XCV LLC and B. Riley Commercial Capital, LLC (19)
- 10.20 Amended and Restated Exela Technologies Inc. 2018 Stock Incentive Plan.(22)

Exhibit	Description	Filed or Furnished
No.	Description Form of Option Grant Notice and Agreement under the Exela Technologies Inc. 2018 Stock Incentive	Herewith
10.21	Plan.(8)	
10.22	Form of Restricted Stock Unit Grant and Agreement under the Exela Technologies Inc. 2018 Stock Incentive Plan.(8)	
10.23	Exela Technologies, Inc. Executive Officer Annual Bonus Plan.(9)	
	Letter Agreement dated as of September 14, 2021 by and between Exela Technologies, Inc. and Par Chadha. (16)	
10.25	Transition Agreement, dated as of May 15, 2020, by and between Exela Technologies, Inc. and James G. Reynolds.(11)	
21.1	Subsidiaries of Exela Technologies Inc.	Filed
23.1	Consent of KPMG LLP	Filed
31.1	Certification of the Principal Executive Officer required by Rule 13a-14(a) and Rule 15d-14(a) under the Securities Exchange Act of 1934, as amended, as adopted pursuant to Section 302 of the Sarbanes Oxley Act of 2002	Filed
31.2	Certification of the Principal Financial and Accounting Officer required by Rule 13a-14(a) and Rule 15d-14(a) under the Securities Exchange Act of 1934, as amended, as adopted pursuant to Section 302 of the Sarbanes Oxley Act of 2002	Filed
32.1	Certification of the Principal Executive Officer required by 18 U.S.C. Section 1350, as adopted pursuant to Section 906 of the Sarbanes Oxley Act of 2002	Furnished
32.2	Certification of the Principal Financial and Accounting Officer required by 18 U.S.C. Section 1350, as adopted pursuant to Section 906 of the Sarbanes Oxley Act of 2002	Furnished
101.INS	Inline XBRL Instance Document	Furnished
101.SCH	Inline XBRL Taxonomy Extension Schema	Filed
101.CAL	Inline XBRL Taxonomy Extension Calculation Linkbase	Filed
101.DEF	Inline XBRL Taxonomy Extension Definition Linkbase	Filed
	Inline XBRL Taxonomy Extension Label Linkbase	Filed
	Inline XBRL Taxonomy Extension Presentation Linkbase	Filed
104	Cover Page Interactive Data File (embedded within the Inline XBRL document and included in	
	Exhibit 101)	Filed
* Evo.	ont for the Cortificates all Exhibits noted as "Filed" in this list were filed with the Original Depart	

Except for the Certificates all Exhibits noted as "Filed" in this list were filed with the Original Report.

- Incorporated by reference to the Registrant's Registration Statement on Form S-1 (SEC File No. 333-198988).
- Incorporated by reference to the Registrant's Current Report on Form 8-K filed on February 22, 2017.
- Incorporated by reference to the Registrants' Current Report on Form 8-K, filed on June 21, 2017.
- Incorporated by reference to the Registrants' Current Report on Form 8-K, filed on July 18, 2017. **(4)**
- Incorporated by reference to the Registrants' Current Report on Form 8-K, filed on December 21, 2017. **(5)**
- Incorporated by reference to the Registrants' Current Report on Form 8-K, filed on July 17, 2018. **(6)**
- Incorporated by reference to the Registrants' Current Report on Form 8-K, filed on April 17, 2019. **(7)**
- **(8)** Incorporated by reference to the Registrants' Quarterly Report on Form 10-Q, filed on May 10, 2019.
- Incorporated by reference to the Registrants' Quarterly Report on Form 10-Q, filed on November 12, 2019.
- (10) Incorporated by reference to the Registrants' Current Report on Form 8-K, filed on May 21, 2020.
- (11) Incorporated by reference to the Registrants' Quarterly Report on Form 10-Q, filed on August 10, 2020.
- (12) Incorporated by reference to the Registrants' Current Report on Form 8 K, filed on December 17, 2021.

- (13) Incorporated by reference to the Registrants' Current Report on Form 8 K, filed on January 25, 2021.
- (14) Incorporated by reference to the Registrant's Current Report on Form 8-K, filed on March 19, 2021.
- (15) Incorporated by reference to the Registrant's Current Report on Form 8-K, filed on April 15, 2021.
- (16) Incorporated by reference to the Registrant's Current Report on Form 8-K, filed on September 16, 2021.
- (17) Incorporated by reference to the Registrant's Current Report on Form 8-K, filed on September 30, 2021.
- (18) Incorporated by reference to the Registrant's Current Report on Form 8-K, filed on October 12, 2021.
- (19) Incorporated by reference to the Registrant's Current Report on Form 8-K, filed on November 18, 2021.
- (20) Incorporated by reference to the Registrant's Current Report on Form 8-K, filed on December 2, 2021.
- (21) Incorporated by reference to the Registrant's Current Report on Form 8-K, filed on December 27, 2021.
- (22) Incorporated by reference to the Registrant's Registration Statement on Form S-8, filed on February 16, 2022.
- (23) Incorporated by reference to the Registrant's Current Report on Form 8-K, filed on March 17, 2022.

SIGNATURES

Pursuant to the requirements of Section 13 or 15(d) of the Securities Exchange Act of 1934, as amended, the Registrant has duly caused this report to be signed on its behalf by the undersigned, thereunto duly authorized.

Dated:

By: /s/ Ronald Cogburn

May 2, 2022

Ronald Cogburn, Chief Executive Officer

Pursuant to the requirements of the Securities Exchange Act of 1934, as amended, this report has been signed below by the following persons on behalf of the Registrant and in the capacities and on the dates indicated.

Dated:

May 2, 2022

By: /s/ Ronald Cogburn

Ronald Cogburn, Chief Executive Officer (Principal Executive Officer) and Director

Dated:

May 2, 2022

By: /s/ Shrikant Sortur

Shrikant Sortur, Chief Financial Officer (Principal Financial Officer and Principal

Accounting Officer)

Dated:

May 2, 2022

By: /s/ Par Chadha

Par Chadha, Executive Chairman

Dated:

May 2, 2022

By: /s/ Martin P. Akins

Martin P. Akins, *Director*

Dated:

May 2, 2022

By: /s/ Marc A. Beilinson

Marc A. Beilinson, Director

Dated:

May 2, 2022

By: /s/ Sharon Chadha

Sharon Chadha, Director

Dated:

May 2, 2022

By: /s/ J. Coley Clark

J. Coley Clark, Director

Dated:

May 2, 2022

By: /s/ John H. Rexford

John H. Rexford, Director

Dated:

May 2, 2022

By: /s/ James G. Reynolds

James G. Reynolds, Director

Dated:

By: /s/ William L. Transier

May 2, 2022

William L. Transier, *Director*

Exela Solutions & Services

Foundational Solutions



Enterprise Information Management

Master Data Management
Document Capture Solutions
Enterprise Content Management
Cognitive Search & Knowledge Discovery
Business Intelligence
Facility & Fixed Asset Management
Records Management
Release of Information
Fraud, Waste & Abuse Monitoring

Workflow Automation

E-Signature Robotic Process Automation Collaborative Project Management Issue Tracking & Service Desk

Integrated Communications

Marketing Execution Services Business Communication Services Centralized Print and Print to Mail Secure Messaging & Notifications Predictive Marketing Automation Customer Experience Management

Multi-Industry Solutions



Exela Smart Office

Mail Services & Digital Mailroom Lobby & Visitor Management Facility & Conference Room Management Capture Technology Managed Print Services Delivery and Storage Technology

Finance & Accounting Solutions

Procure-to-Pay Order-to-Cash Expense Management

Enterprise Legal Management

Risk & Compliance
Preventative Remediation
Legal Notice & Media
Claims Administration
Records and Litigation Support
Word Processing Services

Human Capital Management

Applicant Tracking
Talent Assessment
Benefits Administration
Employee Training
Ferformance Management
Anonymous Reporting & Surveys
Organization Mapping

Industry-Specific Solutions



Banking Solutions

Interbank Clearing Cross-Boarder Settlements KYC / AML Digital Branch Loan Management

Public Sector Solutions

Records Management Release of Information Benefits Administration

Healthcare Solutions

Revenue Cycle Management Claims Processing Automation HIM Coding Payment Integrity

Release of Information

P&C Solutions

Digital Engagement Claims Processing Automation

Year in Review: Business Developments

2021

February 18, 2021

IntelliScan Raptor Launch

Exela launched the IntelliScan Raptor, a versatile high-speed enterprise scanning platform with unique compact design and one of the lowest total costs of ownership on the market

March 09, 2021

PCH Global

Exela wins \$90 million contract for cloud-hosted PCH Global to deliver healthcare solutions for major US insurer

May 06, 2021

FCC Major Contender

Exela named Major Contender in Everest Group's PEAK Matrix ranking for Financial Crime and Compliance Operations

June 01, 2021

India DrySign Launch

Exela's e-signature platform is certified by the by eMudhra and expanded for use in the Indian market

June 11, 2021

Leader: Healthcare Payer

NelsonHall names Exela a Leader in its Healthcare Payer BPS NEAT Vendor Evaluation

August 05, 2021

HR Solutions Launch

Exela's HR Solutions, a robust human resource outsourcing service is available for customers in the US and India

August 12, 2021

Aragon Hot Vendor

Exela's Smart Office Suite is included in the list of "Hot Vendors" in the Workflow and Automation report by Aragon Research, Inc.

October 28, 2021

PCH Global Deployed

PCH Global is deployed in partnership with CareSource, one of the nation's largest Medicaid Managed Care Plans

November 19, 2021

Leader: Intelligent Automation in Healthcare

NelsonHall names Exela a leader in its Intelligent Automation in Healthcare – Solutions PEAK Matrix® Assessment 2022

December 21, 2021

UK Post Office Partner

Exela enters into a contract to process cheques for Post Office Limited, the UK's largest provider of transactional banking services

Embracing Complexity. Delivering Simplicity. SM

Follow Exela on social media:









